# Wyoming

Workers in the United States accumulate the vast majority of their retirement savings through employer-based plans, but large gaps in coverage exist. The data show significant differences in access and participation across the states. In Wyoming, more than 40,000 full-time, full-year, private-sector wage and salary workers lack access to a retirement savings plan or a pension through their employer.

of workers have access to a workplace retirement plan (21st out of 50 states)

of workers are participating in a workplace retirement plan (26th out of 50 states)

53%

60%

of workers with access to a workplace plan are participating (take-up rate)

## Retirement Plan Access and Participation

#### **Total**



#### Firm size

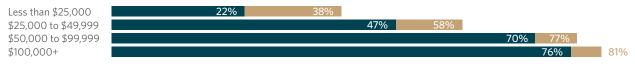








### Wage and salary income



Participation Access

Note: Estimates are based on a pooled 2010-14 IPUMS-CPS file, with the exception of the "firm size" analysis, which includes only 2011-14 data because of changes in the categories over time. The estimated size of the population lacking access to a retirement plan is rounded down and refers only to full-time, full-year, private-sector wage and salary workers ages 18-64.

Source: Sarah Flood et al., Integrated Public Use Microdata Series, Current Population Survey: Version 4.0 (machine-readable database, Minneapolis: University of Minnesota, 2015), https://cps.ipums.org/cps

© 2016 The Pew Charitable Trusts

## Financial Capability







**36**%

Are certain they could come up with \$2,000 if an unexpected need arose in the next month\*

39%

Have ever tried to figure out how much they need to save for retirement<sup>†</sup> 21%

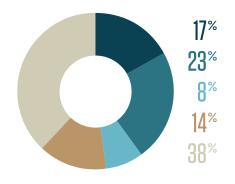
Are satisfied with their current personal financial condition when thinking of assets, debts, and savings\*

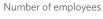
- \* All respondents in the state.
- † All non-retired respondents in the state.

Source: FINRA Investor Education Foundation, National Financial Capability Study (2012), http://www.usfinancialcapability.org

© 2016 The Pew Charitable Trusts

## Employment by Size of Firm







50-99

Note: Figures may not add to 100% because of rounding.

Source: U.S. Census Bureau, Statistics of U.S. Businesses (2012), http://www.census.gov/econ/susb/

© 2016 The Pew Charitable Trusts

## For further information, please visit:

pewtrusts.org/retirementsavings

pewtrusts.org/retirementaccess

Contact: Ken Willis, officer, communications

**Email:** kwillis@pewtrusts.org **Phone:** 202-540-6933

Project website: pewtrusts.org/retirementsavings

Contact: Steven Abbott, officer, government relations

Email: sabbott@pewtrusts.org
Phone: 202-540-6647

**Project website:** pewtrusts.org/retirementsavings

**The Pew Charitable Trusts** is driven by the power of knowledge to solve today's most challenging problems. Pew applies a rigorous, analytical approach to improve public policy, inform the public, and invigorate civic life.