Illinois

Workers in the United States accumulate the vast majority of their retirement savings through employer-based plans, but large gaps in coverage exist. The data show significant differences in access and participation across the states. In Illinois, more than 1 million full-time, full-year, private-sector wage and salary workers lack access to a retirement savings plan or a pension through their employer.

% חר Π

of workers have access to a workplace retirement plan (26th out of 50 states)

of workers are participating in % a workplace retirement plan (22nd out of 50 states)

of workers with access to a workplace plan are participating (take-up rate)

Retirement Plan Access and Participation

Total

All full-time, full-year, private-sector wage and salary workers ages 18-64 (selfemployed excluded)

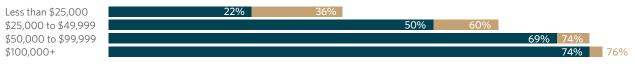
Firm size

< 10 employees 10-49 employees 50-99 employees 100-499 employees 500+ employees

Age



Wage and salary income

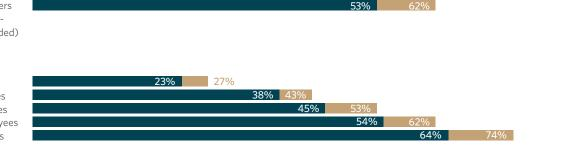


Participation Access

Note: Estimates are based on a pooled 2010-14 IPUMS-CPS file, with the exception of the "firm size" analysis, which includes only 2011-14 data because of changes in the categories over time. The estimated size of the population lacking access to a retirement plan is rounded down and refers only to full-time, full-year, private-sector wage and salary workers ages 18-64.

Source: Sarah Flood et al., Integrated Public Use Microdata Series, Current Population Survey: Version 4.0 (machine-readable database, Minneapolis: University of Minnesota, 2015), https://cps.ipums.org/cps

© 2016 The Pew Charitable Trusts



Financial Capability









Are certain they could come up with \$2,000 if an unexpected need arose in the next month*

Have ever tried to figure out how much they need to save for retirement[†]



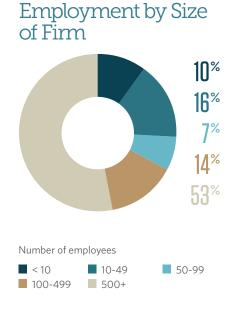


Are satisfied with their current personal financial condition when thinking of assets, debts, and savings*

- * All respondents in the state.
- ⁺ All non-retired respondents in the state.

Source: FINRA Investor Education Foundation, National Financial Capability Study (2012), http://www.usfinancialcapability.org

© 2016 The Pew Charitable Trusts



Note: Figures may not add to 100% because of rounding.

Source: U.S. Census Bureau, Statistics of U.S. Businesses (2012), http://www.census.gov/ econ/susb/

© 2016 The Pew Charitable Trusts

For further information, please visit:

pewtrusts.org/retirementsavings

pewtrusts.org/retirementaccess

Contact: Ken Willis, officer, communications Email: kwillis@pewtrusts.org Phone: 202-540-6933 Project website: pewtrusts.org/retirementsavings Contact: Steven Abbott, officer, government relations Email: sabbott@pewtrusts.org Phone: 202-540-6647 Project website: pewtrusts.org/retirementsavings

The Pew Charitable Trusts is driven by the power of knowledge to solve today's most challenging problems. Pew applies a rigorous, analytical approach to improve public policy, inform the public, and invigorate civic life.