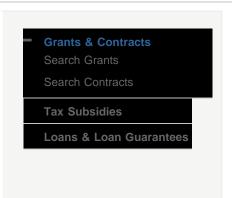




Home About Subsidy Types Sectors Data Contact



Natural Resources and Environment



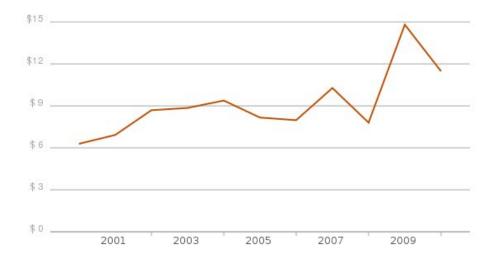
Direct Expenditures in the Natural Resources and Environment Sector

Grants in the Natural Resources and Environment Sector

The federal government spent approximately \$11.5 billion in fiscal year 2010 on grant programs that may provide a subsidy to the Natural Resources and Environment sector. 1 This funding, administered by eight agencies 2 across more than 280 active programs (Table 1), accounted for almost 1.5 percent of all government grants made that year (\$822.6 billion).

Subsidyscope reports the total amount spent on grants and contracts that are most likely to contain any subsidy. Since not all the spending in these programs would properly be counted as a subsidy, the spending estimates presented here constitute the upper bound of government subsidies in a sector. For example, there is a distinction between *spending* on grants and contracts and the *subsidies* conveyed through that spending. Not all of the money obligated to a grant or contract ends up subsidizing the sector. Some funds are devoted to administering the grants or other activities that do not affect supply or prices. However, little data are available that would help estimate just the subsidy portion of spending on grants and contracts.

Figure 1: Expenditures on Grant Programs in the Natural Resources and Environment Sector, Fiscal Years 2000-2010 (\$ billions)



Source: Subsidyscope analysis of data from USASpending.gov. Estimates are in nominal dollars and reflect the data as they appear in USASpending.gov at the time of this analysis.

Note: Data presented are obligations to programs that Subsidyscope deems likely to contain a subsidy. All grant programs in

Subsidyscope's definition of the Natural Resources and Environment sector are included, despite the fact that some programs may not have reported dollar amounts. Changes in government reporting methods during fiscal year 2007 typically make the estimates for that year highly unreliable, yet the Natural Resources and Environment sector remains considerably more constant over time than other sectors analyzed. For more information about the quality of these data sources, visit <u>Clearspending.org</u>.

The direct expenditure totals presented on this Web page are compiled using government data from USASpending.gov and the Catalog of Federal Domestic Assistance (CFDA). As previously noted, these data may not include some types of subsidies and may contain gaps that prevent allocating some published subsidy data to the Natural Resources and Environment sector. All of these limitations can result in omissions of federal support that may, nonetheless, influence markets. However, they are the best data available and they provide a baseline for comparing subsidies across economic sectors. By publishing these estimates, Subsidyscope makes these data more accessible and their shortcomings can be more easily identified and, ultimately, improved.

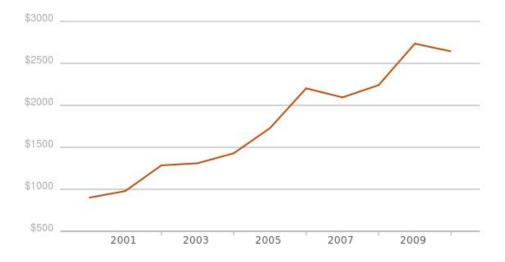
Contracts in the Natural Resources and Environment Sector

In addition to awarding grants, the government directly contracts with organizations to provide goods and services. During fiscal year 2010, all reported natural resources and environment-related contracts totaled \$7.2 billion, a little over 1 percent of all government contracts (\$537.8 billion). Of the \$7.2 billion in total natural resources and environment-related contracts, USASpending.gov reported \$2.6 billion, or 37 percent, were not competed. While not all contracts contain a subsidy, non-competed contracts are more likely to contain a subsidy than competed contracts.

Subsidyscope's focus on non-competed contracts reflects that the federal government generally prefers agencies to compete contracts because competition is expected to result in lower costs and/or better quality goods and services. In contrast, non-competed contracts generally are assumed to be more likely to cost the government higher than the fair market value.

Subsidyscope presents spending on programs deemed likely to contain a subsidy, rather than the subsidy amount itself. Under a contract, a subsidy occurs when the government pays more than fair market value for a good or service. It is difficult to determine when and how much of a subsidy is included, as the fair market value may be open to interpretation. Subsidyscope does not differentiate between specific contracts that may or may not include a subsidy or measure the amount of the subsidy. However, competed contracts—contracts that are subject to an open bidding process—generally are less likely to have a subsidy component, even though the bidding process may include certain preferences. Therefore, Subsidyscope does not analyze competed contracts. This does not mean non-competed contracts contain a significant subsidy, only that they are more likely to do so. There may be various reasons why the government uses non-competed contracts, for example, there may be only one provider of the service, there may be unique experience required, or it may be more expedient or convenient. For more information on contracts, see Subsidyscope's Contracts page.

Figure 2: Expenditures on Non-competed Contracts in the Natural Resources and Environment Sector, Fiscal Years 2000-2010 (\$ millions)



Source: Subsidyscope analysis of data from USASpending.gov. Estimates are in nominal dollars and reflect the data as they appear in USASpending.gov at the time of this analysis.

Note: Government spending on non-competed contracts is likely more consistent during this time period than the figure represents. Any increases or decreases may reflect poor data resulting from reporting variation, in addition to actual spending increases or decreases in natural resources and environment-related contracts.

To search Subsidyscope's direct expenditures data from the federal government's USASpending.gov Web site, click <u>here</u> for grants and <u>here</u> for non-competed contracts. The table below provides an aggregate summary of the grants made by each program in the Natural Resources and Environment sector in fiscal years 2009 and 2010, retrieved from Subsidyscope's searchable database of grants.

Table 1: Natural Resources and Environment Sector Direct Expenditure Programs, Fiscal Years 2009 and 2010 (\$ thousands)

| CFDA# | CFDA Program Title | FY 2009 | FY 2010 |
|--------|--|-------------|-------------|
| 10.069 | Conservation Reserve Program | \$133,973 | \$2,109,752 |
| 66.458 | Capitalization Grants for Clean Water State Revolving Funds | \$4,592,062 | \$1,630,225 |
| 66.468 | Capitalization Grants for Drinking Water State Revolving Funds | \$2,741,277 | \$1,142,286 |
| 10.760 | Water and Waste Disposal Systems for Rural Communities | \$259,748 | \$616,303 |
| 10.781 | Water and Waste Disposal Systems for Rural Communities - ARRA [The American Recovery and Reinvestment Act of 2009] | \$541,424 | \$544,063 |
| 66.605 | Performance Partnership Grants | \$387,733 | \$399,134 |
| 10.912 | Environmental Quality Incentives Program | \$259,973 | \$324,481 |
| 66.202 | Congressionally Mandated Projects | \$185,551 | \$247,660 |
| 10.664 | Cooperative Forestry Assistance | \$285,831 | \$177,557 |
| 10.923 | Emergency Watershed Protection Program | \$134,142 | \$177,116 |
| 66.469 | Great Lakes Program | \$6,756 | \$152,621 |
| 66.460 | Nonpoint Source Implementation Grants | \$169,701 | \$150,711 |
| 11.432 | National Oceanic and Atmospheric Administration (NOAA) Cooperative Institutes | \$122,536 | \$142,023 |
| 10.688 | Recovery Act of 2009: Wildland Fire Management | \$209,077 | \$124,541 |
| 66.818 | Brownfields Assessment and Cleanup Cooperative Agreements | \$157,773 | \$109,649 |

| | 11.438 | Pacific Coast Salmon Recovery_Pacific Salmon Treaty Program | \$82,830 | \$102,325 |
|---|--------|--|-----------|-----------|
| | 11.419 | Coastal Zone Management Administration Awards | \$92,782 | \$102,090 |
| | 66.802 | Superfund State, Political Subdivision, and Indian Tribe Site-Specific | \$164,937 | \$95,734 |
| | 00.002 | Cooperative Agreements | ψ101,007 | ψοσ,7σ1 |
| | 15.504 | Water Reclamation and Reuse Program | \$19,961 | \$95,027 |
| | 66.039 | National Clean Diesel Emissions Reduction Program | \$231,863 | \$94,028 |
| | 10.913 | Farm and Ranch Lands Protection Program | \$89,191 | \$87,541 |
| | 11.463 | Habitat Conservation | \$183,175 | \$84,560 |
| | 66.419 | Water Pollution Control State, Interstate, and Tribal Program Support | \$80,237 | \$83,630 |
| | 11.431 | Climate and Atmospheric Research | \$59,813 | \$80,334 |
| | 10.904 | Watershed Protection and Flood Prevention | \$32,662 | \$77,610 |
| | 66.001 | Air Pollution Control Program Support | \$84,008 | \$76,365 |
| | 11.417 | Sea Grant Support | \$35,616 | \$73,958 |
| | 10.921 | Conservation Security Program | \$58,738 | \$73,394 |
| | 15.508 | Providing Water to At-Risk Natural Desert Terminal Lakes | \$2,502 | \$66,500 |
| | 66.805 | Leaking Underground Storage Tank Trust Fund Corrective Action Program | \$252,967 | \$65,455 |
| | 10.676 | Forest Legacy Program | \$53,330 | \$65,053 |
| | 66.034 | Surveys, Studies, Research, Investigations, Demonstrations, and Special Purpose Activities Relating to the Clean Air Act | \$55,068 | \$58,529 |
| | 66.432 | State Public Water System Supervision | \$55,262 | \$58,307 |
| | 66.508 | Senior Environmental Employment Program | \$55,103 | \$57,507 |
| | 10.072 | Wetlands Reserve Program | \$87,171 | \$54,499 |
| | 15.426 | Coastal Impact Assistance Program (CIAP) | \$64,884 | \$53,184 |
| | 66.926 | Indian Environmental General Assistance Program (GAP) | \$48,087 | \$51,809 |
| | 10.916 | Watershed Rehabilitation Program | \$28,122 | \$50,703 |
| | 66.509 | Science To Achieve Results (STAR) Research Program | \$47,935 | \$49,873 |
| | 66.817 | State and Tribal Response Program Grants | \$46,882 | \$48,986 |
| | 66.801 | Hazardous Waste Management State Program Support | \$47,684 | \$48,186 |
| - | 10.687 | Recovery Act of 2009: Capital Improvement and Maintenance | \$65,957 | \$44,824 |
| | 11.472 | Unallied Science Program | \$32,230 | \$44,211 |
| | 15.518 | Garrison Diversion Unit | \$77,924 | \$44,200 |
| | 10.902 | Soil and Water Conservation | \$29,849 | \$43,238 |
| - | 10.770 | Water and Waste Disposal Loans and Grants (Section 306C) | \$39,796 | \$41,351 |
| | 66.466 | Chesapeake Bay Program | \$16,331 | \$39,426 |
| | 66.600 | Environmental Protection Consolidated Grants for the Insular Areas - Program Support | \$5,740 | \$38,764 |
| | 66.804 | Underground Storage Tank Prevention, Detection and Compliance Program | \$38,086 | \$36,724 |
| | 10.680 | Forest Health Protection | \$43,076 | \$36,011 |
| | 15.608 | Fish and Wildlife Management Assistance | \$17,691 | \$34,175 |
| | 11.441 | Regional Fishery Management Councils | \$25,202 | \$33,902 |
| - | | L | L | |

| 15.522 | Mni Wiconi Rural Water Supply Project | \$15,951 | \$33,575 |
|--------|--|--------------|----------|
| 11.440 | Environmental Sciences, Applications, Data, and Education | \$22,102 | \$31,396 |
| 11.473 | Coastal Services Center | \$26,431 | \$29,975 |
| 66.040 | State Clean Diesel Grant Program | \$88,525 | \$29,402 |
| 15.252 | Abandoned Mine Land Reclamation (AMLR) Program | \$285,052 | \$26,299 |
| 15.808 | U.S. Geological Survey_ Research and Data Collection | \$30,952 | \$24,489 |
| 10.914 | Wildlife Habitat Incentive Program | \$19,623 | \$24,197 |
| 11.436 | Columbia River Fisheries Development Program | \$14,489 | \$23,562 |
| 11.469 | Congressionally Identified Awards and Projects | \$28,190 | \$23,383 |
| 11.437 | Pacific Fisheries Data Program | \$19,626 | \$21,192 |
| 11.420 | Coastal Zone Management Estuarine Research Reserves | \$17,538 | \$21,118 |
| 66.456 | National Estuary Program | \$26,451 | \$20,085 |
| 66.120 | Puget Sound Watershed Management Assistance | not reported | \$19,769 |
| 10.761 | Technical Assistance and Training Grants | \$19,497 | \$19,500 |
| 15.235 | Southern Nevada Public Land Management | -\$11,291 | \$19,434 |
| 66.454 | Water Quality Management Planning | \$47,717 | \$18,367 |
| 10.652 | Forestry Research | \$21,804 | \$18,300 |
| 11.400 | Geodetic Surveys and Services (Geodesy and Applications of the National Geodetic Reference System) | \$16,512 | \$17,410 |
| 11.467 | Meteorologic and Hydrologic Modernization Development | \$18,188 | \$16,793 |
| 15.807 | Earthquake Hazards Reduction Program | \$15,661 | \$16,071 |
| 15.517 | Fish and Wildlife Coordination Act | \$20,701 | \$15,376 |
| 11.468 | Applied Meteorological Research | \$15,751 | \$15,303 |
| 11.477 | Fisheries Disaster Relief | not reported | \$15,166 |
| 10.920 | Grassland Reserve Program | \$5,069 | \$14,498 |
| 11.478 | Center for Sponsored Coastal Ocean Research_Coastal Ocean Program | \$13,481 | \$14,355 |
| 11.429 | Marine Sanctuary Program | \$9,495 | \$13,810 |
| 66.418 | Construction Grants for Wastewater Treatment Works | \$29,364 | \$13,801 |
| 66.461 | Regional Wetland Program Development Grants | \$10,719 | \$13,713 |
| 11.430 | Undersea Research | \$14,339 | \$13,402 |
| 11.454 | Unallied Management Projects | \$6,477 | \$13,127 |
| 10.678 | Forest Stewardship Program | \$8,307 | \$12,788 |
| 66.700 | Consolidated Pesticide Enforcement Cooperative Agreements | \$11,532 | \$11,948 |
| 11.481 | Educational Partnership Program | \$12,666 | \$11,479 |
| 11.452 | Unallied Industry Projects | \$91,059 | \$11,455 |
| 19.017 | Environmental and Scientific Partnerships and Programs | \$2 | \$11,008 |
| 11.434 | Cooperative Fishery Statistics | \$1,738 | \$10,812 |
| 66.608 | Environmental Information Exchange Network Grant Program and Related Assistance | \$11,888 | \$10,764 |

| - | | | |
|--------|--|--------------|----------|
| 15.615 | Cooperative Endangered Species Conservation Fund | \$9,628 | \$10,407 |
| 15.231 | Fish, Wildlife and Plant Conservation Resource Management | \$18,770 | \$10,216 |
| 11.439 | Marine Mammal Data Program | \$13,992 | \$9,640 |
| 66.041 | Climate Showcase Communities Grant Program | not reported | \$9,500 |
| 11.474 | Atlantic Coastal Fisheries Cooperative Management Act | \$7,632 | \$9,404 |
| 15.931 | Conservation Activities by Youth Service Organizations | \$6,712 | \$9,237 |
| 66.472 | Beach Monitoring and Notification Program Implementation Grants | \$8,997 | \$9,173 |
| 10.675 | Urban and Community Forestry Program | \$7,911 | \$9,154 |
| 10.690 | Lake Tahoe Erosion Control Grant Program | \$9,852 | \$9,131 |
| 15.916 | Outdoor Recreation_Acquisition, Development and Planning | \$20,577 | \$8,606 |
| 15.631 | Partners for Fish and Wildlife | \$13,568 | \$8,572 |
| 66.123 | Puget Sound Action Agenda: Technical Investigations and Implementation Assistance Program | not reported | \$8,252 |
| 15.512 | Central Valley Project Improvement Act, Title XXXIV | \$22,528 | \$8,183 |
| 11.457 | Chesapeake Bay Studies | \$11,074 | \$8,176 |
| 66.707 | TSCA Title IV State Lead Grants Certification of Lead-Based Paint Professionals | \$10,891 | \$8,152 |
| 66.511 | Office of Research and Development Consolidated Research/Training/Fellowships | \$13,352 | \$7,792 |
| 66.478 | Water Security Training and Technical Assistance and Water Security Initiative Contamination Warning System Pilots | \$11,500 | \$7,485 |
| 66.032 | State Indoor Radon Grants | \$7,114 | \$7,436 |
| 15.507 | WaterSMART (Sustaining and Manage America's Resources for Tomorrow) | \$13,067 | \$7,236 |
| 66.121 | Puget Sound Protection and Restoration: Tribal Implementation Assistance Program | not reported | \$7,175 |
| 66.809 | Superfund State and Indian Tribe Core Program Cooperative Agreements | \$6,190 | \$7,137 |
| 66.716 | Research, Development, Monitoring, Public Education, Training, Demonstrations, and Studies | \$5,564 | \$6,606 |
| 66.437 | Long Island Sound Program | \$3,599 | \$6,099 |
| 11.008 | NOAA Mission-Related Education Awards | not reported | \$5,643 |
| 81.136 | Long-Term Surveillance and Maintenance | \$833 | \$5,567 |
| 15.810 | National Cooperative Geologic Mapping Program | not reported | \$5,478 |
| 10.684 | International Forestry Programs | \$4,460 | \$5,469 |
| 66.433 | State Underground Water Source Protection | \$5,522 | \$5,464 |
| 11.460 | Special Oceanic and Atmospheric Projects | \$16,962 | \$5,422 |
| 66.510 | Surveys, Studies, Investigations and Special Purpose Grants within the Office of Research and Development | \$5,159 | \$5,375 |
| 66.514 | Science To Achieve Results (STAR) Fellowship Program | not reported | \$5,103 |
| 11.426 | Financial Assistance for National Centers for Coastal Ocean Science | \$6,984 | \$5,079 |
| 10.679 | Collaborative Forest Restoration | \$5,055 | \$5,039 |
| 15.524 | Recreation Resources Management | \$2,625 | \$5,005 |
| 11.012 | Integrated Ocean Observing System (IOOS) | not reported | \$4,815 |

| 66.038 | Training, Investigations, and Special Purpose Activities of Federally-Recognized Indian Tribes Consistent With the Clean Air Act (CAA), Tribal Sovereignty and the Protection and Management of Air Quality | \$5,197 | \$4,796 |
|------------|---|--------------|---------|
| 15.812 | Cooperative Research Units Program | \$13,960 | \$4,765 |
| 66.475 | Gulf of Mexico Program | \$2,688 | \$4,627 |
| 66.815 | Brownfield Job Training Cooperative Agreements | \$7,751 | \$4,408 |
| 66.808 | Solid Waste Management Assistance Grants | \$2,466 | \$4,344 |
| 66.931 | International Financial Assistance Projects Sponsored by the Office of International and Tribal Affairs | \$2,743 | \$4,333 |
| 11.435 | Southeast Area Monitoring and Assessment Program | \$4,242 | \$4,242 |
| 10.672 | Rural Development, Forestry, and Communities | \$14,658 | \$4,100 |
| 15.427 | Federal Oil and Gas Royalty Management | not reported | \$4,073 |
| 10.665 | Schools and Roads - Grants to States | \$235 | \$4,052 |
| 66.708 | Pollution Prevention Grants Program | \$4,269 | \$3,878 |
| 66.951 | Environmental Education Grants | \$3,034 | \$3,805 |
| 10.693 | Watershed Restoration and Enhancement Agreement Authority | \$358 | \$3,747 |
| 10.762 | Solid Waste Management Grants | \$3,353 | \$3,586 |
| 15.650 | Research Grants (Generic) | \$27 | \$3,516 |
| 66.814 | Brownfields Training, Research, and Technical Assistance Grants and Cooperative Agreements | \$5,171 | \$3,464 |
| 15.229 | Wild Horse and Burro Resource Management | \$4,275 | \$3,432 |
| 11.407 | Interjurisdictional Fisheries Act of 1986 | \$3,182 | \$3,196 |
| 66.436 | Surveys, Studies, Investigations, Demonstrations, and Training Grants and Cooperative Agreements - Section 104(b)(3) of the Clean Water Act | \$10,092 | \$3,018 |
| 10.682 | National Forest Foundation | \$3,855 | \$3,000 |
| 10.683 | National Fish and Wildlife Foundation | \$4,900 | \$3,000 |
| 15.236 | Environmental Quality and Protection Resource Management | \$4,177 | \$3,000 |
| 10.917 | Agricultural Management Assistance | \$2,883 | \$2,866 |
| 66.119 | West Coast Estuaries Initiative | not reported | \$2,737 |
| 15.817 | National Geospatial Program: Building The National Map | not reported | \$2,715 |
| 10.763 | Emergency Community Water Assistance Grants | \$4,528 | \$2,640 |
| 15.630 | Coastal Program | not reported | \$2,544 |
| 15.937 | Redwood National Park Cooperative Management with the State of California | not reported | \$2,503 |
| 15.532 | Central Valley Project, Trinity River Division, Trinity River Fish and Wildlife Management | \$962 | \$2,437 |
| 15.510 | Colorado Ute Indian Water Rights Settlement Act | not reported | \$2,404 |
| 15.649 | Service Training and Technical Assistance (Generic Training) | \$810 | \$2,397 |
| 66.474 | Water Protection Grants to the States | \$5,834 | \$2,373 |
| 66.701 | Toxic Substances Compliance Monitoring Cooperative Agreements | \$2,419 | \$2,370 |
| 15.921 | Rivers, Trails and Conservation Assistance | \$2,002 | \$2,334 |
| 15.241 | Indian Self-Determination Act Contracts, Grants and Cooperative Agreements | not reported | \$2,327 |
| 93.581 | Improving the Capability of Indian Tribal Governments to Regulate | \$2,471 | \$2,288 |
| | | | |

| | Environmental Quality | | |
|--------|---|--------------|---------|
| 11.433 | Marine Fisheries Initiative | \$2,074 | \$2,190 |
| 10.694 | Southwest Forest Health and Wildfire Prevention | not reported | \$2,000 |
| 66.122 | Puget Sound Action Agenda Outreach, Education and Stewardship Support Program | not reported | \$2,000 |
| 66.035 | Community Action for a Renewed Environment (CARE) Program | \$2,725 | \$1,993 |
| 66.604 | Environmental Justice Small Grant Program | not reported | \$1,928 |
| 10.922 | Healthy Forests Reserve Program (HFRP) | \$494 | \$1,893 |
| 15.636 | Alaska Subsistence Management | \$2,988 | \$1,868 |
| 66.611 | Environmental Policy and Innovation Grants | \$1,556 | \$1,781 |
| 15.242 | National Fire Plan - Rural Fire Assistance | \$1,268 | \$1,779 |
| 15.642 | Challenge Cost Share | \$1,531 | \$1,680 |
| 66.037 | Internships, Training and Workshops for the Office of Air and Radiation | \$60 | \$1,678 |
| 66.717 | Source Reduction Assistance | \$1,181 | \$1,647 |
| 15.228 | National Fire Plan - Wildland Urban Interface Community Fire Assistance | \$1,459 | \$1,611 |
| 66.513 | Greater Research Opportunities (GRO) Fellowships For Undergraduate Environmental Study | not reported | \$1,582 |
| 15.530 | Water Conservation Field Services Program (WCFSP) | \$50 | \$1,555 |
| 15.657 | Endangered Species Conservation Recovery Implementation Funds | \$434 | \$1,551 |
| 15.904 | Historic Preservation Fund Grants-In-Aid | \$5,009 | \$1,529 |
| 66.813 | Alternative or Innovative Treatment Technology Research, Demonstration, Training, and Hazardous Substance Research Grants | \$1,841 | \$1,529 |
| 66.516 | P3 Award: National Student Design Competition for Sustainability | \$1,004 | \$1,521 |
| 15.629 | Great Apes Conservation Fund | \$1,435 | \$1,501 |
| 15.225 | Recreation Resource Management | \$2,909 | \$1,440 |
| 66.203 | Environmental Finance Center Grants | \$667 | \$1,400 |
| 66.424 | Surveys, Studies, Investigations, Demonstrations, and Training Grants - Section 1442 of the Safe Drinking Water Act | \$1,980 | \$1,385 |
| 10.681 | Wood Education and Resource Center (WERC) | \$1,781 | \$1,371 |
| 15.658 | Natural Resource Damage Assessment, Restoration and Implementation | not reported | \$1,340 |
| 15.238 | Challenge Cost Share | \$1,767 | \$1,312 |
| 15.233 | Forests and Woodlands Resource Management | \$660 | \$1,276 |
| 10.903 | Soil Survey | \$1,460 | \$1,249 |
| 66.816 | Headquarters and Regional Underground Storage Tanks Program | \$1,416 | \$1,234 |
| 15.239 | Management Initiatives | \$51 | \$1,197 |
| 11.011 | Ocean Exploration | not reported | \$1,177 |
| 66.709 | Multi-Media Capacity Building Grants for States and Tribes | \$2,656 | \$1,156 |
| 15.250 | Regulation of Surface Coal Mining and Surface Effects of Underground Coal Mining | not reported | \$1,138 |
| 15.660 | Endangered Species - Candidate Conservation Action Funds | not reported | \$1,034 |
| 66.125 | Lake Pontchartrain Basin Restoration Program (PRP) | not reported | \$951 |

| 15.232 Wildland Fire Research and Studies Program \$2.74 \$901 66.473 Direct Implementation Tribal Cooperative Agreements \$1.120 \$900 15.428 Marine Gas Hydrate Research Activities not reported \$900 11.459 Weather and Air Quality Research \$6833 \$888 15.224 Cultural Resource Management \$3.091 \$876 66.462 National Welland Program Development Grants and Five-Star Restoration \$1.342 \$876 66.806 Superfund Technical Assistance Grants (TAG) for Community Groups at National Promity List (NPL) Sites \$1.112 \$876 15.807 Assistance to State Water Resources Research Institutes \$1.107 \$786 66.718 National Community-Based Lead Outreach and Training Grant Program \$335 \$781 66.303 Compliance Assistance Support for Services to the Regulated Community and Other Assistance Providers \$769 15.809 National Spatial Data Infrastructure Cooperative Agreements Program \$1.304 \$769 15.234 Secure Rural Schools and Community Self-Determination \$717 \$744 15.619 Rhinoceres and Tiger Conservation Fund | · | | | |
|--|--------|---|--------------|-------|
| 15.428 Marine Gas Hydrate Research Activities not reported \$90 11.459 Weather and Air Quality Research \$693 \$888 15.224 Cultural Resource Management \$3,091 \$879 66.462 National Weitland Program Development Grants and Five-Star Restoration \$1,342 \$876 66.805 Supriorul Technical Assistance of Grante (TAG) for Community Groups at National Promity List (NPL) Sites \$1,112 \$876 16.637 Migratory Bird Joint Ventures \$2,815 \$807 15.637 Migratory Bird Joint Ventures \$2,815 \$807 15.638 Assistance to State Water Resources Research Institutes \$11,017 \$766 66.718 National Community-Based Lead Outreach and Training Grant Program \$330 \$769 66.305 Compliance Assistance Support for Services to the Regulated Community and Orber Assistance Providers \$759 15.809 National Spatial Data Infrastructure Cooperative Agreements Program \$1,044 \$769 15.809 National Spatial Data Infrastructure Cooperative Agreements Program \$1,304 \$759 15.810 Rhinoceros and Tiger Conservation Fund < | 15.232 | Wildland Fire Research and Studies Program | -\$274 | \$901 |
| 11.459 Weather and Air Quality Research \$693 \$888 15.224 Cultural Resource Management \$3.091 \$879 66.462 National Wetland Program Development Grants and Fiver-Star Restoration Training Grant \$1,342 \$876 66.806 Superfund Technical Assistance Grants (TAG) for Community Groups at National Community Bird Joint Ventures \$2,815 \$807 15.837 Migratory Bird Joint Ventures \$2,815 \$807 15.805 Assistance to State Water Resource Research Institutes \$11,017 \$786 66.718 National Community-Based Lead Outreach and Training Grant Program \$355 \$781 66.305 Compliance Assistance Support for Services to the Regulated Community and Other Assistance Providers \$769 15.609 National Spatial Data Infrastructure Cooperative Agreements Program \$1,004 \$769 15.234 Secure Rural Schools and Community Self-Determination \$717 \$744 15.619 Rhinoceros and Tiger Conservation Fund \$333 \$716 66.715 Lead Educational Outreach and Seculere Assessment of Tribal Children's Exposure and Risks Associated Wiril Lead \$67 \$66.715 \$66.715 | 66.473 | Direct Implementation Tribal Cooperative Agreements | \$1,120 | \$900 |
| 15.224 Cultural Resource Management \$3.051 \$879 66.462 National Wetland Program Development Grants and Five-Star Restoration Training Grant \$1,342 \$876 68.806 Superfund Technical Assistance Grants (TAG) for Community Groups at National Priority List (NPL) Silos \$1,112 \$876 15.637 Migratory Bird Joint Ventures \$2,815 \$807 15.805 Assistance to State Water Resources Research Institutes \$11,017 \$786 66.718 National Community-Based Lead Outreach and Training Grant Program \$835 \$781 66.305 Compliance Assistance Support for Services to the Regulated Community and Other Assistance Providers \$769 15.809 National Spatial Data Infrastructure Cooperative Agreements Program \$1,004 \$759 15.230 Secure Rural Schools and Community Self-Determination \$717 \$744 16.611 Rhinoceros and Tiger Conservation Fund \$333 \$716 66.715 Lead Educational Outreach and Resealine Assessment of Tribal Children's Exposure and Risks Associated With Lead \$657 11.455 Cooperative Science and Education Program \$806 \$644 66.033 < | 15.428 | Marine Gas Hydrate Research Activities | not reported | \$900 |
| 66.462 National Wetland Program Development Grants and Five-Star Restoration Training Grant \$1,342 \$876 66.806 Superfund Technical Assistance Grants (TAG) for Community Groups at Minimal Profity List (NPL) Sites \$1,112 \$676 15.637 Migratory Bird Joint Ventures \$2,815 \$807 15.805 Assistance to State Water Resources Research Institutes \$11,017 \$786 66.718 National Community-Based Lead Outreach and Training Grant Program \$335 \$781 66.305 Compliance Assistance Support for Services to the Regulated Community and Other Assistance Providers \$789 15.809 National Spatial Data Infrastructure Cooperative Agreements Program \$1,304 \$759 15.234 Secure Rural Schools and Community Self-Determination \$717 \$744 15.619 Rhinoceros and Tiger Conservation Fund \$333 \$716 66.715 Lead Educational Outreach and Reseline Assessment of Tribal Children's Exposure and Risks Associated With Lead not reported \$657 11.455 Cooperative Science and Education Program \$806 \$644 66.033 Ozone Transport Commission \$1,079 \$564 | 11.459 | Weather and Air Quality Research | \$693 | \$888 |
| Training Grant Superfund Technical Assistance Grants (TAG) for Community Groups at S1.112 S876 | 15.224 | Cultural Resource Management | \$3,091 | \$879 |
| National Priority List (NPL) Sites 15.637 Migratory Bird Joint Ventures \$2.815 \$807 15.808 Assistance to State Water Resources Research Institutes \$11,017 \$786 66.718 National Community-Based Lead Outreach and Training Grant Program \$835 \$781 66.305 Compiliance Assistance Support for Services to the Regulated Community and Other Assistance Providers 15.809 National Spatial Data Infrastructure Cooperative Agreements Program \$1,304 \$759 15.234 Secure Rural Schools and Community Self-Determination \$717 \$744 15.619 Rhinoceros and Tiger Conservation Fund \$333 \$716 66.715 Lead Educational Outreach and Baseline Assessment of Tribal Children's Exposure and Risks Associated With Lead 11.455 Cooperative Science and Education Program \$806 \$644 66.033 Ozone Transport Commission \$839 \$639 10.905 Plant Materials for Conservation \$860 \$513 15.230 Invasive and Noxious Plant Management not reported \$561 15.647 Migratory Bird Conservation \$860 \$513 15.230 Invasive and Noxious Plant Management not reported \$496 66.481 Lake Champlain Basin Program \$846 65.818 State Senior Environmental Employment Program \$847 15.253 Not-for-Profit AMD Reclamation \$8538 \$466 15.621 Asian Elephant Conservation Fund \$9490 \$449 15.423 Minerals Management Service (MMS) Environmental Studies Program (ESP) \$1,059 \$448 15.645 Marine Turtle Conservation Fund \$940 \$440 15.444 Hawaii Sustainable Fisheries Development (Aquaculture Program) \$731 \$400 66.812 Hazardous Waste Management Grant Program for Tribes \$950 \$395 66.610 Surveys, Studies, Investigations and Special Purpose Grants within the Office of the Administrator 16.556 Applied Science Program Cooperative Agreements Related to Coal Mining and \$1,248 \$9303 | 66.462 | | \$1,342 | \$876 |
| 15.805 Assistance to State Water Resources Research Institutes \$11,017 \$786 66.718 National Community-Based Lead Outreach and Training Grant Program \$835 \$781 66.305 Compliance Assistance Support for Services to the Regulated Community and Other Assistance Providers \$340 \$769 15.809 National Spatial Data Infrastructure Cooperative Agreements Program \$1,304 \$759 15.234 Secure Rural Schools and Community Self-Determination \$717 \$744 15.619 Rhinoceros and Tiger Conservation Fund \$333 \$716 66.715 Lead Educational Outreach and Baseline Assessment of Tribal Children's Exposure and Risks Associated With Lead not reported \$657 11.455 Cooperative Science and Education Program \$806 \$644 66.033 Ozone Transport Commission \$639 \$639 10.90 Plant Materials for Conservation \$1,079 \$664 15.647 Migratory Bird Conservation \$860 \$513 15.230 Invasive and Noxious Plant Management not reported \$501 10.84 Grant Program to Establish a Fund for Financing Water and Wastewate | 66.806 | | \$1,112 | \$876 |
| 66.718 National Community-Based Lead Outreach and Training Grant Program \$835 \$781 66.305 Compliance Assistance Support for Services to the Regulated Community and \$340 \$769 Cher Assistance Providers \$15.809 National Spatial Data Infrastructure Cooperative Agreements Program \$1,304 \$759 15.234 Secure Rural Schools and Community Self-Determination \$717 \$744 15.619 Rhinoceros and Tiger Conservation Fund \$333 \$716 66.715 Lead Educational Outreach and Baseline Assessment of Tribal Children's Exposure and Risks Associated With Lead \$657 Exposure and Risks Associated With Lead \$66.333 \$666 66.333 Ozone Transport Commission \$639 \$639 10.905 Plant Materials for Conservation \$1,079 \$564 15.647 Migratory Bird Conservation \$860 \$513 15.230 Invasive and Noxious Plant Management \$66.481 \$66.481 Lake Champlain Basin Program \$10.864 \$66.481 Lake Champlain Basin Program \$10.864 \$66.481 Lake Champlain Basin Program \$10.864 \$66.481 Lake Champlain Basin Program \$846 \$497 15.253 Not-for-Profit AMD Reclamation \$538 \$466 15.621 Asian Elephant Conservation Fund \$490 \$449 15.423 Minerals Management Service (MMS) Environmental Studies Program (ESP) \$1.059 \$448 15.645 Marine Turtle Conservation Fund \$308 \$440 15.934 Abandoned Mine Hazard Mitigation not reported \$407 11.462 Hydrologic Research \$340 \$400 11.444 Hawaii Sustainable Fisheries Development (Aquaculture Program) \$731 \$400 66.812 Hazardous Waste Management Grant Program for Tribes \$550 \$395 66.610 Surveys, Studies, Investigations and Special Purpose Grants within the Office \$110 \$337 of the Administrator \$12,48 \$303 | 15.637 | Migratory Bird Joint Ventures | \$2,815 | \$807 |
| 66.305 Compliance Assistance Support for Services to the Regulated Community and Other Assistance Providers 15.809 National Spatial Data Infrastructure Cooperative Agreements Program \$1,304 \$759 15.234 Secure Rural Schools and Community Self-Determination \$717 \$744 15.619 Rhinoceros and Tiger Conservation Fund \$333 \$716 66.715 Lead Educational Outreach and Baseline Assessment of Tribal Children's Exposure and Risks Associated With Lead 11.455 Cooperative Science and Education Program \$806 \$644 66.033 Ozone Transport Commission \$639 \$639 10.905 Plant Materials for Conservation \$1,079 \$564 15.647 Migratory Bird Conservation \$1,079 \$564 10.864 Grant Program to Establish a Fund for Financing Water and Wastewater Projects 66.481 Lake Champlain Basin Program \$1,629 \$487 66.518 State Senior Environmental Employment Program \$1,629 \$449 15.253 Not-for-Profit AMD Reclamation \$538 \$466 15.621 Asian Elephant Conservation Fund \$490 \$449 15.423 Minerals Management Service (MMS) Environmental Studies Program (ESP) \$1,649 \$440 15.444 Hawaii Sustainable Fisheries Development (Aquaculture Program) \$1,640 \$400 11.444 Hawaii Sustainable Fisheries Development (Aquaculture Program) \$308 \$440 66.810 Surveys, Studies, Investigations and Special Purpose Grants within the Office of the Administrator 15.545 Applied Science Program Cooperative Agreements Related to Coal Mining and Reclamation \$308 \$309 | 15.805 | Assistance to State Water Resources Research Institutes | \$11,017 | \$786 |
| Other Assistance Providers 15.809 National Spatial Data Infrastructure Cooperative Agreements Program \$1,304 \$759 15.234 Secure Rural Schools and Community Self-Determination \$717 \$744 15.619 Rhinoceros and Tiger Conservation Fund \$333 \$716 66.715 Lead Educational Outreach and Baseline Assessment of Tribal Children's Exposure and Risks Associated With Lead 11.455 Cooperative Science and Education Program \$806 \$644 66.033 Ozone Transport Commission \$639 \$639 10.905 Plant Materials for Conservation \$1,079 \$564 15.647 Migratory Bird Conservation \$15.230 Invasive and Noxious Plant Management 10.864 Grant Program to Establish a Fund for Financing Water and Wastewater Projects 66.481 Lake Champlain Basin Program \$1,629 \$487 66.518 State Senior Environmental Employment Program \$1,629 \$487 15.253 Not-for-Profit AMD Reclamation \$538 \$466 15.621 Asian Elephant Conservation Fund \$5490 \$449 15.423 Minerals Management Service (MMS) Environmental Studies Program (ESP) \$1,059 \$448 15.645 Marine Turtle Conservation Fund \$308 \$440 11.444 Hawaii Sustainable Fisheries Development (Aquaculture Program) \$731 \$400 66.812 Hazardous Waste Management Grant Program for Tribes \$550 \$395 66.610 Surveys, Studies, Investigations and Special Purpose Grants within the Office \$110 \$337 15.555 Applied Science Program Cooperative Agreements Related to Coal Mining and \$1,248 \$303 Reclamation | 66.718 | National Community-Based Lead Outreach and Training Grant Program | \$835 | \$781 |
| 15.234 Secure Rural Schools and Community Self-Determination \$717 \$744 15.619 Rhinoceros and Tiger Conservation Fund \$333 \$716 66.715 Lead Educational Outreach and Baseline Assessment of Tribal Children's proposure and Risks Associated With Lead not reported \$657 Exposure and Risks Associated With Lead \$60.03 Ozoperative Science and Education Program \$806 \$644 66.033 Ozone Transport Commission \$639 \$639 10.905 Plant Materials for Conservation \$1,079 \$564 15.647 Migratory Bird Conservation \$860 \$513 15.230 Invasive and Noxious Plant Management not reported \$501 10.864 Grant Program to Establish a Fund for Financing Water and Wastewater Projects \$496 \$497 66.481 Lake Champlain Basin Program \$1,629 \$487 65.253 State Senior Environmental Employment Program \$84 \$479 15.253 Not-for-Profit AMD Reclamation \$538 \$466 15.621 Asian Elephant Conservation Fund \$490 \$449 15.42 | 66.305 | | \$340 | \$769 |
| 15.619 Rhinoceros and Tiger Conservation Fund \$333 \$716 66.715 Lead Educational Outreach and Baseline Assessment of Tribal Children's Exposure and Risks Associated With Lead not reported \$657 11.455 Cooperative Science and Education Program \$806 \$644 66.033 Ozone Transport Commission \$639 \$639 10.905 Plant Materials for Conservation \$1,079 \$664 15.647 Migratory Bird Conservation \$860 \$513 15.230 Invasive and Noxious Plant Management not reported \$501 10.864 Grant Program to Establish a Fund for Financing Water and Wastewater Projects \$496 \$497 66.481 Lake Champlain Basin Program \$1,629 \$487 66.518 State Senior Environmental Employment Program \$84 \$479 15.253 Not-for-Profit AMD Reclamation \$538 \$466 15.621 Asian Elephant Conservation Fund \$490 \$449 15.423 Minerals Management Service (MMS) Environmental Studies Program (ESP) \$1,059 \$448 15.934 Abandoned Mine Hazard | 15.809 | National Spatial Data Infrastructure Cooperative Agreements Program | \$1,304 | \$759 |
| 66.715 Lead Educational Outreach and Baseline Assessment of Tribal Children's Exposure and Risks Associated With Lead 11.455 Cooperative Science and Education Program \$806 \$644 66.033 Ozone Transport Commission \$639 \$639 \$639 \$10.905 Plant Materials for Conservation \$10.905 Plant Materials for Conservation \$860 \$513 15.230 Invasive and Noxious Plant Management not reported \$501 10.864 Grant Program to Establish a Fund for Financing Water and Wastewater Projects \$496 \$497 Projects \$10.864 Lake Champlain Basin Program \$1,629 \$487 66.518 State Senior Environmental Employment Program \$84 \$479 15.253 Not-for-Profit AMD Reclamation \$538 \$466 15.621 Asian Elephant Conservation Fund \$490 \$449 15.423 Minerals Management Service (MMS) Environmental Studies Program (ESP) \$1,059 \$448 15.645 Marine Turtle Conservation Fund \$3308 \$440 15.934 Abandoned Mine Hazard Mitigation not reported \$407 11.462 Hydrologic Research \$940 \$400 \$11.444 Hawaii Sustainable Fisheries Development (Aquaculture Program) \$731 \$400 66.812 Hazardous Waste Management Grant Program for Tribes \$550 \$335 66.610 Surveys, Studies, Investigations and Special Purpose Grants within the Office \$110 \$337 616.514 Reclamation States Emergency Drought Relief not reported \$321 15.255 Applied Science Program Cooperative Agreements Related to Coal Mining and \$1,248 \$303 Reclamation | 15.234 | Secure Rural Schools and Community Self-Determination | \$717 | \$744 |
| Exposure and Risks Associated With Lead | 15.619 | Rhinoceros and Tiger Conservation Fund | \$333 | \$716 |
| 66.033 Ozone Transport Commission \$639 \$639 10.905 Plant Materials for Conservation \$1,079 \$564 15.647 Migratory Bird Conservation \$860 \$513 15.230 Invasive and Noxious Plant Management not reported \$501 10.864 Grant Program to Establish a Fund for Financing Water and Wastewater Projects \$496 \$497 10.864 Lake Champlain Basin Program \$1,629 \$487 66.481 Lake Champlain Basin Program \$1,629 \$487 66.518 State Senior Environmental Employment Program \$84 \$479 15.253 Not-for-Profit AMD Reclamation \$538 \$466 15.621 Asian Elephant Conservation Fund \$490 \$449 15.423 Minerals Management Service (MMS) Environmental Studies Program (ESP) \$1,059 \$448 15.645 Marine Turtle Conservation Fund \$308 \$440 15.934 Abandoned Mine Hazard Mitigation not reported \$407 11.462 Hydrologic Research \$940 \$400 11.444 Hawaii Sustainable Fisheries Development (Aquaculture Program) \$731 \$400 66.812 Hazardous Waste Management Grant Program for Tribes \$550 \$395 66.610 Surveys, Studies, Investigations and Special Purpose Grants within the Office \$110 \$337 15.514 Reclamation States Emergency Drought Relief not reported \$321 15.255 Applied Science Program Cooperative Agreements Related to Coal Mining and \$1,248 \$303 Reclamation \$1,248 \$303 \$303 | 66.715 | | not reported | \$657 |
| 10.905 Plant Materials for Conservation \$1,079 \$564 15.647 Migratory Bird Conservation \$860 \$513 15.230 Invasive and Noxious Plant Management not reported \$501 10.864 Grant Program to Establish a Fund for Financing Water and Wastewater Projects \$496 \$497 10.865 Frojects \$496 \$497 10.866 Grant Program to Establish a Fund for Financing Water and Wastewater Projects \$496 \$497 10.866 State Champlain Basin Program \$1,629 \$487 10.867 State Senior Environmental Employment Program \$84 \$479 15.253 Not-for-Profit AMD Reclamation \$538 \$466 15.621 Asian Elephant Conservation Fund \$490 \$449 15.423 Minerals Management Service (MMS) Environmental Studies Program (ESP) \$1,059 \$448 15.645 Marine Turtle Conservation Fund \$308 \$440 15.934 Abandoned Mine Hazard Mitigation not reported \$407 11.462 Hydrologic Research \$940 \$400 11.444 Hawaii Sustainable Fisheries Development (Aquaculture Program) \$731 \$400 16.812 Hazardous Waste Management Grant Program for Tribes \$550 \$395 16.6610 Surveys, Studies, Investigations and Special Purpose Grants within the Office \$110 \$337 15.514 Reclamation States Emergency Drought Relief not reported \$321 15.255 Applied Science Program Cooperative Agreements Related to Coal Mining and \$1,248 \$303 16.260 \$100 | 11.455 | Cooperative Science and Education Program | \$806 | \$644 |
| 15.647 Migratory Bird Conservation \$860 \$513 15.230 Invasive and Noxious Plant Management not reported \$501 10.864 Grant Program to Establish a Fund for Financing Water and Wastewater Projects \$496 \$497 66.481 Lake Champlain Basin Program \$1,629 \$487 66.518 State Senior Environmental Employment Program \$84 \$479 15.253 Not-for-Profit AMD Reclamation \$538 \$466 15.621 Asian Elephant Conservation Fund \$490 \$449 15.423 Minerals Management Service (MMS) Environmental Studies Program (ESP) \$1,059 \$448 15.645 Marine Turtle Conservation Fund \$308 \$440 15.934 Abandoned Mine Hazard Mitigation not reported \$407 11.462 Hydrologic Research \$940 \$400 11.444 Hawaii Sustainable Fisheries Development (Aquaculture Program) \$731 \$400 66.812 Hazardous Waste Management Grant Program for Tribes \$550 \$395 66.610 Surveys, Studies, Investigations and Special Purpose Grants within the Office of the Administrator of the Administrator States Emergency Drought Relief not reported \$321 15.255 Applied Science Program Cooperative Agreements Related to Coal Mining and \$1,248 \$303 | 66.033 | Ozone Transport Commission | \$639 | \$639 |
| 15.230 Invasive and Noxious Plant Management not reported \$501 10.864 Grant Program to Establish a Fund for Financing Water and Wastewater Projects \$496 \$497 66.481 Lake Champlain Basin Program \$1,629 \$487 66.518 State Senior Environmental Employment Program \$84 \$479 15.253 Not-for-Profit AMD Reclamation \$538 \$466 15.621 Asian Elephant Conservation Fund \$490 \$449 15.423 Minerals Management Service (MMS) Environmental Studies Program (ESP) \$1,059 \$448 15.645 Marine Turtle Conservation Fund \$308 \$440 15.934 Abandoned Mine Hazard Mitigation not reported \$407 11.462 Hydrologic Research \$940 \$400 11.444 Hawaii Sustainable Fisheries Development (Aquaculture Program) \$731 \$400 66.812 Hazardous Waste Management Grant Program for Tribes \$550 \$395 66.610 Surveys, Studies, Investigations and Special Purpose Grants within the Office of the Administrator \$321 15.514 Reclamation States Emergency Drought Relief not reported \$321 15.255 Applied Science Program Cooperative Agreements Related to Coal Mining and \$1,248 \$303 | 10.905 | Plant Materials for Conservation | \$1,079 | \$564 |
| 10.864 Grant Program to Establish a Fund for Financing Water and Wastewater Projects \$497 Projects \$487 66.481 Lake Champlain Basin Program \$1,629 \$487 66.518 State Senior Environmental Employment Program \$84 \$479 15.253 Not-for-Profit AMD Reclamation \$538 \$466 15.621 Asian Elephant Conservation Fund \$490 \$449 15.423 Minerals Management Service (MMS) Environmental Studies Program (ESP) \$1,059 \$448 15.645 Marine Turtle Conservation Fund \$308 \$440 15.934 Abandoned Mine Hazard Mitigation not reported \$407 11.462 Hydrologic Research \$940 \$400 11.444 Hawaii Sustainable Fisheries Development (Aquaculture Program) \$731 \$400 66.812 Hazardous Waste Management Grant Program for Tribes \$550 \$395 66.610 Surveys, Studies, Investigations and Special Purpose Grants within the Office \$110 \$337 of the Administrator \$321 Applied Science Program Cooperative Agreements Related to Coal Mining and \$1,248 \$303 Reclamation | 15.647 | Migratory Bird Conservation | \$860 | \$513 |
| Projects 66.481 Lake Champlain Basin Program \$1,629 \$487 66.518 State Senior Environmental Employment Program \$84 \$479 15.253 Not-for-Profit AMD Reclamation \$538 \$466 15.621 Asian Elephant Conservation Fund \$490 \$449 15.423 Minerals Management Service (MMS) Environmental Studies Program (ESP) \$1,059 \$448 15.645 Marine Turtle Conservation Fund \$308 \$440 15.934 Abandoned Mine Hazard Mitigation not reported \$407 11.462 Hydrologic Research \$940 \$400 11.444 Hawaii Sustainable Fisheries Development (Aquaculture Program) \$731 \$400 66.812 Hazardous Waste Management Grant Program for Tribes \$550 \$395 66.610 Surveys, Studies, Investigations and Special Purpose Grants within the Office of the Administrator 15.514 Reclamation States Emergency Drought Relief not reported \$321 15.255 Applied Science Program Cooperative Agreements Related to Coal Mining and Reclamation | 15.230 | Invasive and Noxious Plant Management | not reported | \$501 |
| 66.518 State Senior Environmental Employment Program \$84 \$479 15.253 Not-for-Profit AMD Reclamation \$538 \$466 15.621 Asian Elephant Conservation Fund \$490 \$449 15.423 Minerals Management Service (MMS) Environmental Studies Program (ESP) \$1,059 \$448 15.645 Marine Turtle Conservation Fund \$308 \$440 15.934 Abandoned Mine Hazard Mitigation not reported \$407 11.462 Hydrologic Research \$940 \$400 11.444 Hawaii Sustainable Fisheries Development (Aquaculture Program) \$731 \$400 66.812 Hazardous Waste Management Grant Program for Tribes \$550 \$395 66.610 Surveys, Studies, Investigations and Special Purpose Grants within the Office of the Administrator \$321 15.514 Reclamation States Emergency Drought Relief not reported \$321 15.255 Applied Science Program Cooperative Agreements Related to Coal Mining and Reclamation \$1,248 \$303 | 10.864 | | \$496 | \$497 |
| 15.253 Not-for-Profit AMD Reclamation \$538 \$466 15.621 Asian Elephant Conservation Fund \$490 \$449 15.423 Minerals Management Service (MMS) Environmental Studies Program (ESP) \$1,059 \$448 15.645 Marine Turtle Conservation Fund \$308 \$440 15.934 Abandoned Mine Hazard Mitigation not reported \$407 11.462 Hydrologic Research \$940 \$400 11.444 Hawaii Sustainable Fisheries Development (Aquaculture Program) \$731 \$400 66.812 Hazardous Waste Management Grant Program for Tribes \$550 \$395 66.610 Surveys, Studies, Investigations and Special Purpose Grants within the Office of the Administrator 15.514 Reclamation States Emergency Drought Relief not reported \$321 15.255 Applied Science Program Cooperative Agreements Related to Coal Mining and Reclamation \$303 | 66.481 | Lake Champlain Basin Program | \$1,629 | \$487 |
| 15.621 Asian Elephant Conservation Fund \$449 \$449 15.423 Minerals Management Service (MMS) Environmental Studies Program (ESP) \$1,059 \$448 15.645 Marine Turtle Conservation Fund \$308 \$440 15.934 Abandoned Mine Hazard Mitigation not reported \$407 11.462 Hydrologic Research \$940 \$400 11.444 Hawaii Sustainable Fisheries Development (Aquaculture Program) \$731 \$400 66.812 Hazardous Waste Management Grant Program for Tribes \$550 \$395 66.610 Surveys, Studies, Investigations and Special Purpose Grants within the Office of the Administrator 15.514 Reclamation States Emergency Drought Relief not reported \$321 15.255 Applied Science Program Cooperative Agreements Related to Coal Mining and Reclamation \$1,248 \$303 | 66.518 | State Senior Environmental Employment Program | \$84 | \$479 |
| 15.423 Minerals Management Service (MMS) Environmental Studies Program (ESP) \$1,059 \$448 15.645 Marine Turtle Conservation Fund \$308 \$440 15.934 Abandoned Mine Hazard Mitigation not reported \$407 11.462 Hydrologic Research \$940 \$400 11.444 Hawaii Sustainable Fisheries Development (Aquaculture Program) \$731 \$400 66.812 Hazardous Waste Management Grant Program for Tribes \$550 \$395 66.610 Surveys, Studies, Investigations and Special Purpose Grants within the Office of the Administrator \$110 \$337 15.514 Reclamation States Emergency Drought Relief not reported \$321 15.255 Applied Science Program Cooperative Agreements Related to Coal Mining and Reclamation \$333 | 15.253 | Not-for-Profit AMD Reclamation | \$538 | \$466 |
| 15.645 Marine Turtle Conservation Fund \$308 \$440 15.934 Abandoned Mine Hazard Mitigation not reported \$407 11.462 Hydrologic Research \$940 \$400 11.444 Hawaii Sustainable Fisheries Development (Aquaculture Program) \$731 \$400 66.812 Hazardous Waste Management Grant Program for Tribes \$550 \$395 66.610 Surveys, Studies, Investigations and Special Purpose Grants within the Office of the Administrator 15.514 Reclamation States Emergency Drought Relief not reported \$321 15.255 Applied Science Program Cooperative Agreements Related to Coal Mining and Reclamation \$308 | 15.621 | Asian Elephant Conservation Fund | \$490 | \$449 |
| 15.934 Abandoned Mine Hazard Mitigation not reported \$407 11.462 Hydrologic Research \$940 \$400 11.444 Hawaii Sustainable Fisheries Development (Aquaculture Program) \$731 \$400 66.812 Hazardous Waste Management Grant Program for Tribes \$550 \$395 66.610 Surveys, Studies, Investigations and Special Purpose Grants within the Office of the Administrator \$110 \$337 15.514 Reclamation States Emergency Drought Relief not reported \$321 15.255 Applied Science Program Cooperative Agreements Related to Coal Mining and Reclamation \$1,248 \$303 | 15.423 | Minerals Management Service (MMS) Environmental Studies Program (ESP) | \$1,059 | \$448 |
| 11.462 Hydrologic Research \$940 \$400 11.444 Hawaii Sustainable Fisheries Development (Aquaculture Program) \$731 \$400 66.812 Hazardous Waste Management Grant Program for Tribes \$550 \$395 66.610 Surveys, Studies, Investigations and Special Purpose Grants within the Office of the Administrator \$110 \$337 15.514 Reclamation States Emergency Drought Relief not reported \$321 15.255 Applied Science Program Cooperative Agreements Related to Coal Mining and Reclamation \$303 | 15.645 | Marine Turtle Conservation Fund | \$308 | \$440 |
| 11.444 Hawaii Sustainable Fisheries Development (Aquaculture Program) \$731 \$400 66.812 Hazardous Waste Management Grant Program for Tribes \$550 \$395 66.610 Surveys, Studies, Investigations and Special Purpose Grants within the Office of the Administrator \$110 \$337 15.514 Reclamation States Emergency Drought Relief not reported \$321 15.255 Applied Science Program Cooperative Agreements Related to Coal Mining and Reclamation \$303 | 15.934 | Abandoned Mine Hazard Mitigation | not reported | \$407 |
| 66.812 Hazardous Waste Management Grant Program for Tribes \$550 \$395 66.610 Surveys, Studies, Investigations and Special Purpose Grants within the Office of the Administrator \$110 \$337 15.514 Reclamation States Emergency Drought Relief not reported \$321 15.255 Applied Science Program Cooperative Agreements Related to Coal Mining and Reclamation \$1,248 \$303 | 11.462 | Hydrologic Research | \$940 | \$400 |
| 66.610 Surveys, Studies, Investigations and Special Purpose Grants within the Office of the Administrator 15.514 Reclamation States Emergency Drought Relief not reported \$321 15.255 Applied Science Program Cooperative Agreements Related to Coal Mining and Reclamation \$1,248 \$303 | 11.444 | Hawaii Sustainable Fisheries Development (Aquaculture Program) | \$731 | \$400 |
| of the Administrator 15.514 Reclamation States Emergency Drought Relief not reported \$321 15.255 Applied Science Program Cooperative Agreements Related to Coal Mining and Reclamation \$1,248 \$303 | 66.812 | Hazardous Waste Management Grant Program for Tribes | \$550 | \$395 |
| 15.255 Applied Science Program Cooperative Agreements Related to Coal Mining and Reclamation \$1,248 \$303 | 66.610 | | \$110 | \$337 |
| Reclamation | 15.514 | Reclamation States Emergency Drought Relief | not reported | \$321 |
| 66.517 Regional Applied Research Efforts (RARE) \$30 \$300 | 15.255 | | \$1,248 | \$303 |
| | 66.517 | Regional Applied Research Efforts (RARE) | \$30 | \$300 |

| 15.655 | Migratory Bird Monitoring, Assessment and Conservation | \$552 | \$298 |
|--------|--|--------------|-------|
| 66.110 | Healthy Communities Grant Program | \$297 | \$295 |
| 15.929 | Save America's Treasures | \$1,000 | \$291 |
| 15.237 | Rangeland Resource Management | \$200 | \$291 |
| 15.620 | African Elephant Conservation Fund | not reported | \$290 |
| 15.936 | Shenandoah Valley Battlefields National Historic District Battlefield Acquisition and Protection | not reported | \$257 |
| 66.952 | National Network for Environmental Management Studies Fellowship Program | not reported | \$256 |
| 66.479 | Wetland Program Grants - State/Tribal Environmental Outcome Wetland Demonstration Program | \$267 | \$250 |
| 15.538 | Lower Colorado River Multi-Species Conservation Program. | not reported | \$250 |
| 15.529 | Upper Colorado and San Juan River Basins Endangered Fish Recovery Programs | \$6,778 | \$244 |
| 66.042 | Temporally Integrated Monitoring of Ecosystems (TIME) and Long-Term Monitoring (LTM) Program | not reported | \$241 |
| 15.222 | Cooperative Inspection Agreements with States and Tribes | \$187 | \$232 |
| 66.714 | Pesticide Environmental Stewardship Regional Grants | \$229 | \$221 |
| 66.612 | Surveys, Studies, Investigations, Training Demonstrations and Educational Outreach Related to Environmental Information and the Release of Toxic Chemicals | \$210 | \$220 |
| 10.666 | Schools and Roads - Grants to Counties | \$89 | \$219 |
| 15.424 | Marine Minerals Activities | \$97 | \$217 |
| 15.632 | Conservation Grants Private Stewardship for Imperiled Species | \$2,675 | \$195 |
| 15.978 | Upper Mississippi River System Long Term Resource Monitoring Program | \$2,430 | \$188 |
| 15.623 | North American Wetlands Conservation Fund | \$35,379 | \$163 |
| 15.651 | Wildlife Without Borders-Africa Program | \$190 | \$160 |
| 15.640 | Wildlife Without Borders- Latin America and the Caribbean | not reported | \$157 |
| 15.813 | Cooperative Research Units Training Program | \$150 | \$150 |
| 15.519 | Indian Tribal Water Resources Development, Management, and Protection | \$1,386 | \$140 |
| 66.309 | Surveys, Studies, Investigations and Special Purpose Activities Relating to Environmental Justice | \$15 | \$133 |
| 15.643 | Alaska Migratory Bird Co-Management Council | \$141 | \$129 |
| 15.509 | Colorado River Basin Salinity Control Program | \$3,492 | \$129 |
| 15.935 | National Trails System Projects | not reported | \$95 |
| 10.907 | Snow Survey and Water Supply Forecasting | \$248 | \$95 |
| 66.439 | Targeted Watersheds Grants | \$8,930 | \$90 |
| 15.614 | Coastal Wetlands Planning, Protection and Restoration Act | \$9,805 | \$90 |
| 15.912 | National Historic Landmark | \$612 | \$80 |
| 15.641 | Wildlife Without Borders-Mexico | \$72 | \$75 |
| 66.480 | Assessment and Watershed Protection Program Grants | \$570 | \$75 |
| 15.516 | Fort Peck Reservation Rural Water System | \$2,856 | \$71 |
| 66.810 | Chemical Emergency Preparedness and Prevention (CEPP) Technical Assistance Grants Program | \$75 | \$70 |

| 66.940 | Environmental Policy and State Sustainability Grants | \$520 | \$70 |
|--------|--|--------------|--------------|
| 15.611 | Wildlife Restoration | \$196,318 | \$60 |
| 66.512 | Regional Environmental Monitoring and Assessment Program (REMAP) Research Projects | \$1,149 | \$60 |
| 66.463 | Water Quality Cooperative Agreements | \$14 | \$56 |
| 66.310 | Capacity Building Grants and Cooperative Agreements for Compliance Assurance and Enforcement Activities in Indian Country and Other Tribal Areas | \$140 | \$55 |
| 15.511 | Cultural Resources Management | \$307 | \$33 |
| 10.918 | Ground and Surface Water Conservation_ Environmental Quality Incentives Program | \$342 | \$29 |
| 10.901 | Resource Conservation and Development | \$172 | \$17 |
| 66.113 | Region 3 Environmental Priority Projects | \$7 | \$15 |
| 66.467 | Wastewater Operator Training Grant Program | \$23 | \$15 |
| 66.609 | Protection of Children and Older Adults (Elderly) from Environmental Health Risks | \$210 | \$15 |
| 10.691 | Good Neighbor Authority | not reported | \$10 |
| 10.670 | National Forest_Dependent Rural Communities | \$74 | \$8 |
| 15.628 | Multistate Conservation Grant Program | \$2,968 | \$5 |
| 15.653 | National Outreach and Communication Program | not reported | \$5 |
| 10.919 | Klamath Basin _ Environmental Quality Incentives Program | not reported | \$2 |
| 15.644 | Federal Junior Duck Stamp Conservation and Design | \$2 | \$1 |
| 10.674 | Forest Products Lab: Technology Marketing Unit (TMU) | \$4,505 | -\$53 |
| 10.070 | Colorado River Basin Salinity Control Program | not reported | not reported |
| 10.689 | Community Forest and Open Space Conservation Program (CFP) | not reported | not reported |
| 10.695 | Eastern Nevada Landscape Restoration Project (ENLRP) | not reported | not reported |
| 10.906 | Watershed Surveys and Planning | not reported | not reported |
| 10.910 | Rural Abandoned Mine Program | not reported | not reported |
| 11.405 | Anadromous Fish Conservation Act Program | not reported | not reported |
| 11.413 | Fishery Products Inspection and Certification | not reported | not reported |
| 11.443 | Short Term Climate Fluctuations | not reported | not reported |
| 11.445 | Hawaii Stock Management Program | not reported | not reported |
| 11.449 | Independent Education and Science Projects and Programs | not reported | not reported |
| 11.450 | Automated Flood Warning Systems (AFWS) | not reported | not reported |
| 11.480 | National Ocean Service Intern Program | not reported | not reported |
| 11.482 | Coral Reef Conservation Program | not reported | not reported |
| 12.100 | Aquatic Plant Control | not reported | not reported |
| 12.101 | Beach Erosion Control Projects | not reported | not reported |
| 12.102 | Emergency Rehabilitation of Flood Control Works or Federally Authorized Coastal Protection Works | not reported | not reported |
| 12.103 | Emergency Operations Flood Response and Post Flood Response | not reported | not reported |

| • | | | |
|--------|---|--------------|--------------|
| 12.104 | Flood Plain Management Services | not reported | not reported |
| 12.106 | Flood Control Projects | not reported | not reported |
| 12.110 | Planning Assistance to States | not reported | not reported |
| 12.111 | Emergency Advance Measures for Flood Prevention | not reported | not reported |
| 12.118 | North Dakota Environmental Infrastructure (Section 594) - ARRA | not reported | not reported |
| 12.119 | Northern Wisconsin Environmental Infrastructure (Section 154) - ARRA | not reported | not reported |
| 12.120 | Northeastern Minnesota Environmental Infrastructure (Section 569) - ARRA | not reported | not reported |
| 12.121 | Montana, Nevada, New Mexico, Utah, Idaho, & Wyoming Environmental Infrastructure (Section 595) - ARRA | not reported | not reported |
| 12.122 | Title VI - Cheyenne River Sioux Tribe, Lower Brule Sioux Tribe, and Terrestrial Wildlife Habitat Restoration, South Dakota - ARRA | not reported | not reported |
| 12.123 | South Central Pennsylvania Envrionmental Infrastructure (Section 313) - ARRA | not reported | not reported |
| 12.124 | Mississippi Environmental Infrastructure (Section 592) - ARRA | not reported | not reported |
| 12.125 | Southern WV Environmental Infrastructure (Section 340) - ARRA | not reported | not reported |
| 12.126 | Central WV Environmental Infrastructure (Section 571) - ARRA | not reported | not reported |
| 12.127 | Southern and Eastern KY Environmental Infrastructure (Section 531) - ARRA | not reported | not reported |
| 12.128 | Florida Keys Water Quality Improvement Program (Section 109) - ARRA | not reported | not reported |
| 12.129 | Title VI - Cheyenne River Sioux Tribe, Lower Brule Sioux Tribe, and Terrestrial Wildlife Habitat Restoration, South Dakota | not reported | not reported |
| 15.035 | Forestry on Indian Lands | \$12,564 | not reported |
| 15.037 | Water Resources on Indian Lands | \$4,942 | not reported |
| 15.038 | Minerals and Mining on Indian Lands | \$337 | not reported |
| 15.041 | Environmental Management_Indian Programs | \$1,052 | not reported |
| 15.051 | Endangered Species on Indian Lands | \$561 | not reported |
| 15.065 | Safety of Dams on Indian Lands | \$7,793 | not reported |
| 15.214 | Non-Sale Disposals of Mineral Material | not reported | not reported |
| 15.240 | Helium Resource Management | not reported | not reported |
| 15.254 | Summer Intern and Year-Long OSM/VISTA Watershed Support | not reported | not reported |
| 15.406 | National Park Service Centennial Challenge. | not reported | not reported |
| 15.407 | Keweenaw National Historical Park (NHP) and Keweenaw NHP Advisory Commission Partner Enhancement Grants | not reported | not reported |
| 15.506 | Water Desalination Research and Development Program | -\$45 | not reported |
| 15.513 | Dutch John Federal Property and Disposition Assistance Act | not reported | not reported |
| 15.515 | Federal Resource Protection | \$71 | not reported |
| 15.520 | Lewis and Clark Rural Water System | not reported | not reported |
| 15.521 | Lower Rio Grande Valley Water Resources Conservation and Improvement | \$3,677 | not reported |
| 15.523 | Perkins County Rural Water System | \$7,054 | not reported |
| 15.525 | Rocky Boy's/North Central Montana Regional Water System | not reported | not reported |
| 15.526 | San Gabriel Basin Restoration Project | \$3,410 | not reported |
| | L | | |

| - | | | |
|--------|--|--------------|--------------|
| 15.528 | St. Mary Storage Unit Facilities Rehabilitation Project | not reported | not reported |
| 15.531 | Yakima River Basin Water Enhancement Project (YRBWEP) | \$25,757 | not reported |
| 15.533 | California Water Security and Environmental Enhancement | \$1,684 | not reported |
| 15.534 | Miscellaneous Public Law 93-638 Contracts, Grants, and Cooperative Agreements | \$53 | not reported |
| 15.535 | Upper Colorado River Basin Fish and Wildlife Mitigation Program. | \$90,730 | not reported |
| 15.536 | Deschutes River Conservancy (DRC) | \$1,900 | not reported |
| 15.537 | Middle Rio Grande Endangered Species Collaborative Program | not reported | not reported |
| 15.539 | Equus Beds Division Acquifer Storage Recharge Project | not reported | not reported |
| 15.540 | Lake Mead/Las Vegas Wash Program | not reported | not reported |
| 15.541 | Colorado River Basin Projects Act of 1968 | not reported | not reported |
| 15.542 | Arizona Water Settlement Act of 2004 | not reported | not reported |
| 15.543 | Lake Tahoe Regional Wetlands Development Program | not reported | not reported |
| 15.544 | Platte River Recovery Implementation Program | not reported | not reported |
| 15.545 | Bunker Hill Groundwater Basin, Riverside-Corona Feeder Project | not reported | not reported |
| 15.546 | Youth Conservation Program | not reported | not reported |
| 15.547 | San Jacinto Basin Restoration Fund | not reported | not reported |
| 15.548 | Reclamation Rural Water Supply Program | not reported | not reported |
| 15.549 | Integrated Regional Water Plan for the Central Valley of California | not reported | not reported |
| 15.550 | Increasing Public Awareness of Recreational Opportunities at Reclamation Reservoirs for Physically Challenged and Disadvantaged Children | not reported | not reported |
| 15.551 | Madera Water Supply Enhancement Project | not reported | not reported |
| 15.602 | Conservation Law Enforcement Training Assistance | not reported | not reported |
| 15.605 | Sport Fish Restoration Program | \$234,680 | not reported |
| 15.616 | Clean Vessel Act | \$5,667 | not reported |
| 15.622 | Sportfishing and Boating Safety Act | \$8,568 | not reported |
| 15.625 | Wildlife Conservation and Restoration | -\$27 | not reported |
| 15.626 | Enhanced Hunter Education and Safety Program | \$3,266 | not reported |
| 15.633 | Landowner Incentive Program | \$4,466 | not reported |
| 15.634 | State Wildlife Grants | -\$1,429 | not reported |
| 15.635 | Neotropical Migratory Bird Conservation | \$800 | not reported |
| 15.638 | Tribal Landowner Incentive Program | not reported | not reported |
| 15.639 | Tribal Wildlife Grants Program | not reported | not reported |
| 15.648 | Central Valley Project Improvement (CVPI) Anadromous Fish Restoration Program (AFRP) | not reported | not reported |
| 15.652 | Undesirable/Noxious Plant Species | \$62 | not reported |
| 15.654 | Visitor Facility Enhancements - Refuges and Wildlife | not reported | not reported |
| 15.659 | National Wildlife Refuge Fund | not reported | not reported |
| 15.661 | Lower Snake River Compensation Plan | not reported | not reported |
| 15.662 | Great Lakes Restoration | not reported | not reported |
| | | + | |

| | I | | |
|------------|--|--------------|--------------|
| 15.663 | National Fish and Wildlife Foundation | not reported | not reported |
| 15.664 | Fish and Wildlife Coordination and Assistance Programs | not reported | not reported |
| 15.665 | National Wetlands Inventory | not reported | not reported |
| 15.666 | Endangered Species Conservation-Wolf Livestock Loss Compensation and Prevention | not reported | not reported |
| 15.668 | Coastal Impact Assistance Program | not reported | not reported |
| 15.669 | Cooperative Landscape Conservation | not reported | not reported |
| 15.670 | Adaptive Science | not reported | not reported |
| 15.811 | Gap Analysis Program | \$513 | not reported |
| 15.814 | National Geological and Geophysical Data Preservation Program | not reported | not reported |
| 15.815 | National Land Remote Sensing_Education Outreach and Research | not reported | not reported |
| 15.816 | Minerals Resources External Research Program | not reported | not reported |
| 15.818 | Volcano Hazards Program Research and Monitoring. | not reported | not reported |
| 15.820 | National Climate Change and Wildlife Science Center | not reported | not reported |
| 15.914 | National Register of Historic Places | not reported | not reported |
| 15.915 | Technical Preservation Services | not reported | not reported |
| 15.918 | Disposal of Federal Surplus Real Property for Parks, Recreation, and Historic Monuments | not reported | not reported |
| 15.922 | Native American Graves Protection and Repatriation Act | not reported | not reported |
| 15.923 | National Center for Preservation Technology and Training | \$135 | not reported |
| 15.926 | American Battlefield Protection | \$33 | not reported |
| 15.927 | Hydropower Recreation Assistance | not reported | not reported |
| 15.928 | Civil War Battlefield Land Acquisition Grants | not reported | not reported |
| 15.930 | Chesapeake Bay Gateways Network | not reported | not reported |
| 15.932 | Preservation of Historic Structures on the Campuses of Historically Black Colleges and Universities (HBCUs). | not reported | not reported |
| 15.933 | Preservation of Japanese American Confinement Sites | \$10 | not reported |
| 15.938 | Boston African-American National Historic Site Cooperative Agreement with the Museum of African American History | not reported | not reported |
| 15.939 | National Heritage Area Federal Financial Assistance | not reported | not reported |
| 15.940 | New Bedford Whaling National Historic Park Cooperative Management | not reported | not reported |
| 15.941 | Mississippi National River and Recreation Area State and Local Assistance | not reported | not reported |
| 15.942 | Environmental Education and Conservation - North Cascades Bioregion | not reported | not reported |
| 15.943 | Challenge Cost Share | not reported | not reported |
| 15.944 | Natural Resource Stewardship | not reported | not reported |
| 15.945 | Cooperative Research and Training Programs Resources of the National Park System | not reported | not reported |
| 15.946 | Cultural Resources Management | not reported | not reported |
| 15.947 | Boston Harbor Islands Partnership | not reported | not reported |
| 15.948 | National Fire Plan- Wildland Urban Interface Community Fire Assistance | not reported | not reported |
| 15.949 | National Fire Plan - Rural Fire Assistance | not reported | not reported |
| | | | |

| 19.087 | International Fisheries Commissions | not reported | not reported |
|-------------|---|--------------|--------------|
| 66.036 | Clean School Bus USA | \$45 | not reported |
| 66.050 | Potomac Highlands Implementation Grants | not reported | not reported |
| 66.111 | Regional Environmental Priority Projects | not reported | not reported |
| 66.112 | Surveys, Studies, Investigations, Training, Demonstrations, and Special Purpose Grants for Regional Geographic Initiatives | not reported | not reported |
| 66.115 | Surveys, Studies, Investigations, Training, Demonstrations, and Special Purpose Grants for EPA Region 10 Regional Geographic Initiative | not reported | not reported |
| 66.116 | Regional Geographic Initiative/Environmental Priority Projects | not reported | not reported |
| 66.117 | Region 9 Multi-Media and Geographic Priority Projects | not reported | not reported |
| 66.124 | Coastal Wetlands Planning Protection and Restoration Act | not reported | not reported |
| 66.126 | THE SAN FRANCISCO BAY WATER QUALITY IMPROVEMENT FUND | not reported | not reported |
| 66.306 | Environmental Justice Collaborative Problem-solving Cooperative Agreement Program (EJCPS) | not reported | not reported |
| 66.312 | State Environmental Justice Cooperative Agreement Program | \$800 | not reported |
| 66.313 | International Compliance and Enforcement Projects | not reported | not reported |
| 66.471 | State Grants to Reimburse Operators of Small Water Systems for Training and Certification Costs | not reported | not reported |
| 66.515 | Greater Research Opportunities (GRO) Research Program | not reported | not reported |
| 66.950 | National Environmental Education Training Program | \$2,245 | not reported |
| Grand Total | | | \$11,474,254 |

Source: Subsidyscope analysis of data from USASpending.gov. Program names are copied directly from USASpending.gov. For more information about the quality of these data sources, visit <u>Clearspending.org</u>.

Notes: Individual estimates may not sum to the reported total due to rounding. Some programs report negative totals for FY2009 and FY2010. This reflects a downward adjustment to obligations made in previous years. Table excludes loans and loan guarantees.

- 1. Subsidyscope analysis of USASpending.gov.
- 2. The eight agencies are the Department of Agriculture (CFDA # 10.***), the Department of Commerce (11.***), the Department of Defense (12.***), the Department of the Interior (15.***), the U.S. Department of State (19.***), the Environmental Protection Agency (66.***), the Department of Energy (81.***), and the Department of Health and Human Services (93.***). For the purpose of counting the number of agencies that administer funding in a sector, Subsidyscope relies on the CFDA's designation of what constitutes a federal agency.
- 3. Subsidyscope analysis of USASpending.gov. This total is the aggregate of grant spending in Subsidyscope's Agriculture, Education, Energy, Health, Housing, National Defense, Natural Resources and Environment, Science, Space, and Technology, and Transportation sectors. The Nonprofit sector is not included in this total, as it is not mutually exclusive in scope and cuts across all other sectors.
- The Catalog of Federal Domestic Assistance (CFDA) captures domestic grant programs and thus does not include grants administered in a foreign capacity.
- 5. Subsidyscope analysis of USASpending.gov. This total is the aggregate of total contract spending (competed and non-competed) in Subsidyscope's Agriculture, Education, Energy, Health, Housing, National Defense, Natural Resources and Environment, Science, Space, and Technology, and Transportation sectors. The Nonprofit sector is not included in this total, as it is not mutually exclusive in scope and cuts across all other sectors.
- 6. Subsidyscope analysis of USASpending.gov. Subsidyscope has previously determined that there can be problems with the quality of the contracts data that are reported by agencies to USASpending.gov. In order to sort government contracts by economic sector, Subsidyscope uses North American Industry Classification System (NAICS) codes to match contracts to the appropriate economic sector, or Product Service Codes if NAICS codes are not available. (See Section C of Subsidyscope's methodology for more on how contracts are organized by sector.) Specifically, Subsidyscope found that there is significant variation in agencies' use of NAICS codes when reporting contracts to USASpending.gov over the 10-year period from fiscal year 2000 to 2010. For instance, despite there being a requirement that contracting officers identify NAICS codes for each contract, for fiscal year 2000, approximately 88 percent of all contract records are missing NAICS codes while in fiscal year 2010, only 3 percent of records are missing NAICS codes. This inconsistent application of NAICS codes as well as other reporting variations

may be responsible for some of the increase in natural resource and environment-related contracts spending in fiscal years 2000 to 2010, as presented in Figure 2 above.

7. U.S. Department of Energy (DOE). "Competition in Contracting Guide." p. 1.

Last updated March 20, 2012.

The Pew Charitable Trusts is driven by the power of knowledge to solve today's most challenging problems. Pew applies a rigorous, analytical approach to improve public policy, inform the public and stimulate civic life. We partner with a diverse range of donors, public and private organizations and concerned citizens who share our commitment to fact-based solutions and goal-driven investments to improve society.



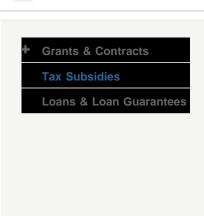




Home About Subsidy Types Sectors Data Contact



Natural Resources and Environment



Tax Expenditures in the Natural Resources and Environment Sector

Tax expenditures are government revenue losses resulting from provisions in the tax code that allow an individual or business to reduce their tax liabilities by taking certain deductions, exemptions, exclusions, preferential rates, deferrals, or credits. Tax expenditures reduce the amount of revenue that would otherwise have been collected by the government, and thus have a similar effect on the federal budget as a spending program. They also can benefit recipients in much the same way as direct spending. Subsidyscope illuminates the budgetary costs of these programs; however, any use of these data for policy evaluation must weigh those costs against the benefits they provide. The costs of tax expenditures are estimated by two government entities: the US Department of the Treasury (Treasury), in the executive branch, and the nonpartisan staff of the Joint Committee on Taxation (JCT), a congressional committee. Each uses different methods and formats for calculating and presenting its estimates (see this Methodology page for more detail). Subsidyscope presents Treasury estimates below that are published by the Office of Management and Budget (OMB).

Table 1: Natural Resources and Environment Related Tax Expenditures for Individuals and Corporations, Fiscal Years 2009 and 2010 (\$ millions)

| Tax Expenditure | FY 2009 | FY 2010 |
|--|---------|---------|
| Excess of percentage over cost depletion, nonfuel minerals | \$700 | \$770 |
| Exclusion of interest on bonds for water, sewage, and hazardous waste facilities | \$340 | \$460 |
| Tax incentives for preservation of historic structures | \$430 | \$390 |
| Expensing of multiperiod timber growing costs | \$210 | \$230 |
| Expensing of exploration and development costs, nonfuel minerals | \$50 | \$110 |
| Exclusion of gain or loss on sale or exchange of certain brownfield sites | \$40 | \$70 |
| Capital gains treatment of certain timber income | \$70 | \$50 |
| Deduction for endangered species recovery expenditures | \$0 | \$20 |
| Industrial CO2 capture and sequestration tax credit | \$0 | \$20 |
| Expensing of capital costs with respect to complying with EPA sulfur regulations | \$10 | * |
| Total ¹ | \$1,850 | \$2,120 |

Source: Subsidyscope analysis of data from OMB. Budget of the U.S. Government. Fiscal year 2009 figures are from <u>Analytical Perspectives</u>, FY2011, p. 209; fiscal year 2010 figures are from <u>Analytical Perspectives</u>, FY2012, p. 241.

As Table 1 illustrates, the largest tax expenditure in the Natural Resources and Environment sector

^{*}This tax expenditure was not recorded for fiscal year 2010 in the FY2012 Analytical Perspectives.

was the Excess of percentage over cost depletion for nonfuel minerals, in both fiscal year 2009 and fiscal year 2010. The estimated revenue loss for this tax expenditure is significantly more than the next largest tax expenditure in this sector, the Exclusion of interest on bonds for water, sewage, and hazardous waste facilities, in both years.

1. Summing tax expenditures often provides a reasonably good estimate for the total cost of groups of tax expenditures, though it does not capture potential interactions among tax expenditures or behavioral responses if any single one is changed or repealed. For more on summing tax expenditures and their interaction effects, see Burman, Leonard, Eric Toder and Christopher Geissler. "How Big Are Total Individual Income Tax Expenditures, and Who Benefits from Them?" The Urban Institute. Washington, DC. December 2008. For more on why tax expenditure estimates are not exact estimates of the amount of federal revenue that would be raised if they were eliminated, see the Methodology page of Pew's Tax Expenditure Database.

Last updated March 20, 2012.

The Pew Charitable Trusts is driven by the power of knowledge to solve today's most challenging problems. Pew applies a rigorous, analytical approach to improve public policy, inform the public and stimulate civic life. We partner with a diverse range of donors, public and private organizations and concerned citizens who share our commitment to fact-based solutions and goal-driven investments to improve society.



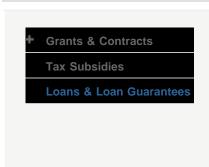


Q

Home About Subsidy Types Sectors Data Contact



Natural Resources and Environment



Loans and Loan Guarantees in the Natural Resources and Environment Sector

Natural Resources and Environment Direct Loan Programs

include the implicit subsidy because the government does not measure it.

In the case of direct loans, the government lends money directly to the borrower and services the loan by collecting repayments. When the government offers direct loans at below market interest rates, or terms more generous than what private markets would provide, there is a subsidy. The government estimates the subsidy conveyed through such credit programs as the net cost to the government of a loan or loan guarantee, calculated by summing all the expected future cash flows to and from the government; this is the cost the government is required to present under the 1990

Federal Credit Reform Act (FCRA). 1

Many argue that there is also an implicit subsidy, not measured by the government under FCRA, that results from excluding the costs of program administration and market risk (which arises from volatility in the economy). This implicit subsidy is generally the difference between the terms the recipient would get in a competitive market and those offered by the government. The estimates below do not

Tables 1 and 2 provide information about loan and loan guarantee programs. The "obligations" and "commitments" columns, respectively, illustrate the breadth of the government's role in the sector (the amount of loans disbursed or authorized and loan guarantees backed), but does not measure the subsidy costs that will ultimately be incurred. The "subsidy rate" column presents the government's reported subsidy rate for these programs, as required by FCRA, which can be defined broadly as the ratio of the subsidy to the disbursement. 3

Table 1: Direct Loans in the Natural Resources and Environment Sector, Fiscal Years 2009 and 2010

| Program | Agency | 2009 Subsidy Rate (%) | 2009 Obligations (\$ millions) | 2010 Subsidy Rate (%) | 2010 Obligations (\$ millions) |
|---|--------------------------------|-----------------------------|--------------------------------------|-----------------------------|--------------------------------------|
| Water and Waste Disposal Loans | USDA - Rural Utilities Service | 14.62 | 3,678 | 7.54 | 5,221 |

FISHERIES FINANCE

| Individual Fishing Quota Loans | Department of Commerce - National Oceanic and Atmospheric Administration | -12.78 | 8 | -12.00 | 16 |
|--------------------------------------|--|--------|----|--------|----|
| Traditional Direct Loans | Department of Commerce - National Oceanic and Atmospheric | -6.43 | 59 | -8.49 | 59 |

| | Administration | | |
|-------------------|----------------|-------|-------|
| Total Obligations | | 3,745 | 5,296 |

Source: Subsidyscope analysis of data from the Federal Credit Supplement (FCS). 2009 figures are from the FCS FY2010, Table 1; 2010 figures are from the FCS FY2011, Table 1.

Subsidyscope's Natural Resources and Environment sector includes any programs related to wildlife preservation, fisheries management, habitat restoration, water and waste disposal, parks and recreation, climate research, and pollution control. Irrespective of the agency that houses a program, Subsidyscope determined that single programs related to water conservation or management fall into the Natural Resources sector, as opposed to Agriculture, because "water" is viewed first as a natural resource.

By far, the largest loans provided in this sector are through the Water and waste disposal loans administered through USDA's Rural Utilities Service, a program that increased five-fold between fiscal year 2008 and fiscal year 2010. USDA describes this program as loans for "water, sewer, storm water, and solid waste disposal facilities in cities and towns up to 10,000 people and rural areas with no population limits."

All other direct loan programs pertain to fisheries and include those run by the Department of Commerce's National Oceanic and Atmospheric Administration (NOAA). These include Individual Fishing Quota Loans and Traditional Direct Loans for the financing of fisheries.

Natural Resources and Environment Loan Guarantees

In the case of a government loan guarantee, a private lender disburses the loan to the borrower, and the government acts as the guarantor of the loan by agreeing to make payments should the borrower fail to do so. Such a guarantee often allows a borrower to secure a loan at a lower interest rate than the borrower could otherwise obtain. Even if the interest rate is a market rate and the loan is repaid in full, there could be a subsidy if the borrower did not pay an upfront fee for the guarantee as may be the case with a private lender. In addition, a government guarantee encourages lenders to offer loans to borrowers to whom they might otherwise not extend credit because they are more of a credit risk. As with loans, the government does not include administrative costs or market risks in the subsidy calculation.

Table 2: Loan Guarantees in the Natural Resources and Environment Sector, Fiscal Years 2009 and 2010

| Program | Agency | 2009 Subsidy Rate (%) | 2009 Commitments (\$ millions) | 2010 Subsidy Rate (%) | 2010 Commitments (\$ millions) |
|-----------------------------------|-----------------------------------|-----------------------------|--------------------------------------|-----------------------------|--------------------------------------|
| Water and Waste Disposal Loans | USDA - Rural Utilities Service | -0.82 | 75 | -0.82 | 75 |
| Total Commitments | | | 75 | | 75 |

Source: Subsidyscope analysis of data from the Federal Credit Supplement (FCS). 2009 figures are from the <u>FCS FY2010</u>, Table 2; 2010 figures are from the <u>FCS FY2011</u>, Table 2.

The only loan guarantee that falls under the Natural Resources and Environment sector is the USDA's Water and waste disposal loan guarantees. These guaranteed loans "are made and serviced by lenders such as banks, savings and loan associations, mortgage companies and other eligible lenders under the Guarantee Loan Program... [and] may be made in combination with direct loans."

The amount allocated to this program from fiscal year 2009 to fiscal year 2010 remains unchanged at \$75 million per year.

- Congressional Budget Office (CBO). "<u>Estimating the Value of Subsidies for Federal Loans and Loan Guarantees</u>." August 2004. p. 1.
- 2. Ibid.
- 3. Federal Credit Supplement (FCS). FY2010. p.iii. The Federal Credit Supplement includes four components that sum together to create the subsidy rate: defaults as a net of recoveries, interest accrued, fees, and an "all other" category. A positive subsidy rate indicates there is a net cost to the government, and that a subsidy is being provided to the borrower. A negative subsidy rate by contrast means that the government predicts it will receive more money than it pays out in a particular program. However, as noted at the top of this page, the government does not take into account the implicit subsidy in these calculations, potentially making government estimates an undercount of the subsidy. See this page for more on how the government calculates subsidy rates for loans and loan guarantees.
- 4. 2008 figures are from the FCS FY2009, Table 1, which totaled approximately \$1.0 billion.
- 5. U.S. Department of Agriculture (USDA), Rural Development. "Water and Waste Disposal Programs." July 6, 2007.
- 6. USDA, Rural Development. "Water and Waste Disposal Guaranteed Loans." August 18, 2011.

Last updated March 20, 2012.

The Pew Charitable Trusts is driven by the power of knowledge to solve today's most challenging problems. Pew applies a rigorous, analytical approach to improve public policy, inform the public and stimulate civic life. We partner with a diverse range of donors, public and private organizations and concerned citizens who share our commitment to fact-based solutions and goal-driven investments to improve society.

