
Health Impact Assessment

Worksite Wellness in Davidson, NC

A Health Impact Assessment detailing the current state of worksite wellness among major employers in Davidson, NC, recommendations for improving worksite wellness, and the potential health impacts of implementing these recommendations.

November 2014



A project of Davidson Design for Life in collaboration with a Regional Advisory Commission and funded through the Centers for Disease Control and Prevention's Healthy Community Design Initiative.



CONTACT INFORMATION:
Katherine Hebert, MCRP
Davidson: Design for Life
Coordinator
P.O. Box 579, Davidson, NC 28036
(704) 940-9620,
khebert@townofdavidson.org
www.townofdavidson.org/DD4L



Table of Contents

Acknowledgements		iv
Davidson Design for Life		
Ex	ecutive Summary	vi
1.	Introduction to Health Impact Assessments (HIA)	1
2.	Purpose	1
3.	Methodology	1
4.	Introduction to Worksite Wellness	2
	4.1 Health Status of the U.S. Workforce	2
	4.2 How the Worksite Influences Health	4
	4.3 The Current State of Worksite Wellness	5
	4.4 The Health and Economic Impacts of Worksite Wellness Programs	7
	4.5 Types of Worksite Wellness Initiatives	8
5.	Health Benefits Associated with Worksite Wellness	10
	5.1 Improved Nutrition	10
	5.2 Physical Activity	10
	5.3 Stress Reduction	11
	5.4 Social Interaction	11
	5.5 Tobacco Cessation	12
	5.6 Less Sitting Time	13
	5.7 Less Screen Time	13
	5.8 Prolonged Breastfeeding	13
	5.9 Health Insurance Coverage	14
6.	Background Information on Davidson, North Carolina	15
7.	Findings	15
8.	Recommendations	18
9.	Concluding Remarks	21
Gl	ossary	22
References		
Appendix A: Worksite Wellness Policies Pathway Diagram		
Appendix B: Worksite Wellness Programs Pathway Diagram		
Appendix C: Worksite Wellness Structures Pathway Diagram		
Appendix D: Pre-interview Questionnaire for Employers		
Appendix E: Employer Interview Questions		
Appendix F: Survey for Employees		

List of Tables

Table 1. Average Cost of Hospitalization Cases in Mecklenburg County, by Condition	3
Table 2. Prevalence of Various Health Risks and Conditions by Geography	4
Table 3. Number of Davidson Residents Hired by Davidson's Largest Employers	15
Table 4. Commonly Offered Benefits by Davidson Employers	16
Table 5. Number of Employers Offering Each Component of Comprehensive Programs	16
Table 6. Most Common Health Education Topics Offered by Major Davidson Employers	16
Table 7. Most Common Employee Health Screenings among Davidson Employers	16
Table 8. Number of Employers Incorporating Various Worksite Wellness Initiatives	17
Table 9. Worksite Wellness Opportunities for Employees of the Town of Davidson	17
Table 10. Opportunities to Increase Worksite Wellness for Employees of the Town of Davidson	18
List of Figures	
Figure 1. The Health Impact Assessment Process	2
List of Boxes	
Box 1. Mechanisms by which the Worksite Impacts Health	5
Box 2. Elements of a Comprehensive Worksite Wellness Initiative	6
Box 3. Examples of Structural Worksite Wellness Initiatives	8
Box 4. Examples of Programmatic Worksite Wellness Initiatives	9
Box 5. Examples of Policy-oriented Worksite Wellness Initiatives	9

Acknowledgements

Davidson Design for Life would like to thank everyone who has participated in this Health Impact Assessment (HIA) process, including the Davidson Design for Life Committee and the Davidson Design for Life Regional Advisory Commission. We would especially like to recognize the contributions of Ingersoll Rand, Davidson College, and Carolina's Health Care. Their willingness to share details about their worksite wellness programs provided us a baseline of the current state of worksite wellness among Davidson's largest employers. We would also like to recognize the contributions of Kim Fleming, Leslie Willis, and Heather James with the Town of Davidson. Collectively, their expertise on businesses in Davidson, health programming, and worksite benefit programs shaped the format of this HIA.

This project was supported by a grant from the Centers for Disease Control and Prevention: Healthy Community Design Initiative. The opinions are those of the authors and do not necessarily reflect the views of the Centers for Disease Control and Prevention or the Department of Health and Human Services.

Finally, we appreciate our partnership with the University of North Carolina at Charlotte's Public Health Sciences Department. This provided us with a master's student intern, Meghan Kusper, to contribute to this Health Impact Assessment.

Contributors

Authors

Katherine Hebert, Davidson Design for Life Coordinator

Meghan Kusper, UNC Charlotte Master's Student

Davidson Design for Life Committee

Dawn Blobaum Kathryn Spatz

Cristina Shaul Marguerite Williams

Ben McCrary Leslie Willis

Davidson Design for Life Regional Advisory Commission

Timothy R. Dreffer Mary Beth Powell

Pamela D. Dykstra Lori Rhew

Dr. Kristie Foley Dr. Michael E. Thompson

Dr. James A. Hallock Dennie R. Underwood

Dr. Earl W. Mabry Chair Dr. Bill Williams

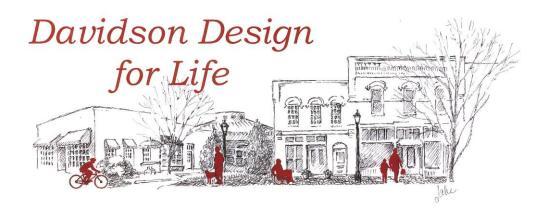
Michelle Nance Mayor John M. Wood

Davidson Design for Life

Davidson Design for Life is a 3-year initiative of the town of Davidson, North Carolina, to use Health Impact Assessments to promote healthy community design. Davidson was awarded a grant by the Healthy Community Design Initiative of the Center for Disease Control and Prevention's National Center for Environmental Health, in September 2011. There were five other grant winners, including the local health departments in San Francisco, Baltimore, and Douglas County, Nebraska, and the state health departments of Oregon and Massachusetts. Davidson Design for Life is the only grantee operating outside of a health department and the only one in the Southeast. Operating within the town's planning department, Davidson Design for Life will demonstrate how HIA works in a local government setting of a small town. Due to limited resources, Davidson Design for Life has relied on partnerships to conduct the 3 HIAs and 2 trainings required yearly by the grant. These partnerships were formed through the Davidson Design for Life Regional Advisory Commission, consisting of statewide public health and planning leaders, nonprofit organizations, and universities (Hebert, 2012).

The mission of Davidson Design for Life is "to help Davidson be a community that is healthy today and even healthier tomorrow while serving as a model for other small towns by implementing healthy design." Davidson Design for Life has the following four goals:

- 1. Develop a better understanding of the HIA process as it applies to small, rural towns and use HIA to evaluate and inform built environment decisions by the Town of Davidson as well as regional and statewide decision-makers.
- More fully and broadly engage our citizens in the decision making process to make healthier lifestyle options available.
- 3. Collaborate with local, regional, and national partners to promote the use and understanding of HIA and healthy community design principles.
- 4. Document and share the steps we take and the partnerships we form in order to serve as a model for communities to follow nationwide.



Executive Summary

Overall, worksite wellness programs are very worthwhile, as they can result in significant health improvement of the workforce and economic savings for businesses. With the number of working adults developing chronic diseases or having risk factors for chronic diseases on the rise, addressing employee health is critical. Having an unhealthy workforce, contributes to rising health care costs, disability costs, and worker's compensation expenses, as well as reduced productivity and increased absenteeism. The risk factors for chronic disease, including obesity, high blood pressure, and high cholesterol, are directly associated with productivity. In fact, those with many risk factors are 12.2% less productive than those with no risk factors. Additionally, as each risk factor is removed, there is a 1.9% increase in productivity. It is also worthwhile to note that the worksite can have harmful effects on health through multiple mechanisms such as exposure to hazards s, discrimination, insufficient income, chronic stress, and unreasonable or inconsistent work schedules.

There is substantial evidence that high-quality worksite wellness programs improve the health of employees and save employers money. The return on investment for medical costs has been estimated at \$3.27 for every dollar spent on worksite wellness. The return on investment for absenteeism is estimated to be between \$2.50 and \$10.10 for every dollar spent. A review of 32 worksite wellness programs found that 87.5% of them yielded cost savings and all of them reduced absenteeism. The key to having a successful worksite wellness program is to create a comprehensive program, which includes 1) health education, 2) supportive social and physical environments, 3) integration of the worksite wellness program into your organization's culture, 4) linkage to related programs, and 5) screening programs. For the purposes of this HIA, we categorized worksite wellness initiatives into programmatic initiatives, policy-oriented, and structural initiatives.

Currently, about half of the United States employers with more than 50 employees offer wellness programs. However, only 6.9% of employers offer a comprehensive worksite wellness program. Larger employers are more likely to offer comprehensive programs, with 24.1% of employers with more than 750 employees having comprehensive programs, compared to only 4.6% of those with 50-99 employees. It is also important to note that small businesses (those with less than 500 employees) represent 99.7% of the employers and employ 50.1% of the workforce, so worksite wellness programs at small businesses have great potential to improve public health.

Davidson, North Carolina has 237 businesses, the largest four being Ingersoll-Rand, Davidson College, MSC Industrial Supply Company, and Carolinas Healthcare System. Davidson's largest employers are doing well regarding worksite wellness. We were able to interview Ingersoll-Rand, Davidson College, and Carolinas Healthcare System and determined that these facilities offer comprehensive worksite wellness programs. However, since these are very large businesses with multiple sites and greater resources at their disposal for worksite wellness programs, additional research is needed to find out how Davidson's small businesses compare.

Davidson Design for Life proposes the following recommendations for the Town of Davidson to improve worksite wellness in Davidson:

- 1. Organize a corporate challenge through the Town of Davidson to promote health and wellness among all Davidson employers.
- 2. Distribute surveys to additional employers and employees in Davidson, NC.
- 3. Support a trained worksite wellness coordinator at a local level.
- 4. Expand the worksite wellness capacity of small businesses in Davidson.
- 5. Partner with larger businesses to improve worksite wellness initiatives for Town of Davidson employees.

Davidson Design for Life proposes the following recommendations for Davidson employers to improve worksite wellness in Davidson:

- 1. Aim to provide comprehensive worksite wellness programs for employees.
- 2. Focus on providing high-quality worksite wellness programs.
- 3. Address the specific needs of the employees of each business.
- 4. Focus on smoking cessation and alcohol use reduction when planning worksite wellness initiatives.
- 5. Build partnerships among businesses, both large and small, to provide comprehensive, high-quality worksite wellness programs.

1. Introduction to Health Impact Assessments (HIA)

The National Research Council defines HIA as:

"A systematic process that uses an array of data sources and analytical methods and considers input from stakeholders to determine the potential effects of a proposed policy, plan, program, or project on the health of a population and the distribution of those effects within the population. HIA provides recommendations on monitoring and managing those effects" (National Research Council of the National Academies, 2011).

Health Impact Assessments follow a six-step process to gather information and systematically evaluate the effects of a proposed project on the health of a population. The six steps are: screening, scoping, assessment, recommendations, reporting, and monitoring and evaluation. Each of these steps is further explained in Figure 1. The process is fluid, with each step of the process typically influencing the others. HIAs are applied to the 4Ps: policies, plans, programs, and projects. This flexibility allows HIAs to be used in various sectors to evaluate diverse types of decisions. HIAs are also participatory, incorporating stakeholder and public input. The HIA process assesses the distribution of health impacts associated with a decision in order to address health inequities. Finally, HIAs are proactive, meaning they must be completed before a decision is made, to allow for the HIA recommendations to be considered within the decision-making process.

2. Purpose

The purpose of this HIA is to assess the current state of worksite wellness in Davidson, North Carolina. Additionally, this HIA will examine potential mechanisms by which the Town of Davidson can assist or support small and large employers in efforts to increase worksite wellness capacity. By increasing the worksite wellness capacity, the health of both the employees and their families in Davidson should improve.

3. Methodology

For this HIA, several methods were used to thoroughly assess the potential effects of worksite wellness in Davidson, NC. A literature review was conducted to determine: what the field of worksite wellness includes, various types of worksite wellness programs offered, and both the health and economic effects of these programs. Interviews were conducted with business leaders connected with worksite wellness initiatives at major employers, including human resources department staff and wellness coordinators. Surveys were developed to distribute to employees of these businesses to determine their interest in and preferences for worksite wellness. These surveys can be found in Appendices D-F of this report. A summary of the relevant literature and major findings from these interviews are presented in this report. Using this information, recommendations were made to increase worksite wellness in Davidson and improve the health of Davidson employees.



Figure 1. The Health Impact Assessment Process

4. Introduction to Worksite Wellness

4.1 Health Status of the U.S. Workforce

Chronic conditions, including diabetes, heart disease, <u>pulmonary conditions</u>, and mental illness have become a major burden in the United States, decreasing quality of life and leading to premature death and disability. Recently, chronic diseases have begun to affect Americans earlier in life; therefore, chronic disease is affecting people during their working years, rather than during their retirement. The number of working adults with a chronic disease has risen 25 percent in the past ten years, from 46 million to 57.7 million adults (Hoffman and Schwarts, 2008). Currently, 23% of adults living in Mecklenburg County have at least one chronic disease, and 20% have two or more chronic diseases (Mecklenburg County Health Department, 2013).

These chronic conditions cost businesses directly through rising and unsustainable health care costs, worker's compensation, and disability costs. Additionally, chronic conditions lead to indirect costs through lost productivity, absenteeism, and employee turnover. It is estimated that employees with chronic diseases cost businesses four times more in indirect costs, such as missed workdays, than healthy employees. These indirect costs are influential since they outweigh the costs associated directly with health care (PricewaterhouseCoopers Health Research Institute, 2010). The direct medical costs associated with chronic disease are also substantial, accounting for more than 75% of the United States' total medical care costs (CDC, 2009). See Table 1 for the average cost of hospitalizations in Mecklenburg County.

Table 1. Average Cost of Hospitalization Cases in Mecklenburg County, by Condition (Mecklenburg County Health Department, 2013).

Condition	Average Cost per case	Cases per year	Total Cost per year
Heart disease	\$44,423	5,954	\$264.5 million
Stroke	\$37,531	2,087	\$78.3 million
Cancer	\$56,333	2,489	\$140.2 million
Diabetes	\$22,589	1,610	\$36.4 million
Chronic lower respiratory disease	\$21,553	1,093	\$23.6 million
Total		13,233	\$543 million

In North Carolina specifically, the cost of treatment and lost productivity due to chronic disease was more than \$40 billion in 2003 and projected to be \$140 billion in 2023 (DeVol & Bedroussian, 2007). From 1991 to 2009, North Carolina experienced a 7.9% average annual percent growth in health care expenditures, the third highest percentage in the country, tied with Idaho and Utah, and surpassed by Alaska and Nevada (Kaiser Family Foundation, 2014). Additionally, North Carolina ranked 6th in the nation in 2012 for the highest average employer contribution for insurance premiums per enrolled employee, at \$4,637 (Kaiser Family Foundation, 2014).

A review of the literature published prior to 2008, yielded strong evidence that health risks of employees, including high BMI, smoking, alcohol use, high cholesterol, high blood pressure, not using a seatbelt, stress, unhealthy eating, physical inactivity, and mental illness, are associated with higher health care costs and pharmaceutical costs. Specifically, those who smoke, are overweight, and inactive have 49% greater health care costs than those who have never smoked, are a healthy weight, and exercise 3 days a week. Such health risks are associated with 15-30% of health care costs. In 2003, each additional health risk was associated with a \$76 increase in pharmaceutical costs alone. Fortunately, as employees decrease the number of health risks, the health care costs decrease as well (Edington & Schultz, 2008). See Table 2 for data on the prevalence of these health risks and associated chronic diseases in Mecklenburg County, North Carolina, and the United States.

The literature review also demonstrates an association between these risks and productivity, absenteeism, and worker's compensation. In fact, those in the "medium" risk category are 6.2% less productive at work, and those in the "high" risk category are 12.2% less productive than those in the "low" risk category. Specifically, obese women have twice the absenteeism as women of healthy weight, and male smokers have twice the absenteeism as male nonsmokers. Finally, 71% of worker's

compensation costs are due to excess health risks. The review also states that as each of the risk factors is removed, there is a 1.9% increase in productivity (Edington & Schultz, 2008).

Table 2. Prevalence of Various Health Risks and Conditions by Geography (Kaiser Family Foundation, 2014; Mecklenburg County Health Department, 2013)

Risk Factor/Condition	Mecklenburg County (%)	North Carolina (%)	United States (%)
Obesity	62	65.8	63
High cholesterol	33	39	38
High blood pressure	28	32	31
No physical activity	20	25	23
Regular physical activity		46.9	51.4
Binge drinking	19	15	
Eat >5 servings of fruit and vegetables daily	18	14	
Current smoker	20	20.9	18.8
Poor Mental Health		32.1	35.6
Diabetes	9.5	10.4	10.2
Asthma		7.5	8.6
Disability		13.3	12.1

⁻⁻ data is not available

4.2 How the Worksite Influences Health

Not only does the health status of employees affect costs and productivity, but the worksite also can influence health of employees, subsequently affecting their work. The workplace exposes employees to physical conditions that impact health, as well as provides a setting that can promote or discourage healthy behaviors. Worksites can positively and/or negatively influence health through the following mechanisms: physical working conditions, hazardous exposures, work schedules, commuting, control and decision-making, balance between efforts and rewards, organizational justice, social support, discrimination, work-related benefits, and income (Robert Wood Johnson Foundation, 2008). See Box 1 for more detail about these mechanisms.

Stress is a factor related to many of the mechanisms described above, including work schedules, commuting, decision-making, discrimination, and income. Stress can have a detrimental effect on health, and two-thirds of Americans report that work is a significant source of stress in their lives. This stress can come from a variety of sources, low salaries, heavy workloads, lack of opportunity for growth and advancement, and unrealistic job expectations. Other sources of stress include noisy work environments and long work hours. The health effects from stress alone are estimated to cost businesses \$200-300 billion in lost productivity (Health Advocate, 2009).

Box 1. Mechanisms by which the Worksite Impacts Health

- **1. Physical Working Conditions:** The type of work and tasks involved influence a worker's risk of physical injury and illness. For example, jobs requiring heavy lifting put workers at higher risk for muscle strains and injuries. On the other hand, sedentary desk jobs put workers at risk for obesity and related chronic conditions.
- **2. Hazardous Exposures:** Examples of workplace-related chemicals that cause illness include lead, asbestos, pesticides, ammonia, and aerosols. Additionally, hearing loss can result from constant exposure to a noisy work environment.
- **3. Work Schedules:** Evening and night shifts, holding multiple jobs, long work hours, and excessive overtime work can be detrimental to health by causing fatigue and sleep deprivation.
- **4. Commuting:** Longer commutes are associated with greater levels of stress, lower back pain, increased likelihood of obesity, and less time for leisure and social activities.
- **5. Control and Decision-Making:** Jobs with high demand and high levels of decision-making authority and skill utilization promote self-esteem and self-efficacy. However, workers with high demands, yet little decision-making authority, experience job strain and are at higher risk for chronic diseases and unhealthy coping behaviors.
- **6.** Balance between Efforts and Rewards: Perceived imbalance between a worker's efforts and rewards (in terms of earnings, benefits, recognition, job security, and career opportunities) has been associated with poor physical functioning, increased incidence of heart disease, and risk of impaired mental and social functioning.
- **7. Organizational Justice:** Low levels of organizational justice (decisions made without input from affected parties, not being treated fairly by supervisors, or not being treated with respect) is associated with long illness-related absences, higher morbidity, and increased mental health problems.
- **8. Social Support:** Mutual support between coworkers reduces job stress and other health problems.
- **9. Discrimination:** Discrimination based on gender, race, ability, and sexual orientation is harmful for mental and physical health.
- **10. Work-related Benefits:** Health insurance, paid sick leave, workplace wellness programs, and retirement benefits can all shape major health-related choices available to employees.
- **11. Income:** Well-paying jobs allow greater economic security and ability to secure wealth, enabling workers to access nutritious food, quality child care, education, and participate in other healthy behaviors.

4.3 The Current State of Worksite Wellness

Chronic conditions and health risks are largely preventable or manageable through lifestyle changes such as increased physical activity, improved nutrition, tobacco cessation, and reduced alcohol consumption. To keep medical costs and the indirect costs associated with chronic diseases from continuing to increase, employers are turning to worksite wellness programs dedicated to creating a healthy worksite environment and helping employees adopt healthy lifestyles. Worksite wellness is an

effective method of reaching adults since they spend much of their time at work. It can also spread to the worker's family if benefits are extended to families or simply by the worker incorporating healthy habits into his or her family's routine.

Currently, about half of United States employers with more than 50 employees offer wellness promotion initiatives, which reach about 75% of the workforce (RAND Health, 2013). However, a 2004 national survey found that only 6.9% of employers offer a comprehensive worksite wellness program (Linnan, Bowling, Childress, Lindsay, & Blakey, et al., 2008). Comprehensive worksite wellness programs are defined as those that incorporate the five key elements defined in the Healthy People 2010 goals: health education, a supportive social and physical work environment, integration of health promotion into the culture of the organization, linkage to related programs, and worksite screening for lifestyle habits and health risks (Linnan, Bowling, Childress, Lindsay, & Blakey, et al., 2008). Refer to Box 2 for more detail about these elements. Larger employers were more likely to offer comprehensive programs, with 24.1% of sites with more than 750 employees offering such a program, compared with 11.3% of sites with 250 to 749 employees, 6.0% with 100 to 249 employees, and 4.6% with 50-99 employees. Additionally, worksites in manufacturing and business/professional services were most likely to have comprehensive programs (Linnan, Bowling, Childress, Lindsay, & Blakey, et al., 2008). The most common type of service offered was linkage to related programs, offered by 41.3% of worksites. Supportive social and physical environments were reported by 29.9% of worksites; integration into organizational structure was reported by 28.6% of worksites; health education was reported by 26.2%, and worksite screenings by 23.5% (Linnan, Bowling, Childress, Lindsay, & Blakey, et al., 2008).

Since comprehensive worksite wellness programs are most prevalent in large businesses, there is a large potential to improve public health by improving worksite wellness at small worksites, especially since small businesses (less than 500 employees) represent 99.7% of U.S. employers and employ 50.1% of the workforce (Linnan, Bowling, Childress, Lindsay, & Blakey, et al., 2008). Common barriers to implementing comprehensive worksite wellness programs include lack of employee interest, lack of resources, lack of participation by high-risk employees, lack of management support, conflicts with work demands, and lack of access to data (Linnan, Bowling, Childress, Lindsay, & Blakey, et

Box 2. Elements of a Comprehensive Worksite Wellness Initiative

- **1. Health education:** focuses on skill development and lifestyle behavior change along with information dissemination and awareness building, preferably tailored to employee's interests and needs.
- **2. Supportive social and physical environments:** environments that reduce barriers to employee engagement and reinforce a culture of health. Establishing norms for healthy behaviors and implementing policies that promote health and reduce risk of disease.
- **3.** Integration of the worksite wellness program into your organization's culture: includes support from upper management and dedicated wellness staff.
- **4. Linkage to related programs:** including employee assistance programs (EAPs) and other company functions and benefits (i.e. health benefits, safety) to optimize participation and employee engagement.
- **5. Screening programs:** initiatives that help employees assess their health risks and provides referrals to appropriate resources (i.e. health coaching, medical care) to ensure follow-up and appropriate treatment as necessary.

Source: Frederick County Chamber of Commerce Major Employer Group, 2012

al., 2008). The barriers are more substantial for small businesses due to limited staff, higher costs per capita, and lack of resources.

4.4 The Health and Economic Impacts of Worksite Wellness Programs

Worksite wellness initiatives have been successful at improving health of employees. For example, participation in a smoking cessation program has shown 30% reduction in smoking rate among five major employers (RAND Health, 2013). Participation in weight control programs for five years have been associated with a 1.9 reduction in BMI compared to nonparticipants with an average 0.5 increase in BMI over the same time period; similarly, participation in an exercise program for five years is associated with 1.5 additional days of exercise each week in the same employee population (RAND Health, 2013). Finally, a literature review of 13 wellness programs found that 62% of programs improved physical activity, 50% improved diet, and 50% found improvement in at least one physiological marker, including BMI, cholesterol, and blood pressure (RAND Health, 2013). A long-term longitudinal study over 8 years found that participants in the wellness program had lower increases in BMI than the general population and that the most improvement in BMI, blood pressure, and cholesterol were among those at the highest risk levels at baseline. Long-term participation in this program improved BMI, blood pressure, and cholesterol (Neville, Merril, & Kumpfer, 2011).

Not only have worksite wellness programs successfully improved the health of employees, they also have the potential to save businesses money in health care costs and other indirect costs. A literature review of 56 programs found that participants in workplace wellness programs had about 25% lower medical or absenteeism expenditures than non-participants (Chapman, 2003). Additionally, a recent review found the return on investment was \$3.27 for medical costs and \$2.73 for absenteeism for every dollar spent on worksite wellness programs (Baicker, Cutler, & Song, 2010). However, the return on investment for absenteeism is less certain with a wide range of \$2.50 to \$10.10 in the literature (Aldana, 2001). A review of 32 programs that examined the economic impact of worksite health promotion on medical costs determined that 28 (87.5%) of them yielded cost savings, and all of the 14 programs that examined the impact on absenteeism found that these programs reduced absenteeism (Aldana, 2001).

Pelletier (2011) has completed a thorough literature review of worksite wellness programs and their impact on health outcomes and savings through 2010, including over 200 studies. He states that the vast majority of studies show positive health and cost outcomes from worksite wellness programs and argues that the question is no longer whether or not an employer should have a program, but to focus on what kind of programs are most effective. He lists the following as being the characteristics of the most successful programs: 1) organizational commitment, 2) incentives for employees to participate, 3) effective screening and targeting of high-risk individuals, 4) state-of-the-art theory and evidence-based interventions, 5) effective implementation, and 6) ongoing program evaluation, 7) linking of program to business objectives, 8) executive management support, 9) effective planning, 10) employee input, 11) wide variety of programs, 12) program accessibility, and 13) effective communications.

4.5 Types of Worksite Wellness Initiatives

Worksite wellness programs can range from multi-component programs to single intervention programs. Additionally, the wellness benefits may be offered by the employer directly, through a vendor, group health plans, or some combination of these sources (RAND Health, 2013). For the purposes of this HIA, wellness initiatives have been grouped into the following three categories: program decisions, policy decisions, and structural decisions. Structural decisions refer to physical resources that facilitate healthy living. Programs are specific events or resources the employer organizes that help employees reach their health potential. Policies are the guidelines and protocols of a business that directly or indirectly impact health. A list of examples for each category is provided in Boxes 3-5 below. The health impacts of each initiative are included within the pathway diagrams found in Appendices A-C.

Box 3. Examples of Structural Worksite Wellness Initiatives

- Healthy cafeteria, break room with food storage and prep facilities, and/or vegetable stand
- On-site childcare
- Breastfeeding rooms
- On-site clinic/nurse
 - On-site blood pressure monitoring device
 - o On-site AED
- On-site gym
- Hiking/Walking trails with exercise stations
- On-site showers
- Noise considerations
- Inviting stairways, hidden elevators, signs with step/calorie count
- Desk modifications
 - Yoga ball
 - Walking/Standing desks
 - o Ergonomic equipment

Box 4. Examples of Programmatic Worksite Wellness Initiatives

- Educational programs/materials (nutrition, injury prevention, sports/exercise techniques, safety/first aid/CPR/AED, disease-specific topics, stress identification/reduction)
- Exercise programs
- Weight-loss challenge
- Weight Watchers or nutritional programs
- Tobacco cessation hotlines
- Health screenings with appropriate follow-up/clinical referral
- On-site vaccinations
- Individual health coaching
- New employee orientation
- Programs available to family members of the employee

Box 5. Examples of Policy-oriented Worksite Wellness Initiatives

- Calorie labeling/other nutritional information/identify healthier foods with signs/symbols
- Healthy food purchasing and vending options
- Tobacco ban (use and sale)
- Health insurance
- Flextime
 - Used for physical activity, sleep, medical appointments, second job, schooling, avoid traffic, family time, childcare, caregiver for family member/child
- Technology-free time
- Pets allowed at work
- HSA incentive programs
- Absenteeism management (i.e. caregiver leave, medical leave, grief leave, maternity leave)
- Flexible dress codes
- Allergen/Toxin reduction policy (dust, scents, foods, etc.)
- Employee Assistance Program, one-on-one or group counseling

5. Health Benefits Associated with Worksite Wellness

Many different worksite wellness initiatives impact health through similar pathways. The most common ones are through improved nutrition, physical activity, stress reduction, social interaction, <u>tobacco</u> <u>cessation</u>, decreased sitting and screen time, breastfeeding, and health insurance coverage. The health benefits associated with each of these behaviors are listed below.

5.1 Improved Nutrition

Improving one's diet by eating the recommended servings of fruits and vegetables, eating more whole grains, and limiting fats, sugars, and salt:

- Decreases risk of overweight/obesity
- Decreases risk of type 2 diabetes
- Decreases risk of <u>hypertension</u> and high <u>cholesterol</u>, which reduces risk of <u>cardiovascular</u> <u>disease</u>, cancer, and <u>diabetes</u>
- Decreases risk of certain cancers (lung, esophageal, stomach, colorectal, prostate)
- Decreases risk of osteoporosis
- Decreases risk of dental cavities
- Decreases risk of stroke
- Decreases risk of micronutrient deficiencies, including iron deficiency
- Promotes optimal growth and development of children

Sources: CDC, 2014a; CDC, 2014c

5.2 Physical Activity

Physical activity can improve one's physical health. Getting the recommended 150 minutes of physical activity per week

- Improves weight management
- Decreases risk of cardiovascular disease
- Decreases risk of type 2 diabetes
- Decreases risk of metabolic syndrome
- Decreases risk of certain cancers
- Strengthens bones and muscles
- Prevents falls
- Improves ability to do daily activities
- Increases life expectancy
- Improves sleep

Physical activity can also improve one's mental health. Getting the recommended 150 minutes of physical activity per week:

Improves mental health and mood

- Decreases stress
- Decreases risk of depression and cognitive decline

Source: CDC, 2011a

5.3 Stress Reduction

Workplace stress is a significant health concern for employees. Sources of workplace stress can include lack of job security, overwhelming workload, issues with coworkers, and balancing work and personal lives. Another source of stress related to work is financial stress. Financial stress can arise from unemployment, underemployment, and insufficient compensation in order to afford a basic standard of living. Stress reduction improves the mental health of employees. Reducing stress, especially stress related to work:

- Decreases risk and severity of depression
- Decreases risk of anxiety
- Decreases risk of anger and irritability
- Decreases psychological/mental/emotional distress
- Promotes greater sense of control
- Results in less workplace absenteeism
- Results in greater workplace performance

Sources: Choi, 2009; NIMH, n.d.

Not only does stress reduction improve the mental health of employees, it can also impact many aspects of physical health. Reducing stress:

- Improves immune function and decreases inflammatory response, which can prevent <u>heart</u> <u>disease</u>, stroke, <u>diabetes</u>, and low-birth-weight babies
- Decreases number of headaches
- Decreases blood pressure
- Improves sleep
- Decreases chest pain and heart palpitations
- Decreases skin rashes
- Decreases digestive problems
- Decreases fertility problems
- Decreases frequency of viral infections and promotes more effective response to vaccinations
- Decreases unhealthy coping behaviors (alcohol, cigarettes, drugs, food) and the associated physical outcomes of these behaviors

Sources: ADAA, n.d.; NIMH, n.d.

5.4 Social Interaction

Social interaction in the workplace is very important, especially since adults spend most of their waking hours at work. Social interaction can include spending time both with other people and with animals.

There are many mental health benefits of social interaction. Creating a workplace that promotes social interaction with people:

- Decreases severity and occurrence of depression and psychological distress
- Increases well-being
- Increases <u>social cohesion</u>
- Increases social capital
- Decreases stress (and associated benefits of stress reduction)
- Fosters positive psychological states, including identity, purpose, self-worth, and positive affect

A specific type of social interaction includes interaction with pets. Pet interaction also has mental health benefits. Creating a workplace that allows pets:

- Increases social contact/interaction with others, leading to associated benefits
- Provides a type of social support/interaction itself
- Leads to less behavioral distress, decreases stress, and reduces depression

Sources: Casciotti, 2012; Cohen, 2004; McNicholas, Gilbey, Rennie, Ahmedzai, Dono, & Ormerod, 2005; SOPHIA, 2013; Todman, Taylor, McDowell, Driscoll, Cooper, & Kim, 2013

In addition to the mental health benefits, social interaction can also improve physical health. Creating a workplace that promotes social interaction with people:

- Increases life expectancy
- Decreases risk of <u>heart disease</u>, heart attacks, <u>atherosclerosis</u>, and <u>high blood pressure</u>
- Decreases risk of cancer
- Promotes faster healing
- Improves immune function and decreases inflammation
- Creates social pressure to engage in certain health-protective behaviors, such as walking

Interaction with pets is a specific type of social interaction. Pet interaction can also improve physical health benefits. Creating a workplace that promotes animal interaction:

- Increases survival rate from heart attacks, decreases risk of heart disease, lowers heart rate, and lowers blood pressure
- Reduces risk of asthma/allergies in children exposed early in life
- Decreases number of doctor visit
- Decreases number of sick days
- Promotes physical activity

Sources: McNicholas, Gilbey, Rennie, Ahmedzai, Dono, & Ormerod, 2005; Umberson & Montez, 2011

5.5 Tobacco Cessation

Smoking is the leading preventable cause of death in the United States. Quitting can not only add more years to one's life, but also:

- Decreases risk of lung and other cancers (bladder, cervix, esophagus, kidney, larynx, mouth, pancreas, stomach, throat)
- Decreases risk of <u>abdominal aortic aneurysm</u>
- Decreases risk of <u>acute myeloid leukemia</u>
- Decreases risk of cataracts
- Decreases risk of heart attacks, coronary heart disease, and cardiovascular disease
- Decreases risk of stroke
- Decreases risk of chronic lung disease and pneumonia
- Decreases risk of low birth weight and sudden infant death syndrome

Sources: CDC, 1990; CDC, 2011

5.6 Less Sitting Time (Independent of physical activity)

Many employees have jobs that require sitting at a desk for the majority of the day. Large amounts of time spent sitting are associated with poor health outcomes, even if the reduction in time sitting is not correlated with an increase in physical activity. Reducing the time spent sitting:

- Decreases risk of premature mortality
- Decreases risk of <u>cardiovascular disease</u>
- Decreases risk of diabetes
- Decreases risk of cancer
- Decreases risk of metabolic syndrome
- Decreases risk of obesity
- Lowers waist circumference and BMI
- Improves triglyceride levels, total cholesterol levels, HDL cholesterol levels, and GGT levels
- Improves glucose levels
- Lowers blood pressure

Sources: Chau, Grunseit, Midthjell, Holmen, & Holmen, 2014; Pronk, Katz, Lowry, & Payfer, 2012

5.7 Less Screen Time

With advances in technology, adults are spending more time looking at screens, including computers, televisions, and phones. When one's job requires a lot of work and time on the computer, this can lead to health problems. Reducing the amount of time looking at screens or taking breaks:

- Reduces risk of overweight/obesity
- Reduces risk of depression, low <u>self-efficacy</u>, and <u>conduct disorder</u> (in children/adolescents)
- Improves health-related quality of life
- Improves BMI and waist circumference
- Improves triglyceride levels, total cholesterol levels, HDL cholesterol levels, and GGT levels
- Lowers blood pressure
- Improves glucose levels

Decreases eye strain

Source: Busch, Manders, & de Leeuw, 2013; Chau, Grunseit, Midthjell, Holmen, & Holmen, 2014; Davies, Vandelanotte, & van Uffelen, 2012

5.8 Prolonged Breastfeeding

Breastfeeding is the recommended method of feeding infants until they are 6 months old. However, breastfeeding can often be difficult once a woman returns to work. Being breastfed:

- Provides antibodies that protect the infant from bacterial/viral infections
- Decreases risk of overweight
- Eases digestion and reduces diarrhea
- Provides ideal amount of fat, sugar, water, and protein for growth
- Reduces ear infections
- Decreases risk of <u>necrotizing enterocolitis</u>
- Decreases risk of lower respiratory infections and asthma
- Decreases risk of <u>type 1</u> and <u>type 2</u> <u>diabetes</u>
- Decreases risk of childhood leukemia
- Decreases risk of atopic dermatitis
- Decreases risk of SIDS
- Improves health through skin-to-skin contact and bonding with mother

Breastfeeding not only improves the health of the infant, it can also have the following benefits for the mother. Breastfeeding:

- Decreases risk of certain breast and ovarian cancers
- Decreases risk of postpartum depression
- Decreases risk of type 2 diabetes
- Boosts <u>oxytocin</u>
- Decreases risk of <u>osteoporosis</u>
- Promotes greater post-pregnancy weight loss
- Improves health through skin-to-skin contact and bonding with baby

Sources: CDC, 2014b; USDHHS Office on Women's Health, 2011

5.9 Health Insurance Coverage

Health insurance coverage in the United States is closely linked to employment. Therefore, one's workplace can affect the health of employees by offering health insurance, and the type of coverage offered. Having health insurance:

- Increases access to clinical preventive services
- Improves timeliness of care
- Promotes regular/consistent care, with same provider

- Decreases severity of outcomes
- Decreases long-term medical expenditures

Source: CDC, 2010

6. Background Information on Davidson, North Carolina

Davidson is a small college town about 20 miles north of Charlotte, North Carolina, with a population of 11,750. The median age of the population is 31, and the median household income is \$83,730, making it one of the highest income zip codes in North Carolina (U.S. Census Bureau, 2014). A larger percentage of Davidson's population has health insurance coverage (93.9%) as compared to the state (83.8%) (U.S. Census Bureau, 2012).

There are a total of 237 businesses in the Town of Davidson. The largest employers in Davidson are Ingersoll-Rand, Davidson College, MSC Industrial Supply Company (unable to interview at this time), and Carolinas HealthCare System (Town of Davidson, 2014). The most prevalent types of employers are: educational services, health care, and social assistance (25.9% of employees); professional, scientific, management, administrative, and waste management services (13.2%); and retail trade (12.4%) (U.S. Census Bureau, 2012).

Of the population ages 16 and over in Davidson, 61.3% are in the labor force, which is similar to the percentage statewide. Of this labor force, 7.3% are unemployed, which is much lower than the statewide unemployment rate of 10.5% (U.S. Census Bureau, 2012). The average travel time to work is 23.1 minutes, which is similar to the statewide average (U.S. Census Bureau, 2012).

Davidson residents reported the following as the top 3 health concerns for their town: 1) mental health; 2) choosing healthy behaviors to prevent chronic disease and disability; and 3) substance abuse prevention (Mecklenburg County Health Department, 2013).

7. Findings of Employer Surveys

Table 3. Number of Davidson Residents Hired by Davidson's Largest Employers

Employer	Number of Employees	% Davidson Residents	# Davidson Residents
Ingersoll Rand	22,188	5%	92
Davidson College	900	41%	375
CHS Behavioral Health	148	5%	8
Clinic			

Table 4. Commonly Offered Benefits by Davidson Employers

Benefit

Insurance including Healthy, Dental, & Vision	Employee Assistance Program
Disability	Dependent Care Flexible Spending Accounts
Work at Home/ Telecommuting	Life Insurance
Sick Leave/ Well Days Off	Tuition Reimbursement
Leave of Absence	Job Sharing
Vacation	Family Leave
Retirement/ Investment Plan	Health Promotion Program Prepayment or
	Reimbursement

Table 5. Number of Employers Offering Each Component of Comprehensive Programs

Component	Number of Businesses Offering
Health Education	3
Links to related employee services	3
Supportive physical and social environment	3
Integration	2
Screenings with adequate follow up	2
Percentage offering comprehensive program	67%

Table 6. Most Common Health Education Topics Offered by Major Davidson Employers

Topic	Number of Businesses Offering
Nutrition and/ or weight management	3
Physical fitness and/ or exercise	3
Smoking Cessation	3
Stress management	2
Ergonomics	2

Table 7. Most Common Employee Health Screenings Among Davidson Employers

Screening	Number of Businesses Offering
Physical exam	3
Diet/ nutrition evaluation	3
Health risk assessment	2
Blood pressure	2
Cholesterol	2
Body fat or body weight	2
Blood sugar	2

Table 8. Number of Employers Incorporating Various Worksite Wellness Initiatives

Initiative Number of Businesses Offering Policy to make healthy food options available 2 Policy to support exercise or physical activity of 2 employees during work time Exercise facilities available at worksite 3 Corporate agreement with health club or gym to 2 offer subsidized memberships to employees 2 Promotes use of stairs **Provides pedometers** 2 Policy about tobacco use at worksite 3 Policy about disciplinary measures for tobacco 3 policy violation Total ban on smoking on premises 1 Total ban on other tobacco use on premises 1 3 No sale of tobacco on-site Subsidized/free tobacco cessation counseling 3 3 Stress reduction programs/policies Ergonomically sound workstations 3 Monitors heating, lighting, and ventilation 3 Encourages stretch and fitness breaks during the 3 work day

Table 9. Worksite Wellness Opportunities for Employees of the Town of Davidson

Initiative

Health education online courses (nutrition, weight management, physical fitness, smoking cessation, stress management)

Links to related employee services (employee assistance programs)

Supportive physical and social environment for health improvement (no-smoking policy in buildings and vehicles)

Integration of health promotion into organization's culture (board goals to promote health)

Employee screenings with adequate treatment and follow up (online health risk assessment, physical fitness tests with police, physical exam)

Supportive exercise facilities (basketball hoop, showers and changing areas)

Agreement with gyms (for police)

Table 10. Opportunities to Increase Worksite Wellness for Employees of the Town of Davidson

Initiative

Additional onsite screenings and recommended follow up (perhaps during monthly or quarterly health days)

Establish wellness committee with operating budget

Adopt a healthy food policy including offering healthy options in vending machines and during meetings Adopt a physical activity policy promoting walking breaks or walking meetings, stretch breaks, and flexible hours

Secure discounts for gym or YMCA memberships for all employees

Adopt a tobacco free policy for all buildings, vehicles, and grounds

Increase the number of practices and policies to reduce or address stress in the workplace (i.e. establish a formal employee grievance procedure, allow "well days" off or mental health days, provide training to management in particular for recognizing the signs of stress in other employees and reducing stress in their team)

8. Recommendations

Recommendations for the Town of Davidson

The Town of Davidson is in a position to support employers in their efforts to improve the health of their employees. The following recommendations are ways in which the town can be a leader in promoting worksite wellness.

1. Organize a corporate challenge through the Town of Davidson to promote health and wellness among all Davidson employers.

The Town of Davidson Parks & Recreation Department has expressed interest in supporting Davidson area businesses in promoting health and wellness by organizing a Corporate Challenge. This challenge would involve each business (or group of smaller businesses) setting up a team(s) to participate in various athletic events, such as basketball, volleyball, weightlifting, and softball, in which they compete against other businesses. This challenge would not only promote physical health, but would build connections among employees at the same business and between employees at different businesses. This challenge could foster a stronger community-wide commitment to health and wellness.

2. Distribute surveys to additional employers and employees in Davidson, NC

As part of this HIA, we interviewed Ingersoll Rand, Davidson College, and Carolina's Healthcare System. Due to time constraints, we were unable to speak with more employers. It would be helpful to hear from more employers than these few, especially small businesses. This would give a baseline of what is currently being done in different types and sizes of businesses in the Davidson area. Since the businesses we interviewed collected health data from their employees already and already had very comprehensive worksite wellness programs, we did not send surveys to the employees of these businesses so as not to duplicate efforts. Hearing from employees of other businesses, however, would provide stronger data regarding the interests and needs of the population. Using the surveys developed by Davidson Design for Life would allow comparison between the different employers, allowing for potential areas for collaboration to be easily identified. For example, if a larger business next door to a

smaller business has a gym on-site, we could identify this and suggest these two businesses collaborate in some way to extend this benefit to the employees of the neighboring small business.

3. Support of a trained worksite wellness coordinator at a local level

Starting or implementing a worksite wellness program can be challenging, especially for untrained staff. Designating or hiring a local trained worksite wellness coordinator to assist Davidson employers would help initiate this process. This person could assist employers with day-to-day guidance, particularly in the early stages of program implementation. The expert support means employers will provide higher quality wellness programs (such as those mentioned in Recommendations #4-6), resulting in health improvement and improved economic conditions.

4. Expand the worksite wellness capacity of small businesses in Davidson.

Through the literature review, it was found that small businesses are the least likely to offer worksite wellness programs, and especially unlikely to offer comprehensive programs. However, most employees work for small businesses. In Davidson, there are only 4 large employers; the rest qualify as small businesses. Therefore, assisting small businesses is an important concern when trying to expand worksite wellness in Davidson.

One way small businesses can improve worksite wellness is by collaborating with other small businesses in the same geographic area to put on programs collectively. For example, the businesses in the downtown area might collaborate to put in exercise stations along a designated walking path through town. This would benefit all the employees, yet the cost of the structure to each employer is offset by collaborating with other businesses. Similarly, one staff person can coordinate a weight loss or exercise challenge for all businesses. This saves money through costs of labor, since one employee is doing the work for several businesses rather than having an employee at each business. Additionally, businesses should take advantage of the health and fitness-oriented businesses in town when working to expand worksite wellness.

5. Partner with larger businesses to improve worksite wellness initiatives for Town of Davidson employees.

The Town of Davidson can improve upon its own worksite wellness initiatives to support the health of its employees. One potential way to do this is by partnering with one of the large businesses in Davidson. For example, developing a partnership with Ingersoll Rand to make their fitness classes available to Town of Davidson employees would build worksite wellness capacity.

Recommendations for Davidson Employers

Because the literature review found that the efficacy of worksite wellness programs in improving health, as well as the cost savings and return on investment amounts, depend on the type and quality of programs that are implemented, we encourage businesses to be intentional when designing and implementing worksite wellness programs.

Components necessary for a successful worksite wellness program include comprehensive programming, employee input, organizational support, effective communications with employees, making the programs accessible (location, times, days, etc.) to all employees, and using evidence-based interventions.

The following recommendations are ways in which businesses can pursue successful worksite wellness programs.

6. Aim to provide comprehensive worksite wellness programs for Davidson employees.

One important aspect to focus on is developing a comprehensive worksite wellness program. Of the major employers in Davidson, 67% of them had comprehensive programs. These programs include health education, links to related services, supportive physical and social environments, integration, and screenings with adequate follow-up. The most common components missing were integration of health promotion into the organization's culture and providing health screenings with adequate treatment and follow-up. Focusing on increasing the number of employers that offer comprehensive programs should improve the health of Davidson employees.

7. Focus on providing high-quality worksite wellness programs.

Additionally, businesses need to ensure their programs are of high quality in order to guarantee health improvements and cost savings. Organizational support is very important for the success of a worksite wellness program. Having a dedicated worksite wellness coordinator, a dedicated budget, participation in programs among all levels of management, executive management support, and the improvement of employee health as a business objective are all ways to develop organizational support for high quality programming.

8. Addressing the specific needs of employees at each business.

It is also important to plan the programs considering the needs of the employees by conducting a needs assessment and asking for employee input. In addition, regular evaluation of the programs will help guide the program to be tailored to meet the needs of the employees. This, along with providing motivational incentives, will boost participation and make the program more successful. Finally, it is important to target high-risk individuals in order to achieve the maximum impact.

9. Focus on smoking cessation and alcohol use reduction when planning worksite wellness initiatives.

According to Table 2, residents of Mecklenburg County as well as North Carolina as a whole, have higher percentages of current smokers than the national average. We recommend tobacco cessation be a focus for worksite wellness programs among Davidson's employers. Additionally, a higher percentage of Mecklenburg County residents binge drink than statewide. Therefore, alcohol consumption should be a focus of these programs as well. While we do not have data specific to Davidson, the trends in Mecklenburg are a good representation from which to formulate initial program focus. Additionally, even though we do not have quantitative data for these topics, Davidson residents identified mental health, choosing healthy behaviors to prevent chronic disease and disability, and substance abuse prevention as key health concerns. Therefore, covering these topics is likely to result in good participation rates.

10. Build partnerships among Davidson businesses, both large and small, to provide comprehensive, high-quality worksite wellness programs.

Davidson has businesses with various resources and expertise regarding health. Therefore, taking advantage of the strengths of each business can help Davidson businesses maximize the impact of

worksite wellness initiatives and prevent duplication of efforts. For example, if one business in an area has a fitness facility, developing a partnership allowing employees of surrounding businesses to use this gym would result in that facility having greater health impact by reaching more people and decreasing the need for another business to build a gym. Rather, this business can focus on a different wellness initiative to offer its partners and expand worksite wellness in Davidson.

9. Concluding Remarks

Overall, worksite wellness programs can result in significant health improvement of the workforce and economic savings for businesses. However, it is important that programs are comprehensive, high-quality, and tailored to the needs and interests of the employee population in order to achieve these results. Davidson's large employers provide good worksite wellness programs that are comprehensive; however, the overwhelming majority of Davidson businesses are small businesses, which are shown to be least likely to provide comprehensive worksite wellness programs. Therefore, there is much potential to improve the health of Davidson employees and residents through a coordinated effort to improve worksite wellness in these small businesses in town.

Glossary	
Abdominal aortic aneurysm	A balloon-like swelling in the wall of the main artery in the abdomen. This weakens the artery wall and, because of the great volume of blood flowing under high pressure in the artery, it can rupture.
Acute myeloid leukemia (AML)	A quickly progressive cancer of the cells that become white blood cells, which fight infections. In AML, these cells do not mature, and there are too many of them.
Atherosclerosis	A process of progressive thickening and hardening of the walls of arteries as a result of fat deposits.
Atopic dermatitis	A common, often long-lasting skin disease in which the skin becomes extremely itchy and inflamed, causing redness, swelling, blisters, cracking, weeping, crusting, and scaling.
BMI (Body Mass Index)	An index that relates body weight to height. BMI is calculated by dividing a person's weight in kilograms by their height in meters squared. This value is used to define normal weight, overweight, and obesity. Overweight is a BMI of 27.3 or higher for women and 27.8 or higher for men; obesity if a BMI of 30 or higher for women and men. Note: Some very muscular people may have a high BMI without undue health risks.
Cardiovascular disease	Disease affecting the heart or blood vessels, often related to atherosclerosis. Can result in a heart attack and/or stroke.
Cholesterol	Cholesterol is a substance the body needs. The liver produces 80% of the body's cholesterol, and the rest comes from dietary sources. When too much cholesterol is present in the body, it can build up in deposits called plaque along the inside walls of arteries, causing them to narrow (atherosclerosis). LDL cholesterol is the "bad cholesterol", and elevated levels can lead to heart disease. HLD cholesterol is the "good cholesterol"; it is best to have a high HDL to LDL ratio for protection against heart disease.
Conduct disorder	A behavioral and emotional disorder in children and teens. Symptoms include aggressive, destructive, and/or deceitful behavior and violation of rules.

GGT (gamma-glutamyl transpeptidase)	An enzyme located in the liver. GGT levels are monitored because elevated levels can indicate liver disease, heart failure, diabetes, or pancreatitis.
Heart disease	See cardiovascular disease.
Hypertension	Also known as high blood pressure. High blood pressure increases the risk of developing heart disease, kidney disease, atherosclerosis, eye damage, and stroke.
Necrotizing enterocolitis	A disease causing the tissue in the intestine of a baby to begin to die off. This can cause inflammation, or in rare cases, a hole in the intestine, allowing waste to pass through the intestine into the baby's bloodstream or abdominal cavity. This can lead to a life-threatening infection.
Osteoporosis	A condition characterized by a decrease in bone density, which can lead to fractures.
Oxytocin	A hormone released during and after childbirth, that has many roles, including facilitating lactation, reducing anxiety, and promoting bonding between mother and child.
Positive affect	Those with high levels of positive affectivity are typically enthusiastic, energetic, and confident. Those with low levels are characterized as being sad, lethargic, or distressed.
Pulmonary conditions	Diseases of the lungs. Can include asthma, allergies, chronic obstructive pulmonary disease (COPD), bronchitis, emphysema, and cystic fibrosis.
Self-efficacy	The belief in one's own ability to complete tasks or reach goals.
Social capital	The institutions, relationships, and norms that shape the quality and quantity of a society's social interactions.
Social cohesion	The willingness of members of a society to cooperate with each other in order to survive and prosper.
Smoking cessation	The process of discontinuing tobacco smoking.

Triglyceride	The most common type of fat that people digest, found in vegetable oils and animal fats. Elevated triglyceride levels are a risk factor for atherosclerosis, which may lead to heart attack, stroke, fatty liver disease, and pancreatitis.
Type 1 Diabetes	The body's immune system destroys cells that release insulin. Without insulin, cells cannot absorb sugar to produce energy. Type 1 only accounts for 5-10% of those that have diabetes and cannot be prevented. Diabetes can lead to heart disease, stroke, amputations, kidney failure, and/or blindness.
Type 2 Diabetes	Accounts for the majority of people who have diabetes. The body is not able to use insulin correctly, called insulin resistance. Eventually, the pancreas makes less insulin, causing insulin deficiency. Type 2 diabetes can be prevented with healthy behaviors. Diabetes can lead to heart disease, stroke, amputations, kidney failure, and/or blindness.
Waist circumference	The size of one's waist is a risk factor for type 2 diabetes, high blood pressure, high cholesterol, and heart disease. This number should be no more than 40 inches for men and 35 for women.

References

- Aldana, S. (2001). Financial impact of health promotion programs: A comprehensive review of the literature. *American Journal of Health Promotion*, *15*, 296-320.
- Anxiety and Depression Association of America (ADAA). (n.d.). *Understanding the facts: Stress*. Retrieved from http://www.adaa.org/understanding-anxiety/related-illnesses/stress
- Baicker, K., Cutler, C., & Song, Z. (2010). Workplace wellness programs can generate savings. *Health Affairs*, *29*(2), 304-311.
- Busch, V., Manders, L. A., de Leeuw, J. R. J. (2013). Screen time associated with health behaviors and outcomes in adolescents. *American Journal of Health Behavior*, *37*(6), 819-830.
- Casciotti, D. (2012). *Pets and health: The impact of companion animals*. Retrieved from http://center4research.org/healthy-living-prevention/pets-and-health-the-impact-of-companion-animals/
- Centers for Disease Control and Prevention (CDC). (1990). Health benefits of smoking cessation. *Morbidity and Mortality Weekly Report, 39*(38), 653.
- CDC. (2009). *Chronic diseases: The power to prevent, the call to control, at-a-glance 2009*. Retrieved from http://www.cdc.gov/chronicdisease/resources/publications/aag/chronic.htm
- CDC. (2010). *Health care: See why being insured matters*. Retrieved from http://www.cdc.gov/features/vitalsigns/HealthcareAccess/
- CDC. (2011a). *Physical activity and health*. Retrieved from http://www.cdc.gov/physicalactivity/everyone/health/
- CDC. (2011b). Smoking & tobacco use: Benefits of quitting. Retrieved from http://www.cdc.gov/tobacco/quit_smoking/how_to_quit/you_can_quit/benefits/
- CDC. (2013). Sleep and sleep disorders. Retrieved from http://www.cdc.gov/sleep/
- CDC. (2014a). *Adolescent and school health: Nutrition facts*. Retrieved from http://www.cdc.gov/healthyyouth/nutrition/facts.htm
- CDC. (2014b). Family health: Five minutes or less for weekly health tip: Choose breastfeeding. Retrieved from http://www.cdc.gov/Family/minutes/tips/breastfeeding/index.htm
- CDC. (2014c). *Nutrition resources for health professionals*. Retrieved from http://www.cdc.gov/nutrition/professionals/
- Chapman, L. (2003). Meta-evaluation of worksite health promotion economic return studies. *Art of Health Promotion Newsletter*, *6*(6), 1-10.
- Chau, J. Y., Grunseit, A., Midthjell, K., Holmen, J., & Holmen, T. L. (2014). Cross-sectional associations of total sitting and leisure screen time with cardiometabolic risk in adults. Results from the HUNT Study, Norway. *Journal of Science and Medicine in Sport*, 17(1), 78-84.

- Choi, L. (2009). Financial stress and its physical effects on individuals and communities. Community Development Report, Federal Reserve Bank of San Francisco. Retrieved from http://www.frbsf.org/community-development/files/choi.pdf
- Cohen, S. (2004). Social relationships and health. American Psychologist, 59(8), 676-684.
- Davies, C. A., Vandelanotte, C., Duncan, M. J., van Uffelen, J. G. Z. (2012). Associations of physical activity and screen-time on health related quality of life in adults. *Preventive Medicine*, *55*(1), 46-49.
- DeVol, R. & Bedroussian, A. (2007). An unhealthy America: The economic burden of chronic disease—

 Charting a new course to save lives and increase productivity and economic growth. The Milken Institute. Retrieved from

 http://www.milkeninstitute.org/publications/publications.TAF?function=detail&ID=38801018&c

 at=
- Edington, D. W. & Schultz, A. B. (2008). The total value of health: A review of literature. *International Journal of Workplace Health Management*, 1(1), 8-19.
- Frederick County Chamber of Commerce Major Employer Group. (2012). *Worksite wellness toolkit*.

 Retrieved from

 http://www.frederickcountymd.gov/documents/19/1207/Chamber%20Workplace%20Wellness
 %20Toolkit%20FINAL%209%2019%2012 201210271003527161.pdf
- Hawkins, C. (2013). *The importance of senior dental care*. Retrieved from http://www.seniorliving.org/healthcare/senior-dental-care/
- Health Advocate, Inc. (2009). *Stress in the Workplace: Meeting the Challenge*. Retrieved from http://www.healthadvocate.com/downloads/webinars/stress-workplace.pdf
- Hebert, K. A. (2012). Health impact assessments in North Carolina: Promoting public health through informed decisions. *North Carolina Medical Journal*, *73*(4), 297-300.
- Hoffman, C., & Schwartz, K. (2008). Eroding access among nonelderly U.S. adults with chronic conditions: Ten years of change. *Health Affairs*, *27*(5), w340-348.
- Humana. (2014). *Tips for oral hygiene*. Retrieved from http://www.humanaonedental.com/dental-health-articles/tips-for-oral-hygiene.asp
- Kaiser Family Foundation. (2014). State Health Facts. Retrieved from http://kff.org/statedata/
- Linnan, L., Bowling, M., Childress, J., Lindsay, G., Blakey, D., Pronk, S., Wieker, S., & Royall, P. (2008). Results of the 2004 National Worksite Health Promotion Survey. *American Journal of Public Health*, *98*(9), 1503-9.
- McNicholas, J., Gilbey, A., Rennie, A., Ahmedzai, S., Dono, J., & Ormerod, E. (2005). Pet ownership and human health: A brief review of evidence and issues. *BMJ*, 331(7527), 1252-1254.
- Mecklenburg County Health Department. (2013). 2013 Community Health Assessment.
- Neville, B. H., Merrill, R. M., & Kumpfer, K. L. (2011). Longitudinal outcomes of a comprehensive, incentivized worksite wellness program. *Evaluation and the Health Professions*, *34*(1), 103-123.

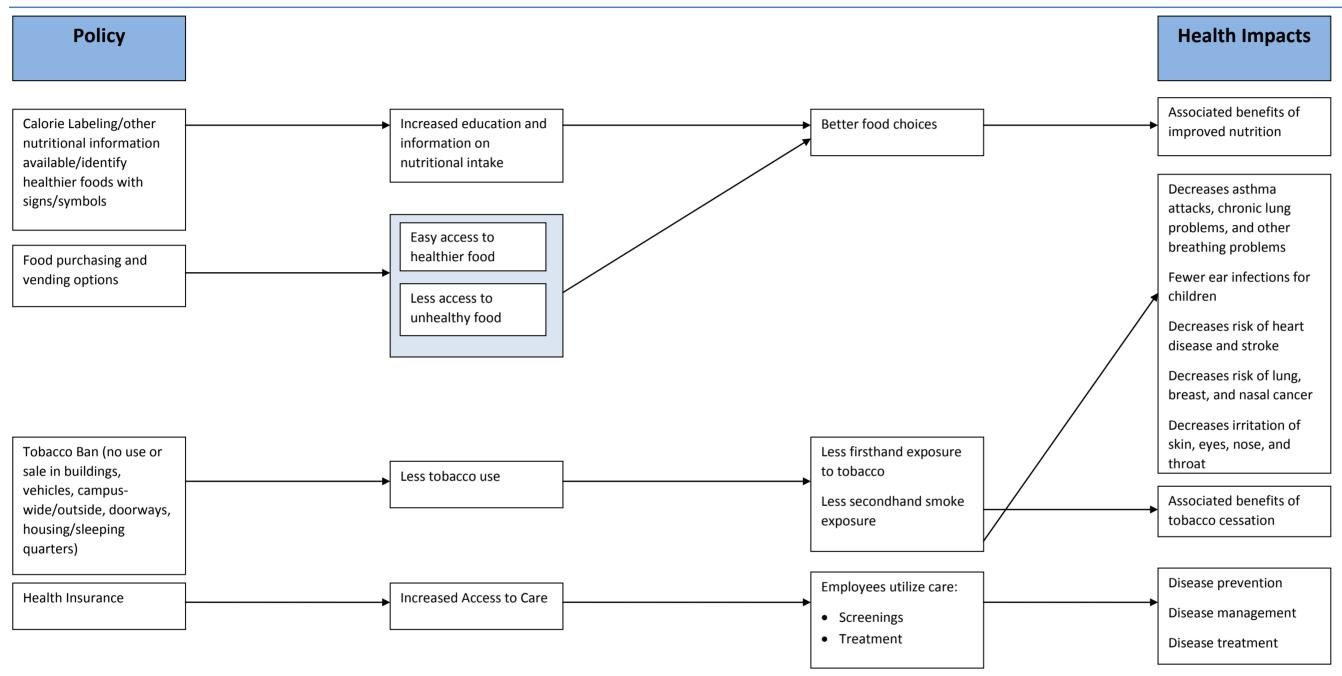
- National Institute of Mental Health (NIMH). (n.d.). *Fact sheet on stress*. Retrieved from http://www.nimh.nih.gov/health/publications/stress/index.shtml
- National Research Council of the National Academies. *Improving health in the United States: The role of health impact assessment*. Washington, DC: National Academies Press; 2011:46. Free PDF available at: http://www.nap.edu/openbook.php?record_id=13229.
- Pelletier, K. R. (2011). A review and analysis of the clinical and cost-effectiveness studies of comprehensive health promotion and disease management programs at the worksite. *Journal of occupational and environmental medicine*, *53*(11), 1310-1331.
- PricewaterhouseCoopers Health Research Institute (2010). *The price of excess: Identifying waste in healthcare spending*. Retrieved from http://www.pwc.com/us/en/healthcare/publications/the-price-of-excess.jhtml
- Pronk, N. P., Katz, A. S., Lowry, M., & Payfer, J. R. (2012). Reducing occupational sitting time and improving worker health: The Take-a-stand project. *Preventing Chronic Disease*, *9*, E154.
- RAND Health. (2013). Workplace wellness programs study: Final report. Retrieved from http://www.rand.org/content/dam/rand/pubs/research_reports/RR200/RR254/RAND_RR254.s um.pdf
- Robert Wood Johnson Foundation. (2008). *Work Matters for Health*. Retrieved from http://www.commissiononhealth.org/PDF/0e8ca13d-6fb8-451d-bac8-7d15343aacff/Issue%20Brief%204%20Dec%2008%20-%20Work%20and%20Health.pdf
- The Society of Practitioners of Health Impact Assessment (SOPHIA), Mental Health in HIA Working Group. (2013). *Mental health definitions for health impact assessment*.
- Todman, L., Taylor, J. S., McDowell, T., Driscoll, M., Cooper, D., & Kim, E. (2013). *U.S. Equal employment opportunity commission policy guidance: A mental health impact assessment*. Retrieved from http://www.adler.edu/resources/content/4/5/documents/Adler_ISE_MHIA_130328.pdf
- Town of Davidson. (2014). *Explore Davidson, NC: Business*. Retrieved from http://www.exploredavidsonnc.com/business/
- Umberson, D., & Montez, J. K. (2011). Social relationships and health: A flashpoint for health policy. *Journal of Health and Social Behavior, 51*(Suppl), S54-S66.
- U.S. Census Bureau. (2014). *Davidson (town), North Carolina*. State and County QuickFacts. Retrieved from http://quickfacts.census.gov/qfd/states/37/3716400.html
- U.S. Census Bureau. (2012). Selected Economic Characteristics: Davidson (town), North Carolina.

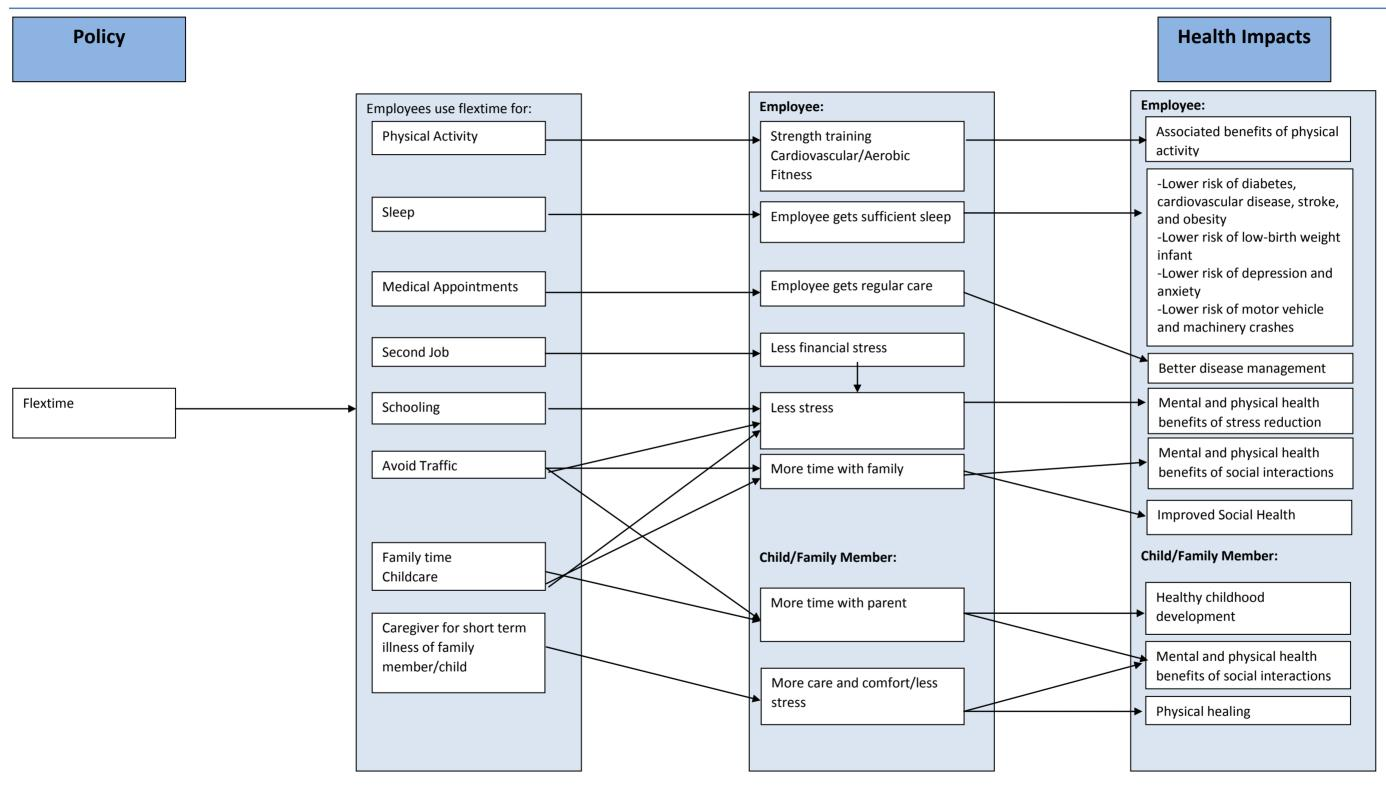
 Retrieved from

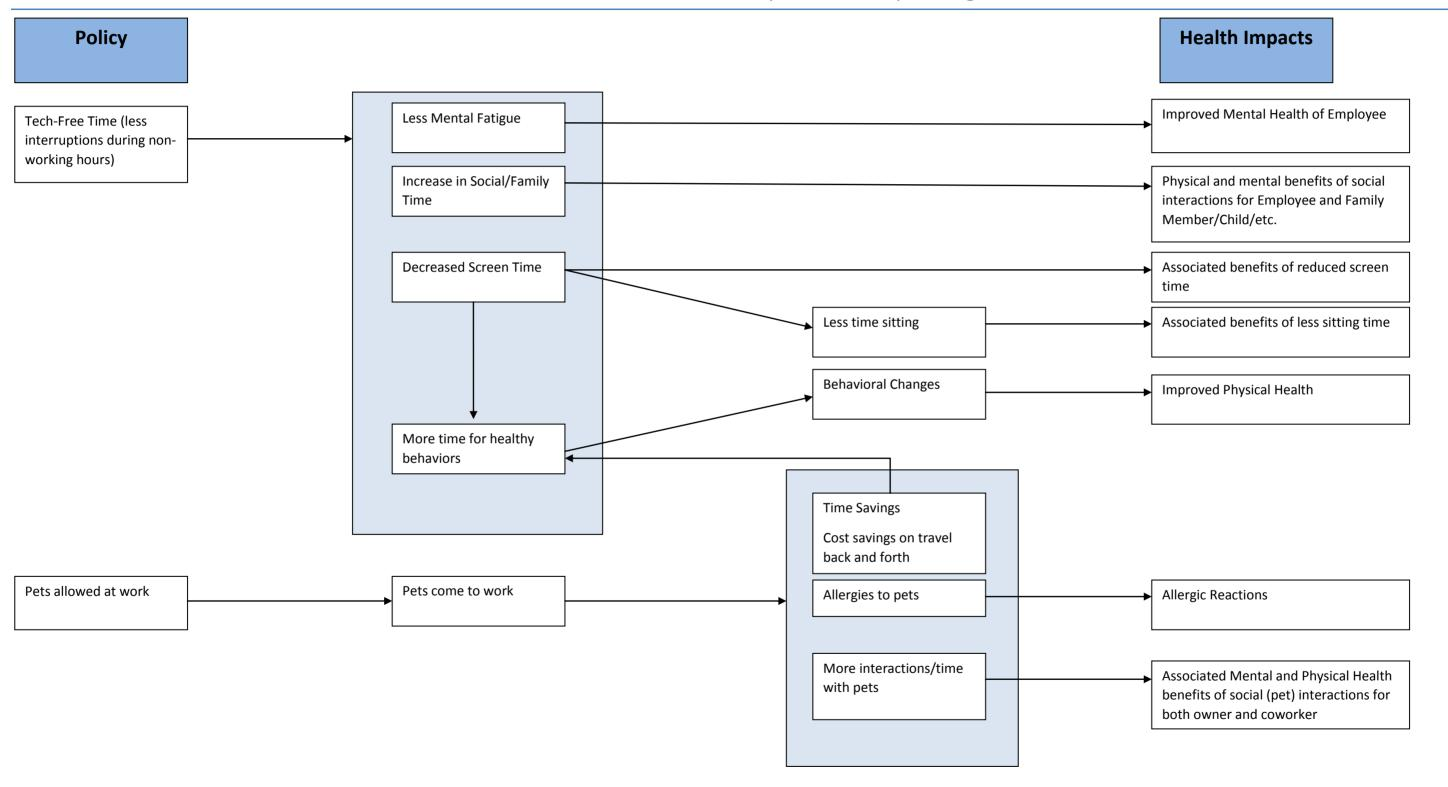
 http://factfinder2.census.gov/faces/tableservices/jsf/pages/productview.xhtml?src=bkmk
- U.S. Department of Health and Human Services (USDHHS). (2006). The health consequences of involuntary exposure to tobacco smoke: A report of the Surgeon General. Secondhand smoke what it means to you. Retrieved from http://www.surgeongeneral.gov/library/reports/secondhandsmoke/secondhandsmoke.pdf

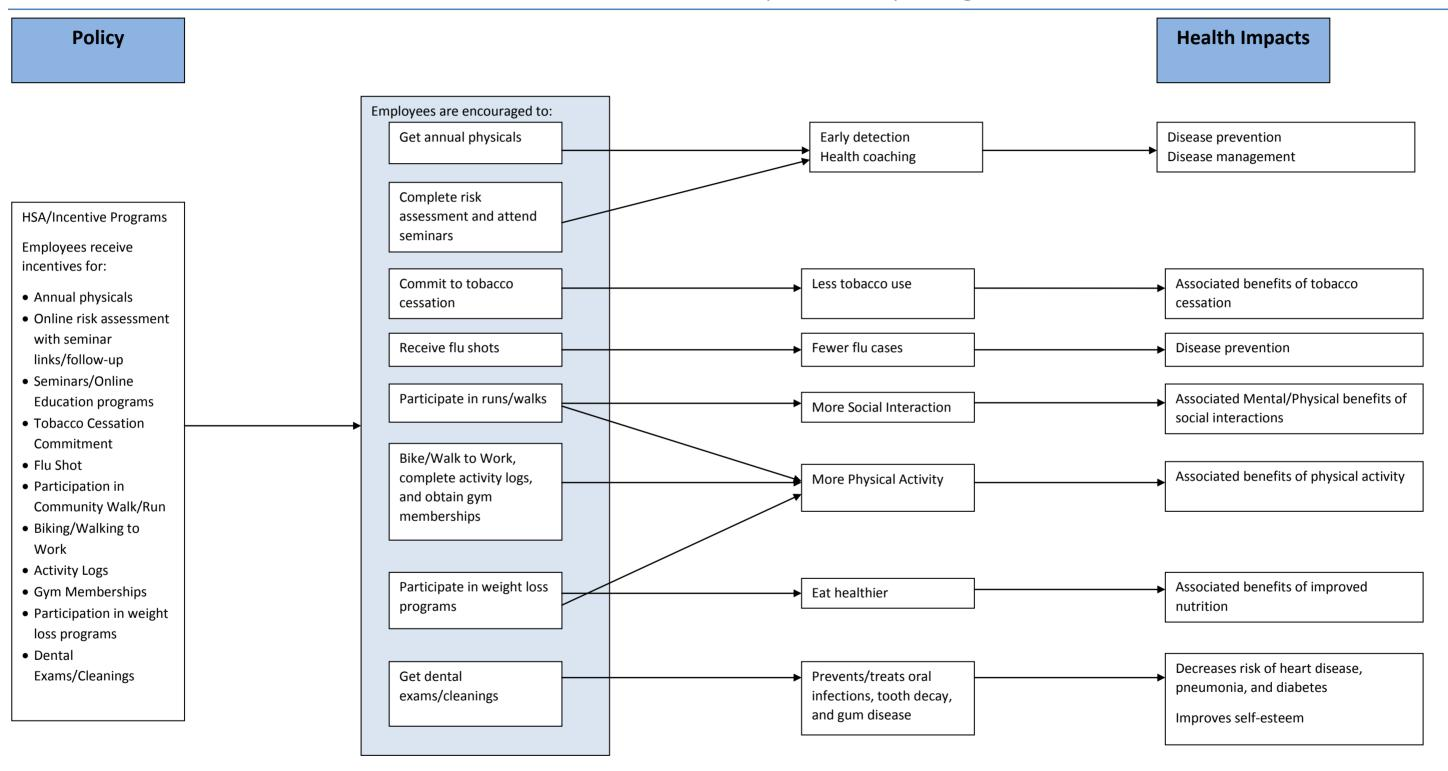
USDHHS Office on Women's Health. (2011). *Breastfeeding: Why breastfeeding is important*. Retrieved from http://www.womenshealth.gov/breastfeeding/why-breastfeeding-is-important/

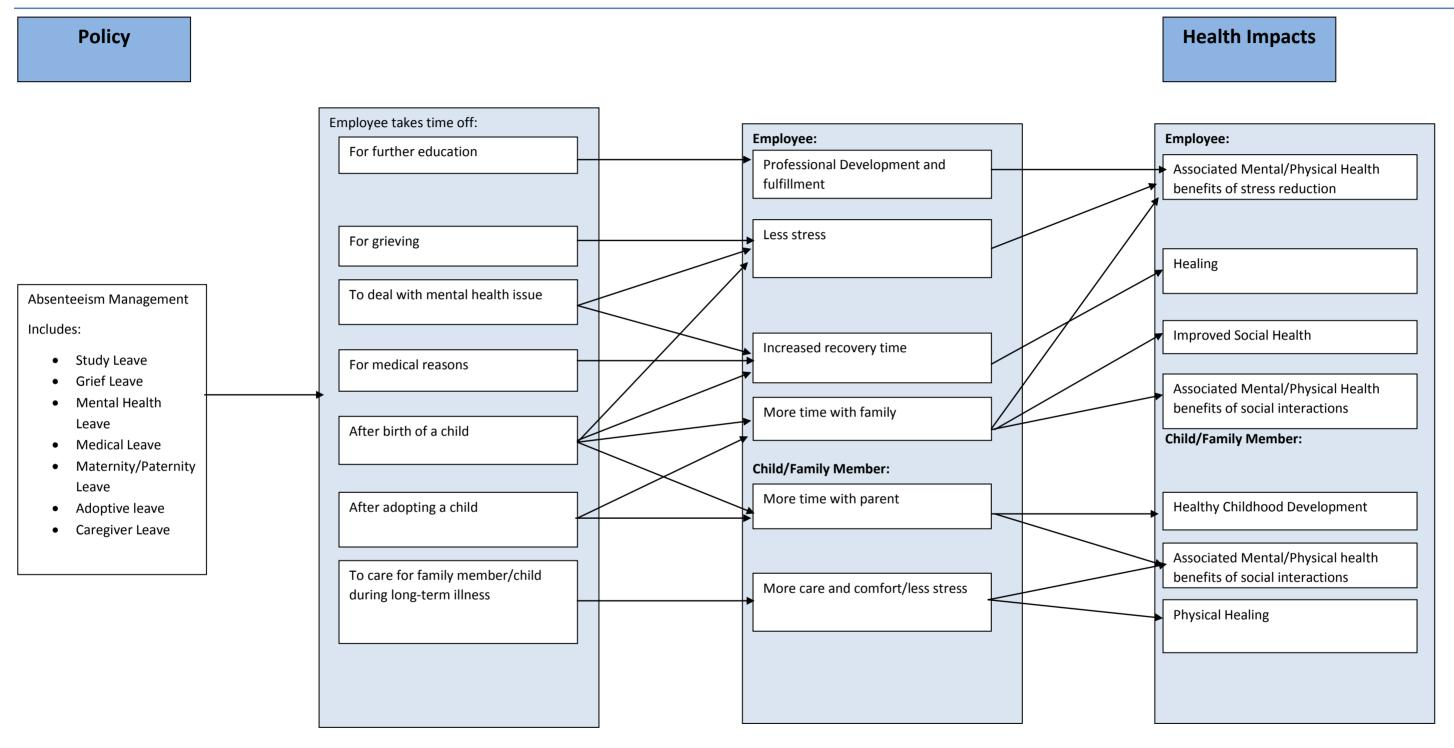
Appendix A: Worksite Wellness Policy Pathway Diagram

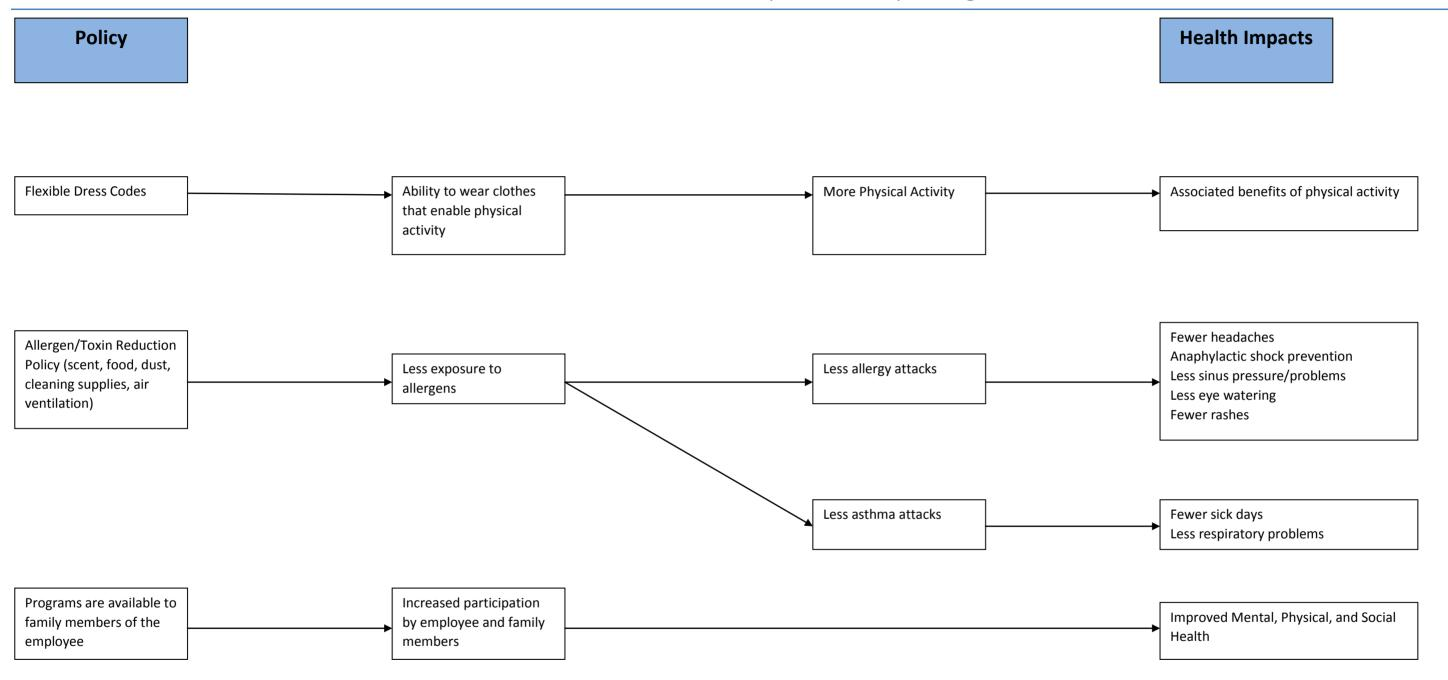




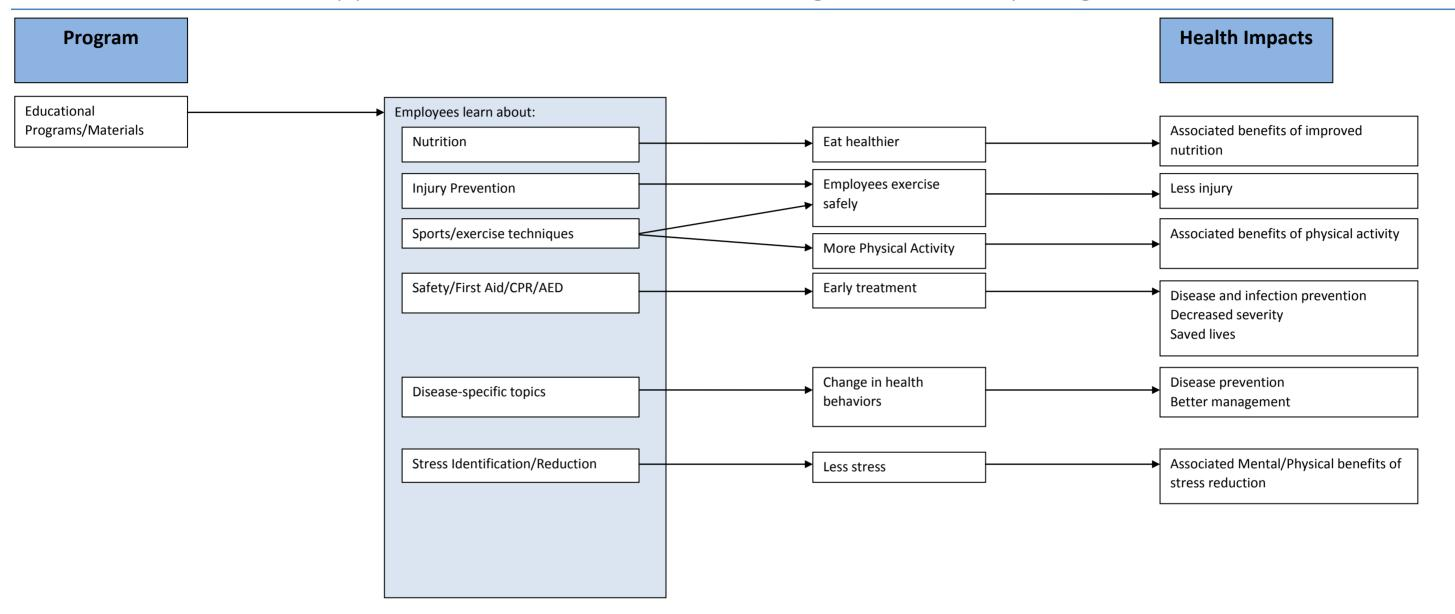




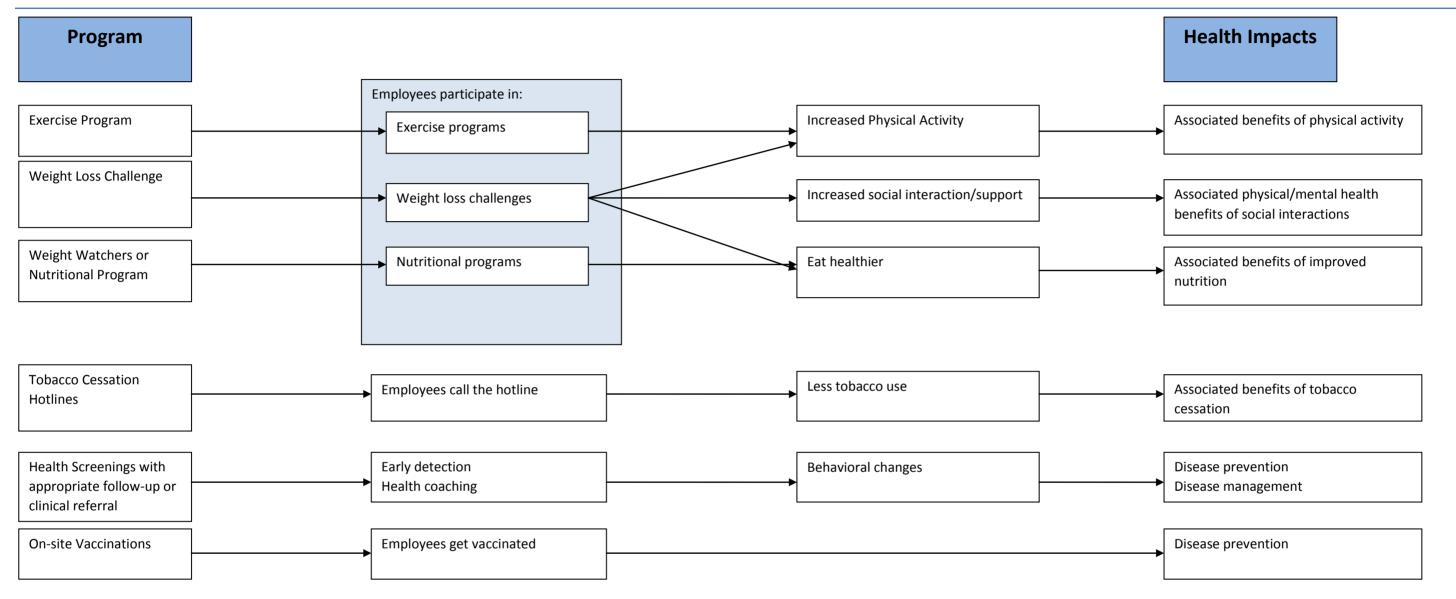




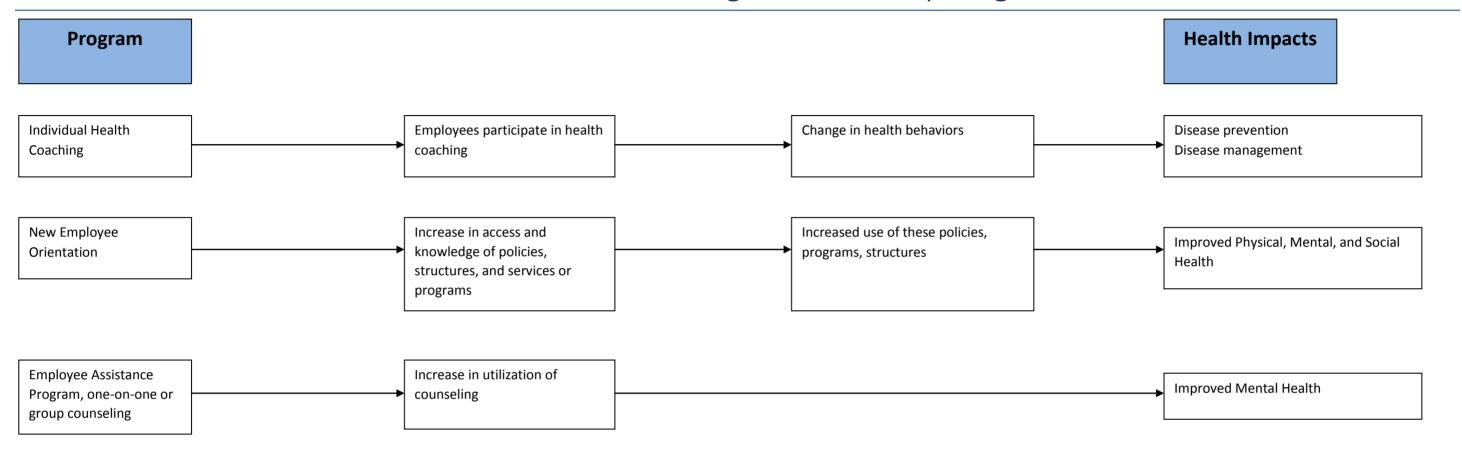
Appendix B: Worksite Wellness Programs Pathway Diagram



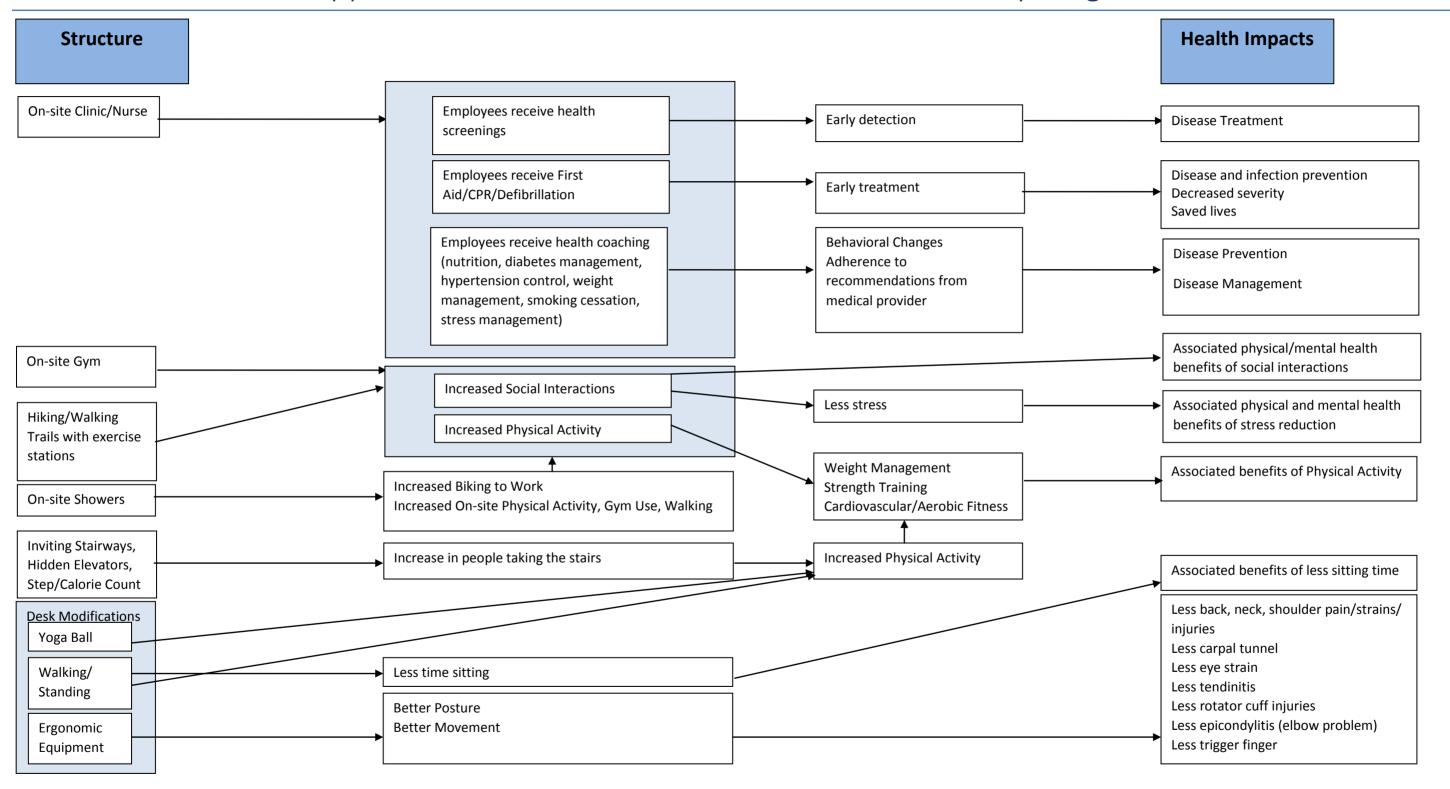
Worksite Wellness Programs Pathway Diagram



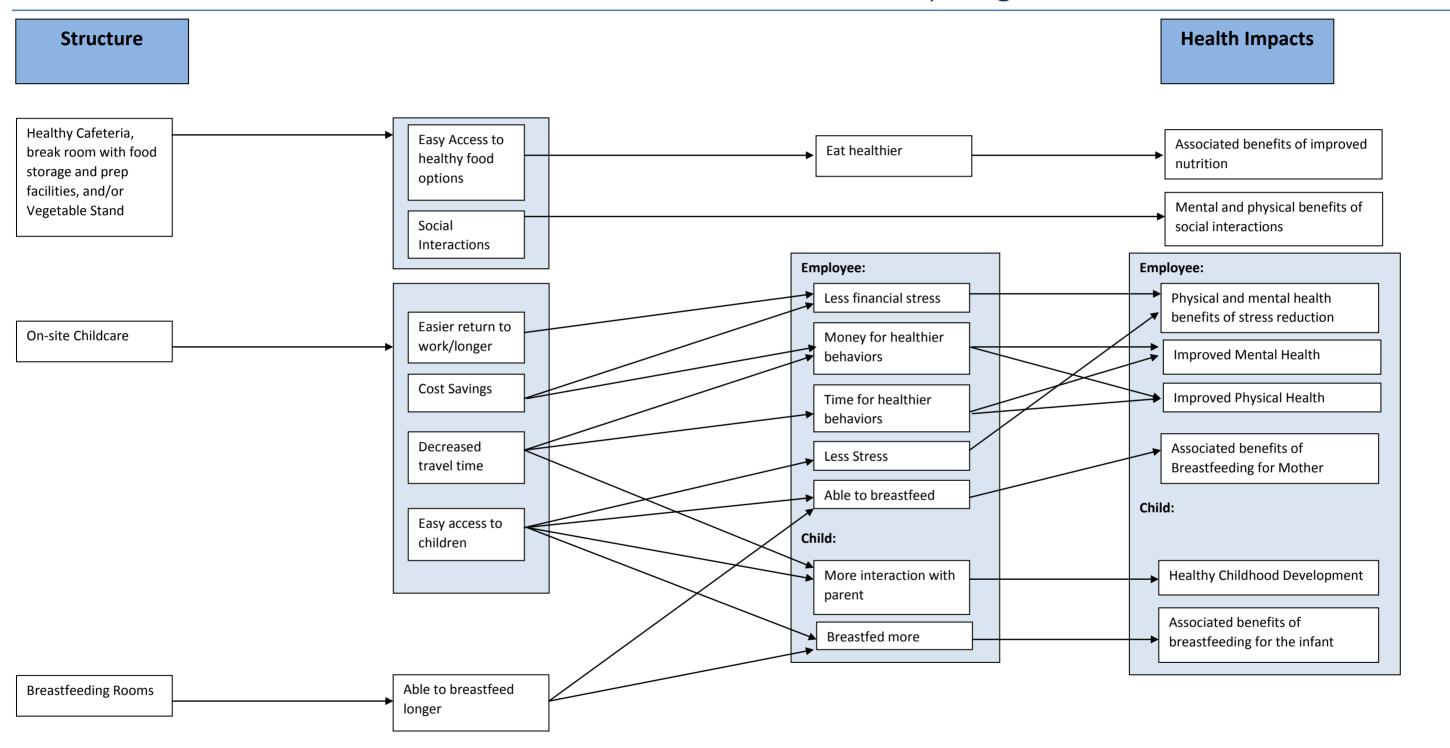
Worksite Wellness Programs Pathway Diagram



Appendix C: Worksite Wellness Structures Pathway Diagram



Worksite Wellness Structures Pathway Diagram



Appendix D: Pre-interview Questionnaire for Employers

This questionnaire was sent to our interviewees at each business prior to our interview with them to get contact information, basic information about the business, and demographic information about their employees. The questionnaire was sent through SurveyMonkey.

Pre-Interview Questionnaire

Thank you for your willingness to collaborate with the Town of Davidson in our effort to promote worksite wellness. As one of Davidson's largest employers, your input is important for this process. Feel free to answer any or all of the following questions prior to our interview. We look forward to working with you more!

1.	Contact Information						
	Name:						
	Job Title:						
	Address:						
	Telephone number:						
	Email address:						
2.	Your Organization's Business Type						
	☐ For-profit						
	□ Nonprofit						
	☐ Government						
	□ Other						
3.	Your Organization's Industry Type						
	☐ Agriculture, Forestry, Fishing, and Hunting						
	☐ Mining, Quarrying, and Oil and Gas Extraction						
	☐ Retail/Wholesale Trade						
	☐ Accommodation & Food Services						
	☐ Professional, Scientific, & Technical Services						
	☐ Transportation, Warehousing, & Utilities						
	☐ Health Care & Social Assistance						
	☐ Real Estate & Rental & Leasing						
	☐ Finance and Insurance						

		Informa	ation
		Constru	uction
		Educati	ional Services
		Manufa	acturing
		Admini	strative & Support & Waste Management & Remediation Services
		Arts, Er	ntertainment, and Recreation
		Public A	Administration
		Other S	Services
4.	Employ	vee Char	acteristics
	a.	Numbe	er of employees:
	b.	Sex	
		i.	% Male:
		ii.	% Female:
	c.	Age Gr	·
			% <18
			%18-34
			%35-44
			%45-64
		٧.	% ≥ 65
	d.	Averag	e Age:
	e.	Racial/	ethnic Group
		i.	% Non-Hispanic White:
		ii.	& Non-Hispanic Black/African American:
		iii.	
		iv.	% Asian/Asian American:
		٧.	% American Indian/Alaska Native:
		vi.	% Native Hawaiian/Pacific Islander:
		vii.	% Other:
	f.	Work S	tatus
		i.	% Full-time:
		ii.	% Part-time:
		iii	% Temporary:

	g.	Job Type
		i. % Salaried:
		ii. % Hourly:
	h.	% Who are Davidson residents:
		# Who are Davidson residents:
	i.	Education Level
		i. % Less than high school:
		ii. % High school graduate/GED:
		iii. % Some college/technical school:
		iv. % College graduate:
		v. % Post-graduate/advanced degree:
5.	Please	check all of the benefit options offered by your organization:
		Health Insurance
		Dental Insurance
		Vision Insurance
		Disability
		Work at home/Telecommuting
		Sick Leave/Well Days Off
		Leave of Absence
		Compensatory Time Off
		Vacation
		Flex Time
		Retirement/Investment Plan
		Maternal/Paternal Leave
		Family Leave
		Tuition Reimbursement
		Job Sharing
		Employee Assistance Program (EAP)
		Dependent Care Flexible Spending Accounts
		Child Care
		Life Insurance
		Health Promotion Program Prepayment or Reimbursement
		Other, please specify:

HEALTH IMPACT ASSESSMENT: Worksite Wellness in Davidson, NC

	oes your worksite have a person responsible for providing, supervising, or coordinating health omotion or wellness program delivery?
	□ Yes
	□ No
W	hat is the name of this person?
Survey adapt	ted from CDC Wellness Scorecard.

Appendix E: Employer Interview Questions

These questions were used by Davidson Design for Life staff during the interview with the employers. In the case that the employer could not meet in person, this survey was sent to them electronically.

Interview Questions for Employers

Instructions: To be used as a general outline for interview with employers by Davidson Design for Life staff.

Worksite Wellness Program-General

1.	Elemen	ts of worksite health promotion programs offered at your organization (check all that
	apply):	
		Health education (e.g., skills development and behavior change classes; awareness
		building brochures, posters)
		Please check all topics that apply:
		☐ Nutrition and/or weight management
		☐ Physical fitness and/or exercise
		☐ Smoking cessation
		☐ Stress management
		☐ Ergonomics
		☐ Other, please specify
		Links to related employee services (e.g., referral to employee assistance programs [EAPs])
		Supportive physical and social environment for health improvement (e.g., tobacco-free policies, subsidized gym memberships)
		Integration of health promotion into your organization's culture (e.g., health promotion being a part of business' mission statement)
		Employee screenings with adequate treatment and follow up (e.g., Health Risk Assessments (HRAs) and biometric screenings)
		Please check all that apply.
		☐ Health risk assessment
		☐ Blood pressure
		☐ Cholesterol
		☐ Physical fitness tests
		\square Body fat or body weight
		☐ Physical exam
		☐ Diet/nutrition evaluation
		☐ Blood sugar
		Other, please specify:

2.	Does your worksite have a	wellness committee?
	□ Yes	\square No
	If yes, does it have a budge	t?
	□ Yes	□ No
3.	•	policy to make healthy food options, such as low-fat snacks, fresh uice, available to employees:
	Please check all tha	• •
		In vending machines?
		In cafeteria?
		In the coffee shop?
		During employee meetings?
		During other company functions?
		Other, please specify
5.	activity)? — Yes Is there any exercise fitness	☐ No s facility available to employees at the worksite?
	□ Yes	\square No
	If yes, please check	any or all of the following facilities available:
		Indoor gym
		Indoor courts
		Outdoor courts
		Showers, Changing Areas, and/or Lockers
		Indoor track or walking path
		Outdoor track or walking path
		Other, please specify:
6.	Does your worksite have a employees discounted or so	corporate agreement with health clubs or gyms to offer the ubsidized memberships?
	□ Yes	□ No
7.	Does your worksite promot stairways, signage, etc.)?	te or encourage the use of stairs at your worksite (i.e. prominent
	☐ Yes	□ No
8.		e employees with pedometers?
	□ Yes	□ No

9.	Does y	our worksite have a written policy a	about smoking or tobacco use at the worksite?
		Yes	□ No
		If yes, does your workplace ha	ave a written policy about disciplinary measures
		(warnings, fines, etc.) for police	cy violation?
		□ Yes	□ No
10.	Please buildin		our workplace (including vehicles, outdoor areas, and
		There is a partial ban (designated	areas for smoking in the building)
		Smoking is allowed on the ground	s, but not in the building
		There is a total ban on smoking th	roughout the premises
11.	Please	check the rules about other tobaco	co use (i.e. snuff, chew, e-cigarettes) at your workplace
	(includ	ing vehicles, outdoor areas, and bu	ildings):
		There is a partial ban (designated	areas for tobacco use in the building)
		Tobacco is allowed on the ground	s, but not in the building
		There is a total ban on tobacco th	roughout the premises
12.	Do the	employees have the opportunity to	purchase tobacco products at the worksite?
		Yes	□ No
13.	Does y	our organization provide subsidized	d/free tobacco cessation counseling?
		Yes	□ No
14.	Please	check all of the following practices	or policies your worksite has to reduce stress at the
	workpl	ace:	
		None	
		An employee assistance program	(EAP)
		A formal employee grievance pro-	cedure
		Management training on stress re	lated issues (performance review, communication)
		Organized social events open to a	II employees
		A break room/lounge for employed	ees, not including the cafeteria or lunchroom
		"Well Days" off for employees	
		Other, please specify:	
15.	Does y	our organization ensure all worksta	tions are ergonomically sound?
		Yes	□ No
16.	Does y	our organization monitor heating, I	ighting, and ventilation?
		Yes	□ No
17.	Does y	our organization encourage stretch	and fitness breaks throughout the day?
		Yes	□ No

18.	Do you evaluat	te your employee welln	iess program?	
	□ Yes			No
	0	If so, how often?		
	0	If so, what do you me	asure?	
19.	Do you have a	ny success stories from	your employee wellness p	program you'd like to share?
	□ Yes			No
		If yes, please elabora	te:	
20.	•	sted in receiving a copy	of our report when we co	omplete the Health Impact
	Assessment?			
	☐ Yes			No
21.	How can the To	own of Davidson help y	ou start/implement works	site wellness?
22.	If the Town we collaborating in	•	rate Challenge, would you	be interested in participating or
23.		sted in collaborating mo	ore with the Town of Davi	dson in the future to increase the
	□ Yes			No

Survey adapted from: "Healthy Workforce 2010: An Essential Health Promotion Sourcebook for Employers, Large and Small", CDC Wellness Scorecard, and WELCOA Culture of Wellness

Appendix F: Survey for Employees

This survey was sent to employees at the businesses where we interviewed the employer. It was sent via SurveyMonkey.

Survey Questions for Employees

Thank you for participating in the Town of Davidson's survey regarding worksite wellness in Davidson. This is part of a Health Impact Assessment to provide recommendations for promoting worksite wellness among the Town's employers.

Feel free to answer any or all of the following questions. The survey should take approximately 10-15 minutes to complete. All answers will be kept confidential.

Your Interest in Worksite Wellness:

1.	What comp	pany do you work for?		
		Ingersoll Rand		
		MSC		
		Davidson College		
		CHS Behavioral Health Clinic		
		Other, please specify:		_
2.	How do yo	u like to learn about health and lifestyle informat	ion?	(Select all that apply).
		One-on-one counseling		Contests and incentive programs
		Phone counseling		Employee Assistance Programs
		Health screenings (i.e. Blood		Videos/DVDs
		pressure)		CDs
		Health fairs		Books/Materials/Pamphlets
		On-site workshops/seminars		Self-directed programs
		Online programs		Physician
		Group support/Discussion groups		
3.	How would	I you prefer to receive information about worksit	e we	llness programs?
		A dedicated bulletin board		In a flyer distributed with
		Written materials (newsletters,		paychecks
		flyers, memos)		In the internet/intranet
	П	Weekly emails		Discussion at staff meetings
		recally chians		Other, please specify:

4. Please rank how interested you are in receiving information about the health topics below. Circle a number 1-5, 1 indicating not interested and 5 indicating very interested.

Health care Topics	Not interested	Neut	ral	Very Interested	
Understanding health insurance	1	2 3	4	5	
Questions for your doctor	1	2 3	4	5	
Preventive dentistry	1	2 3	4	5	

Healthy Lifestyle	Not interested		Neutral		Very Interested
Controlling high blood pressure	1	2	3	4	5
Weight management techniques	1	2	3	4	5
Starting a walking/exercise routine	1	2	3	4	5
Recreational safety	1	2	3	4	5
Nutritious cooking tips	1	2	3	4	5
Smoking reduction/cessation tips	1	2	3	4	5

Disease/condition-specific Topics	Not interested		Neutral		Very Interested
Heart disease prevention	1	2	3	4	5
Diabetes management	1	2	3	4	5
Cancer detection and prevention	1	2	3	4	5
Asthma management	1	2	3	4	5
Carpal tunnel disorders	1	2	3	4	5
Arthritis	1	2	3	4	5
Back care/injury prevention	1	2	3	4	5
Foot care	1	2	3	4	5
Osteoporosis	1	2	3	4	5
Sleep disorders	1	2	3	4	5
Allergies	1	2	3	4	5
Cold/Flu prevention and treatment	1	2	3	4	5
Headache prevention and treatment	1	2	3	4	5
Sexually transmitted diseases	1	2	3	4	5

Neutral

Very Interested

☐ Health and wellness information provided on the internet

	Overall wellness	Not interested		Neutrai	٧	very interested	
	Stress reduction tips	1	2	3	4	5	
	Men's heath	1	2	3	4	5	
	Women's health	1	2	3	4	5	
	Mental health	1	2	3	4	5	
	Work/Life balance	1	2	3	4	5	
	Substance abuse	1	2	3	4	5	
	Spiritual wellness	1	2	3	4	5	
	Eldercare issues	1	2	3	4	5	
	Parenting tips	1	2	3	4	5	
	Personal violence protection	1	2	3	4	5	
	Health issues for shift workers	1	2	3	4	5	
	Workplace ergonomics	1	2	3	4	5	
6.	 ☐ Multi-week group programs ☐ Single session workshops ☐ Self-directed program Would you utilize vaccines (flu, tetanus, Lym 	ession workshops Group events in the community					
	□ Yes		\square No				
7.	Would you participate in any of the following offered at work? Check all that apply. Exercise classes Sports league Walking event or club Complete a personal fitness contract	g wellness activi		Smoking Worksho Parentin Monthly Fitness o	cessat op on so g skills wellne or welln	ion progra elf-esteem and suppo ess seminan ess contes	m rt group
	☐ Weight management program			Join a su	ipport g	roup	

Not interested

Overall Wellness

☐ Health risk assessment/

screening

Health fair

8.	Please indicate which screening test(s) you would participate in if offered at your worksite (your screening results will be confidential).							
		Blood pressure		Skin Analyzer (Skin Cancer)				
		Body fat		Cardiovascular (EKG)				
				Prostate Checks				
		Hearing		Mammograms				
		Glucose (blood sugar)		None. I am not interested in				
		Bone density		screenings at this time.				
		Vision						
9.	Would you buy healthy snacks at the worksite if they were available? (For example, low fat yogurt, fresh							
		zels <i>instead of</i> candy, chips, etc.		Dualachi, was ta a after				
		Definitely		Probably not too often				
10	Would you	Some of the time	ity such as stratching	Not at all				
10.	. Would you use break time for physical activity, such as stretching, yoga, or a walk, if there were a place to do so?							
		Definitely		Probably not too often				
		Some of the time		Not at all				
11.	Would you	utilize on-site exercise facility or	a subsidized gym mei	mbership, if available?				
		Yes, I would use either one.		Yes, I would use a subsidized gym				
		Yes, I would use an on-site		membership.				
		facility.		No, I would not utilize these.				
12.		sites get books, videos, recipes, a h and wellness issues. Would yo Definitely		e by employees who want to learn more ource center if available? Probably not				
	П	Maybe	П	No.				
		Maybe						
13.	Would you	support any of the following? Ch	eck all that apply.					
		 Increasing healthy food and drink options in the cafeteria and vending machines 						
	□ Dec	Decreasing unhealthy food and drink options in the cafeteria and vending machines						
	☐ Poli	licy encouraging healthy foods for catered meetings						
	☐ Poli	Policy encouraging walking meetings when applicable						
	☐ Tob	Tobacco-free workplace including all outdoor areas of the property						
	☐ Esta	Establishment of a wellness or relaxation room						
	☐ Safe	☐ Safe, accessible and inviting stairwells						
	☐ Safe	e, accessible walking routes (indo	oors or outdoors)					

14.		st 12 months, how many days have you been absent fron	n w	ork due to perso	onal illnesses o	or		
15.	In the la	st 12 months, how many times have you visited the doct	or?					
16.	In the la	st 12 months, how many times were you in the hospital a	as a	patient?				
17.	What, if	any, kind of incentives would motivate you to take bette	r ca	are of your own	wellness? Che	ck all		
	that app	ly.						
		Financial rewards (cash, gift cards,		Raffles for gifts	or financial r	ewards		
		lower cost in health insurance)		No incentive w	lo incentive would motivate me			
		Days/hours off		Other:				
		Free food at the program						
		Small gifts (T-shirts, hats, water						
		pottles)						
	apply. Inconvenient time or location Lack of time Privacy: my employer should not be involved in my personal health Confidentiality: concern about others knowing of my personal health Lack of management support or my job duties do not allow me to participate Financial costs Just not interested Other:							
Yo	ur Curren	t Health Status		Yes	No			
		ercise for at least 20 minutes 3 or more days a week.						
		gularly smoke cigarettes.						
		n more than 20 lbs. over my ideal weight.						
		oid eating too much fat. actice some type of stress management on a regular basis.						
	-	ve had my blood pressure checked in the last year.						
		ear a seat belt all the time when I am in a motor vehicle.						
		ve had a bout of low back pain in the last six months.						
		ve 3 or more alcoholic drinks every day.						
		ake an effort to eat enough fiber from whole grains, cereals	, fru	uits,				
	and	vegetables.						

Survey Adapted from: "Healthy Workforce 2010: An Essential Health Promotion Sourcebook for Employers, Large and Small", Blue Cross Blue Shield of Massachusetts, and Health Alliance Plan of Michigan

11. I eat breakfast every day.