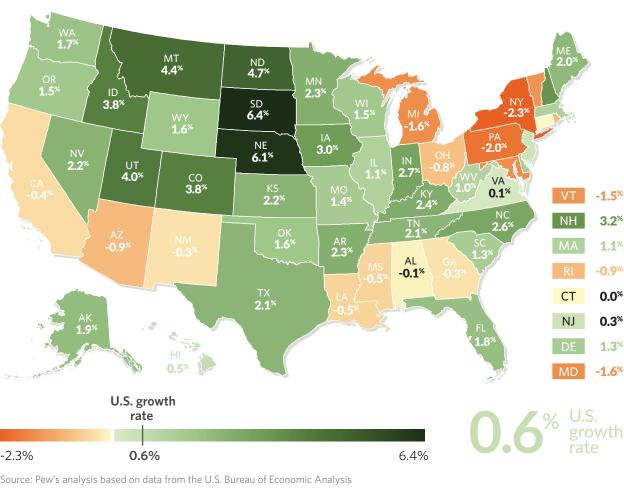
Estimated Personal Income Greater Than Prior Year in 35 States

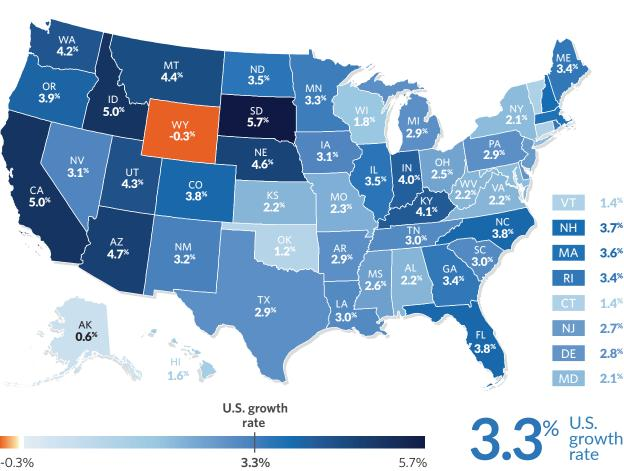
Growth rate after accounting for inflation, Q3 2020-Q3 2021



© 2022 The Pew Charitable Trusts

Total Personal Income Surpasses Pre-Pandemic Levels in 49 States

Annualized growth rate after accounting for inflation, Q4 2019-Q3 2021

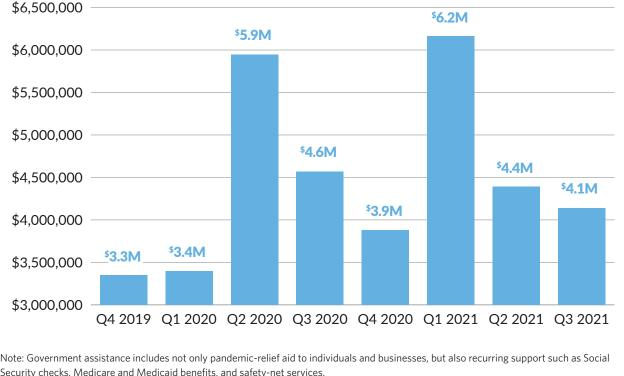


Source: Pew's analysis based on data from the U.S. Bureau of Economic Analysis

^{© 2022} The Pew Charitable Trusts

Elevated Public Assistance Wanes Appualized government support in inflation, adjusted dellars, OA 2010, O2 2021

Annualized government support in inflation-adjusted dollars, Q4 2019-Q3 2021



Source: Pew's analysis based on data from the U.S. Bureau of Economic Analysis

© 2022 The Pew Charitable Trusts