### Two Years of DACA Implementation: Learning from the Metro Experience

Audrey Singer
The Brookings Institution

The Pew Charitable Trusts
August 12, 2014

B | Metropolitan Policy Program at BROOKINGS

### Project objectives

Presenting a metropolitan-level analysis of DACA applicants will help us understand:

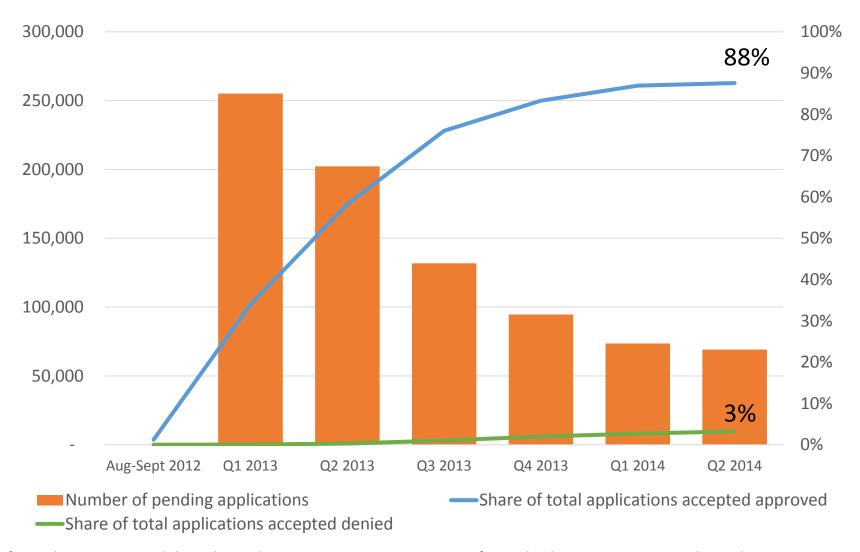
- The behavior of the potentially eligible population
- The role of non-profit advocacy, community-based organizations, and municipal actors in recruiting and assisting potential applicants
- The administrative response by USCIS

These findings offer a set of recommendations about the implementation of an additional executive action based on lessons from the DACA program

### Who are the DACA population?

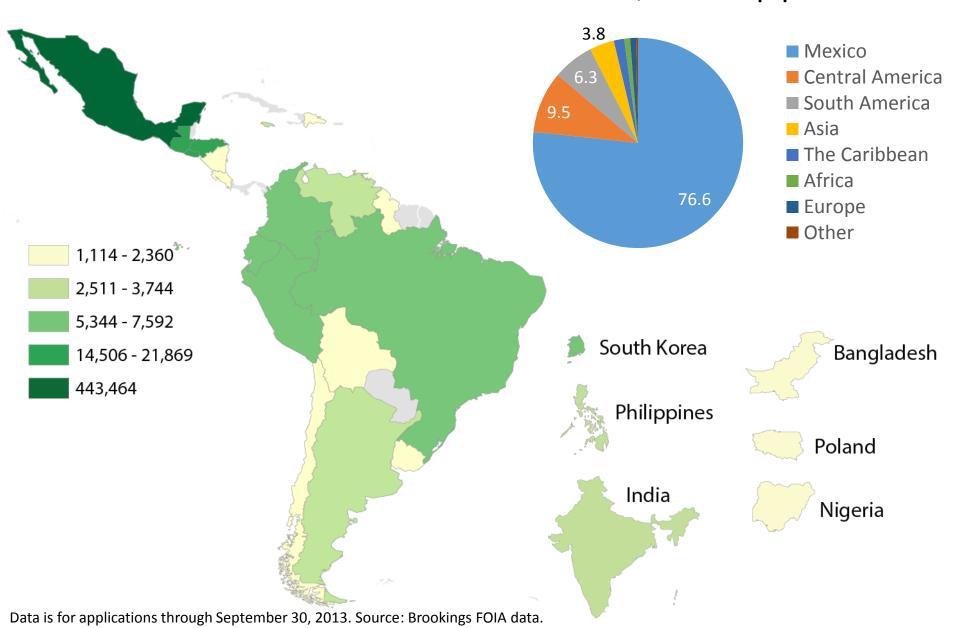
- DACA-ready [immediately eligible]
- Future eligible [will age in]
- Eligible with education [not currently enrolled in the U.S.]
- Eligible for other statuses [SIJ or U visa]

### DACA applications by quarter

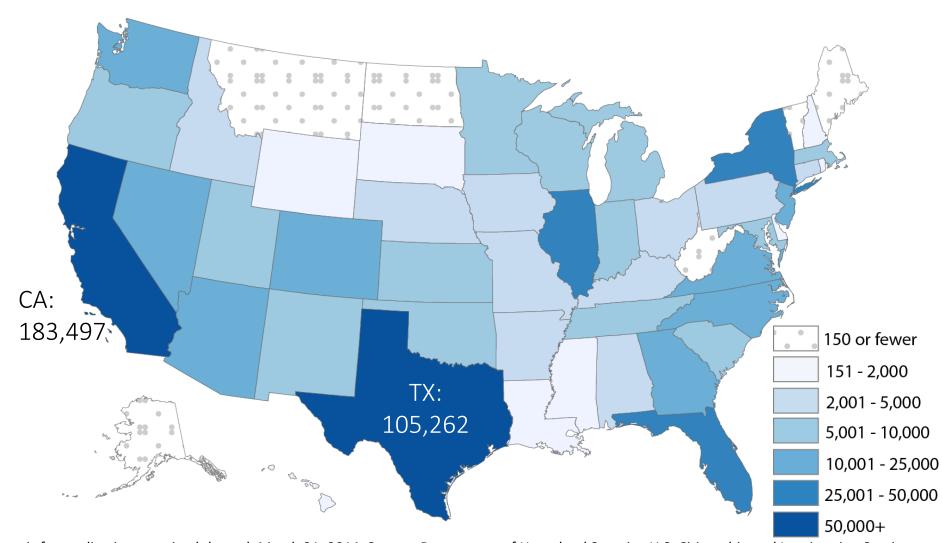


Data is for applications received through March 31, 2014. Source: Department of Homeland Security, U.S. Citizenship and Immigration Services, *Biometrics Capture System, CIS Consolidated Operational Repository (CISCOR)*, May 2014.

### At least 25 countries have over 1,000 applicants

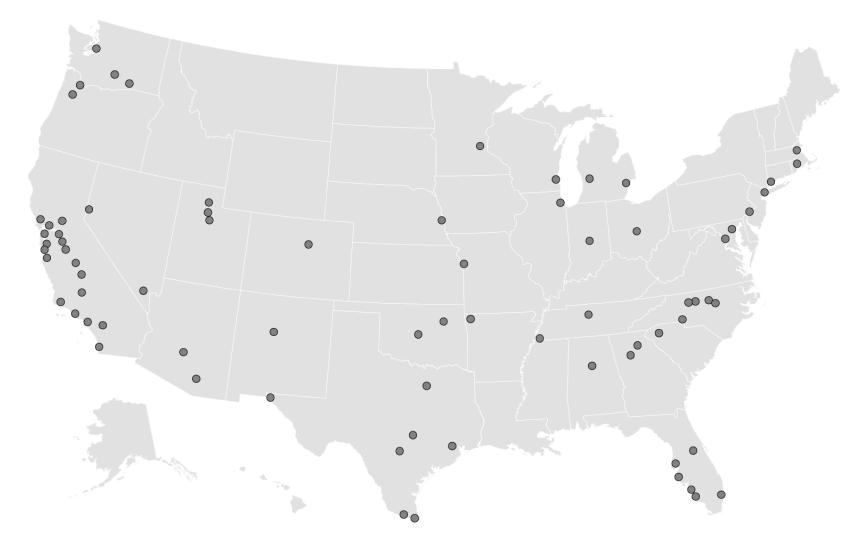


### DACA applicants by state



Data is for applications received through March 31, 2014. Source: Department of Homeland Security, U.S. Citizenship and Immigration Services, *Biometrics Capture System, CIS Consolidated Operational Repository (CISCOR)*, May 2014.

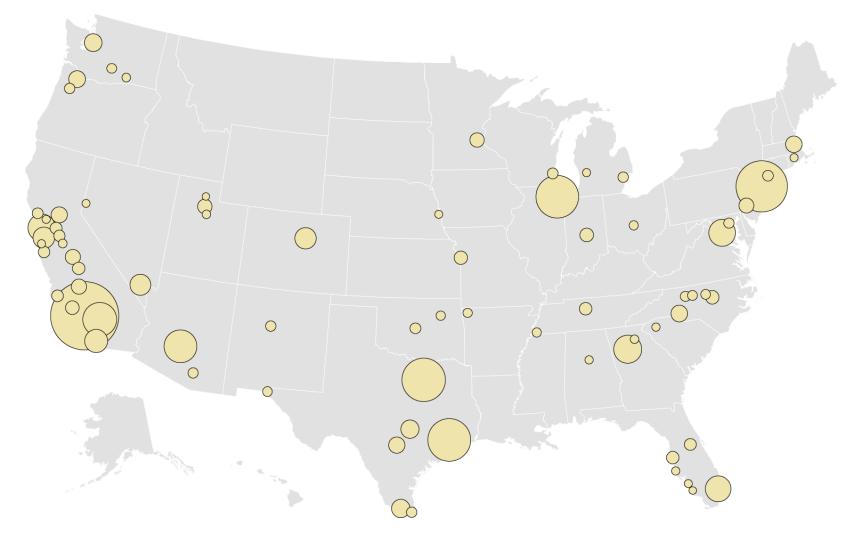
## USCIS recently released data on applicants in 75 metros



Note: Rates and totals are subject to rounding per USCIS.

Data is for applications through September 30, 2013. Source: Brookings analysis of USCIS data.

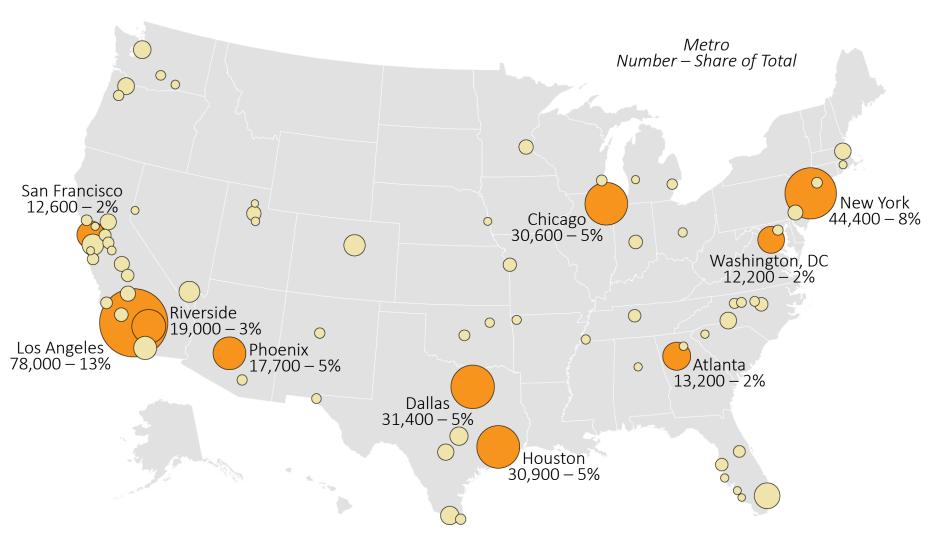
# Number of applicants range from 1,000 to 78,000



Note: Rates and totals are subject to rounding per USCIS.

Data is for applications through September 30, 2013. Source: Brookings analysis of USCIS data.

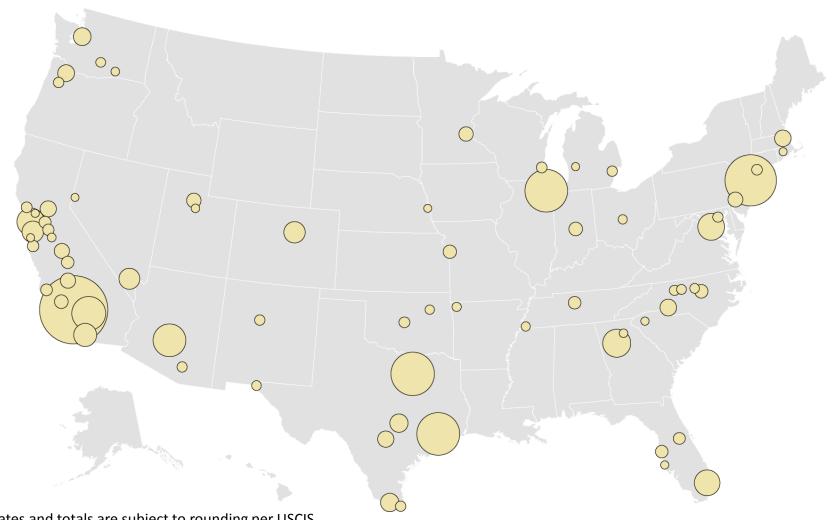
## Number of applicants range from 1,000 to 78,000



Note: Rates and totals are subject to rounding per USCIS.

Data is for applications through September 30, 2013. Source: Brookings analysis of USCIS data.

### Where are approvals highest and lowest?

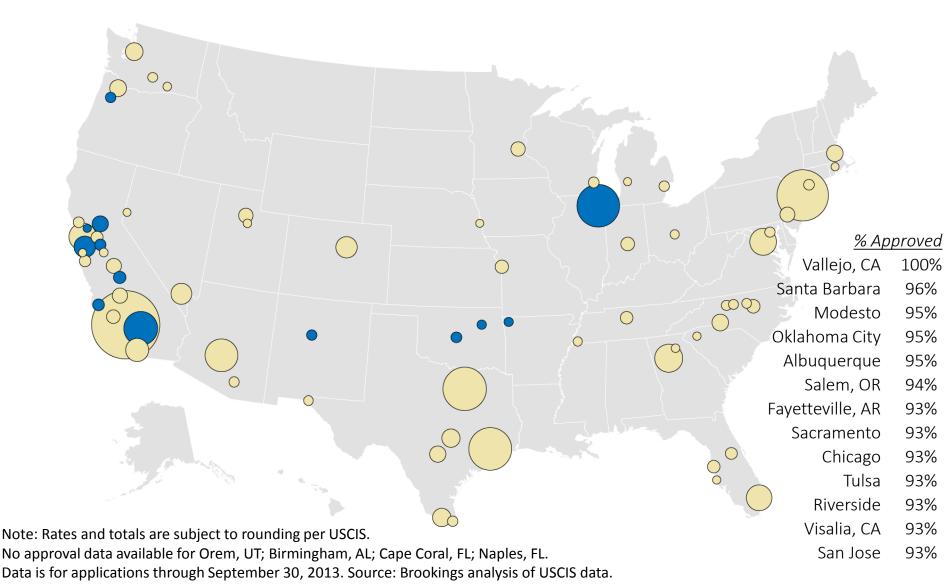


Note: Rates and totals are subject to rounding per USCIS.

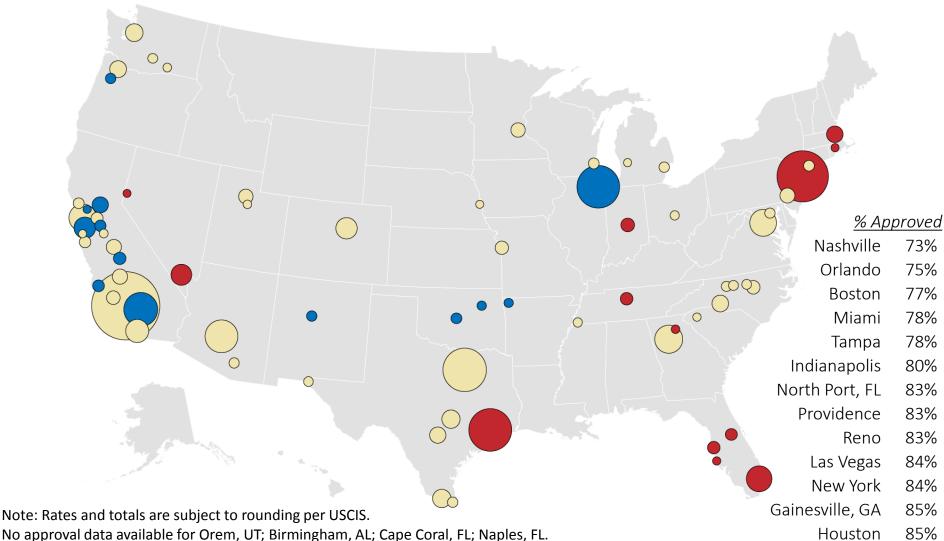
No approval data available for Orem, UT; Birmingham, AL; Cape Coral, FL; Naples, FL.

Data is for applications through September 30, 2013. Source: Brookings analysis of USCIS data.

# Smaller metros in the West as well as Chicago have the highest approval rates



# Metros in Florida and Nevada, Boston, and Indianapolis have the lowest DACA approvals



Charlotte

85%

Data is for applications through September 30, 2013. Source: Brookings analysis of USCIS data.

### Early findings from interviews in six metros

(Boston, Chicago, Los Angeles, Phoenix, New York, San Francisco)

#### **Temporal Aspects**

How does timing of application & adjudication help explain different rates across places?

- Initial cases were more likely to be among the DACA-ready
- More complex cases came in later and have taken longer to adjudicate
- Renewals are tied to adjudication, not application

### Early findings from interviews in six metros

(Boston, Chicago, Los Angeles, Phoenix, New York, San Francisco)

#### Place matters

Many factors contribute to DACA's level of success in individual metros.

- History of immigrant settlement and diversity of origins for the foreign born population
- Existing and new service infrastructure
- State policies on education and driver's licenses, legislative policy toward foreign born as a whole
- Age composition of applicants/undocumented youth

### Early findings from interviews in six metros

(Boston, Chicago, Los Angeles, Phoenix, New York, San Francisco)

#### **Barriers**

What is preventing DACA eligible youth from applying?

- Lacking: documentation or funds
- Emotions: fear, shame, hope for better option
- Perceptions: archetypical "DREAMer" complicates both selfidentification and outreach

#### For more information:

Audrey Singer
Senior Fellow
Metropolitan Policy Program
Brookings Institution
asinger@brookings.edu

