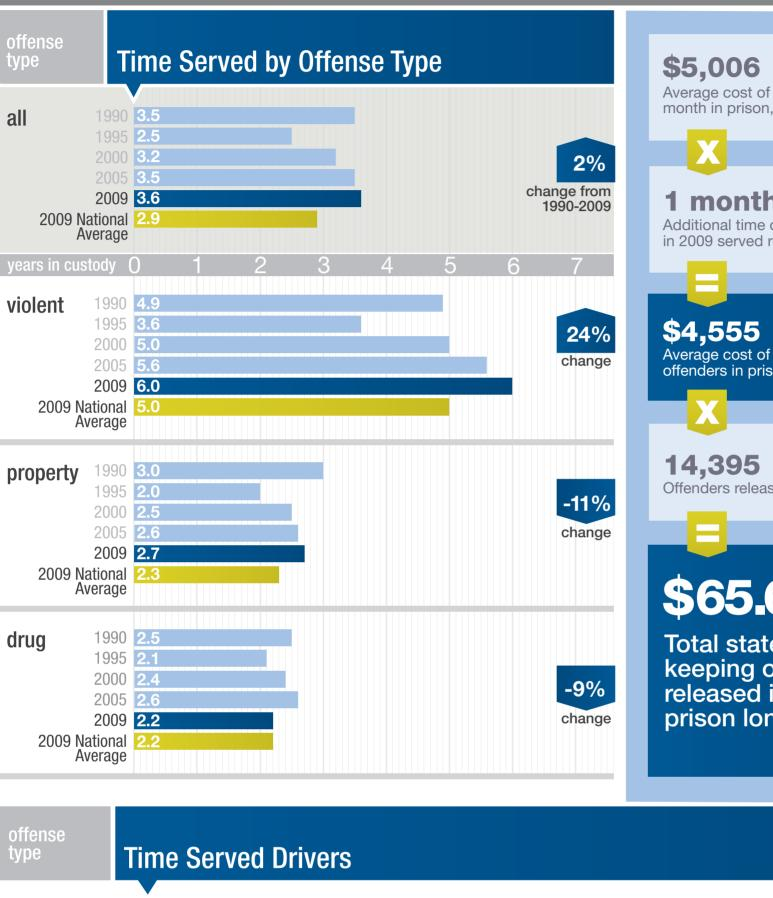
Time Served

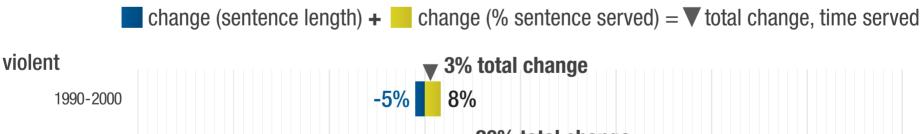
New York



The average offender released in 2009 served **3.6 years** in custody, **2% more** than the average offender released in 1990.



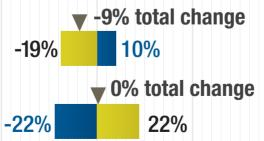




2000-2009 **200% total change**4%







PEW CENTER ON THE STATES

2000-2009

Download the full report, *Time*Served: The High Cost, Low Return
of Longer Prison Terms from
pewstates.org/publicsafety

NOTES: Offenders released in a particular year here refers only to first releases in the year. First releases are offenders released from their original sentence, as opposed to offenders released onto parole, revoked to prison, and then re-released. Time served in custody includes both prison time and jail time counted towards a prison sentence. Time served drivers may not add to total change in time served due to rounding. See full report for additional notes.

SOURCES: All time served numbers from a Pew analysis of the National Corrections Reporting Program data. Prison cost data from the Vera Institute Price of Prisons (2012).