

Public Safety, Public Spending Past Trends and New Directions

American Chamber of Commerce Executives February 17, 2010 Adam Gelb Public Safety Performance Project Pew Center on the States





1. Population and costs are at all-time highs


2. Policy choices are responsible

3. Public safety payoff is low

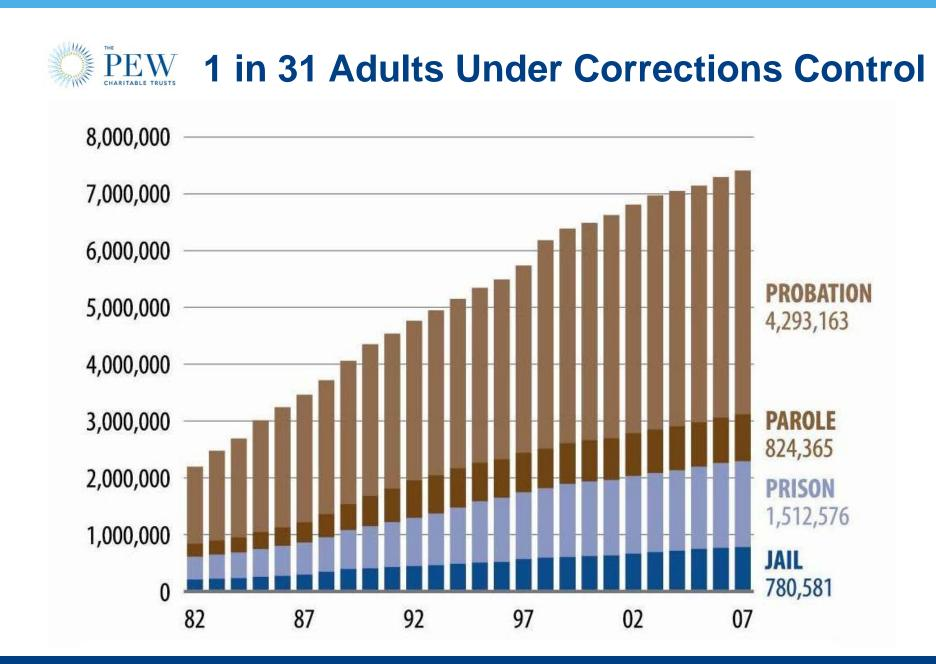
4. Policy debate is being reframed

Incarceration Rate Jumps





SOURCE: U.S. Department of Justice, Bureau of Justice Statistics; Pew Center on the States, "One in 100" report, February 2008. NOTE: Incarceration rate includes sentenced inmates in state and federal institutions, per 100,000 residents.

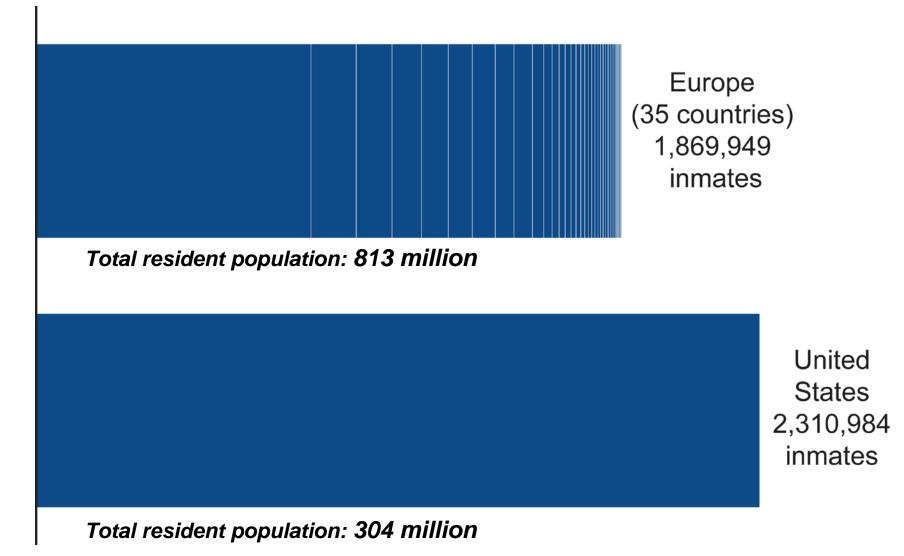


SOURCE: Bureau of Justice Statistics surveys, U.S. Department of Justice.

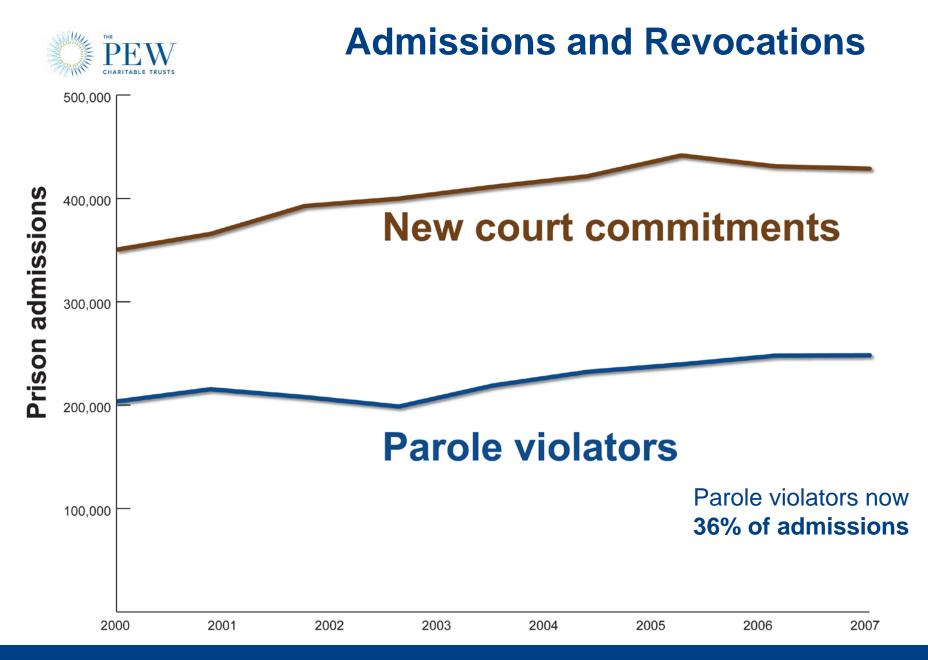
NOTE: Due to offenders with dual status, the sum of these four correctional categories slightly overstates the total population.



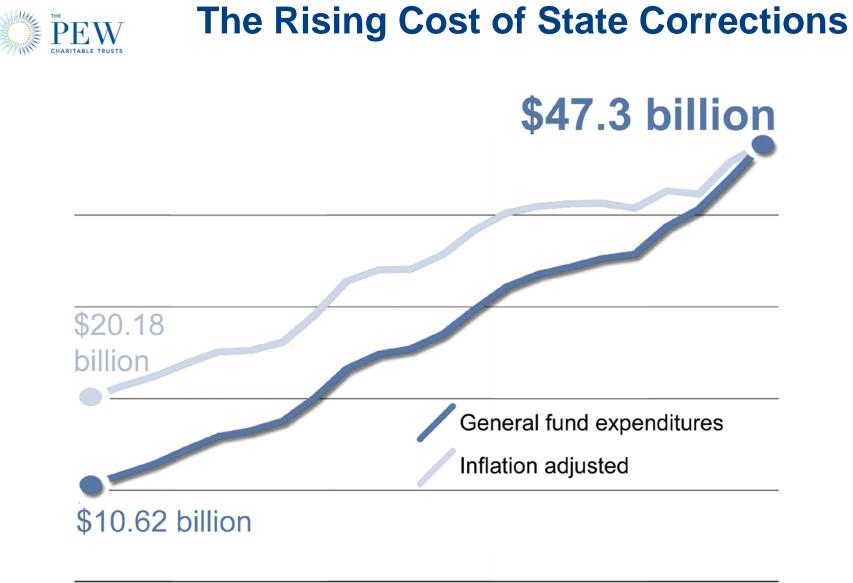
U.S. is World Incarceration Leader



SOURCE: International Centre for Prison Studies at King's College, London, "World Prison Brief." Data downloaded in November 2009.



SOURCE: Analysis of "Prisoners in 2008," published December 2009 by the U.S. Department of Justice, Bureau of Justice Statistics. NOTE: Admissions refers to sentenced prisoners admitted into state prisons; all dates are calendar year end.



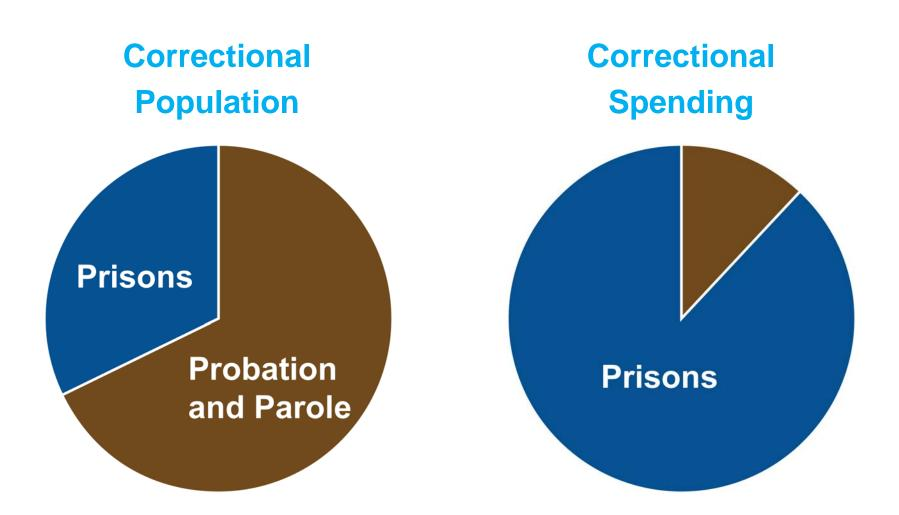
1987

2008

SOURCE: National Association of State Budget Officers, "State Expenditure Report" series; inflation adjusted figures are based on a reanalysis of data in this series. NOTE: These figures represent state general funds. They do not include federal or local government corrections expenditures and typically do not include state funding from other sources.



Prisons Dominate Spending

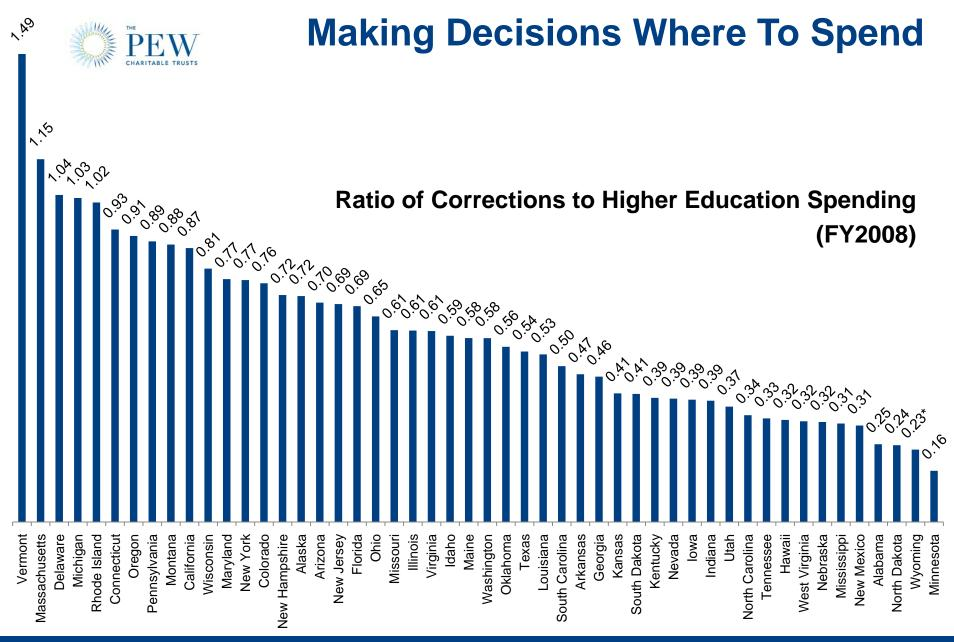


SOURCE: Correctional population calculation based on data from Bureau of Justice Statistics 2007 Correctional Surveys, U.S. Department of Justice; correctional spending figures were collected from AR, AL, AK, CO, DE, GA, ID, IA, KY, LA, ME, MD, MI, MN, MS, MO, MT, NC, ND, NE, NH, NM, NY, OK, OR, PA, RI, SC, SD, TN, TX, VT, VA and WY.



Of Books and Bars

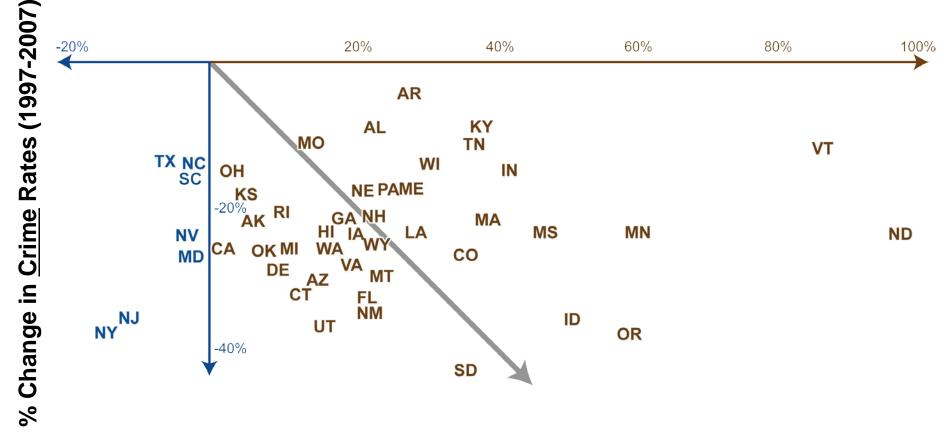
Change in state spending, 1987-2008



SOURCE: National Association of State Budget Officers, "State Expenditure Report" series, December 2009. Ratios are based on a reanalysis of FY2008 data in this series. NOTE: Wyoming's figure is calculated based on FY2007 data.

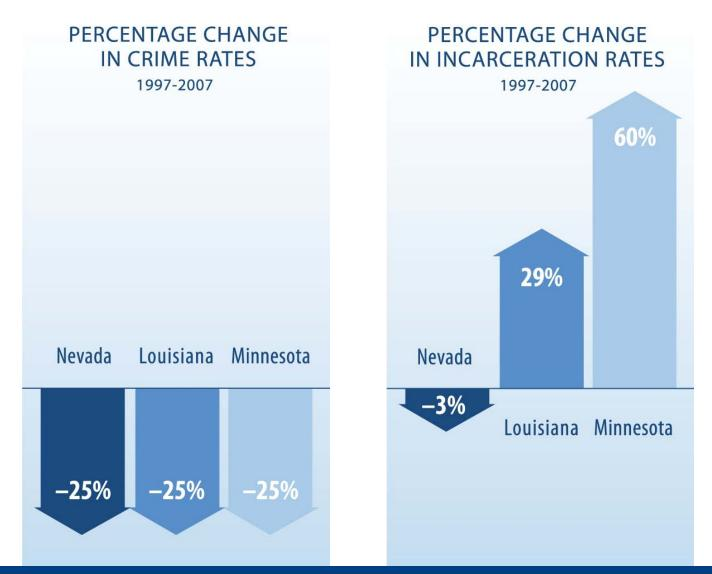


% Change in Incarceration Rates (1997-2007)





More Prison Spending ≠ Greater Public Safety



SOURCE: Analysis of FBI Uniform Crime Reports 2007 and "Prisoners in 2007," Bureau of Justice Statistics.



Right-Sizing Prisons: Business Leaders Make the Case for Corrections Reform

KENTUCKY



Dave Adkisson President & CEO, Kentucky Chamber of Commerce Chairman of the Board, American Chamber of Commerce Executives

FLORIDA



Barney T. Bishop III President and Chief Executive Officer, Associated Industries of Florida

ILLINOIS



Frank H. Beal Executive Director, Chicago Metropolis 2020 Board member, Business and Professional People for the Public Interest





James R. Holcomb Vice President for Business Advocacy and Associate General Counsel, Michigan Chamber of Commerce

OREGON



Erin Hubert Vice President and General Manager, Entercom Radio Board Chair, Citizens Crime Commission



Reframing the Debate

Old Question

"How Do We Demonstrate that We're Tough on Crime?"

New Question

"How Do We Get Taxpayers a Better Return on Their Investment in Public Safety?"



Public Safety, Public Spending Past Trends and New Directions

American Chamber of Commerce Executives February 17, 2010 Adam Gelb Public Safety Performance Project Pew Center on the States